SeeBeyond™eBusiness Integration Suite

SWIFT ETD Library User's Guide

Release 4.5.3

Monk Version



The information contained in this document is subject to change and is updated periodically to reflect changes to the applicable software. Although every effort has been made to ensure the accuracy of this document, SeeBeyond Technology Corporation (SeeBeyond) assumes no responsibility for any errors that may appear herein. The software described in this document is furnished under a License Agreement and may be used or copied only in accordance with the terms of such License Agreement. Printing, copying, or reproducing this document in any fashion is prohibited except in accordance with the License Agreement. The contents of this document are designated as being confidential and proprietary; are considered to be trade secrets of SeeBeyond; and may be used only in accordance with the License Agreement, as protected and enforceable by law. SeeBeyond assumes no responsibility for the use or reliability of its software on platforms that are not supported by SeeBeyond.

e*Gate, e*Insight, e*Way, e*Xchange, e*Xpressway, iBridge, Intelligent Bridge, IQ, SeeBeyond, and the SeeBeyond logo are trademarks and service marks of SeeBeyond Technology Corporation. All other brands or product names are trademarks of their respective companies.

© 1999-2002 by SeeBeyond Technology Corporation. All Rights Reserved. This work is protected as an unpublished work under the copyright laws.

This work is confidential and proprietary information of SeeBeyond and must be maintained in strict confidence.

Version 20021015020739.

Contents

Preface	5
Intended Reader	5
Online Viewing	5
Chapter 1	
Introduction	6
Overview	6
SWIFT Message Structure	6
Library Versions	7
Template Versions	7
Monk and Java Full and Slim	7 7
Monk Representation	8
Logical Replies	10
e*Gate Acknowledgment to SWIFT	10
SWIFT Acknowledgment to e*Gate Successful messages	10 10
Unsuccessful messages	11
Availability	12
Chapter 2	
Installation	13
System Requirements	13
Procedure	14
Windows Systems	14
UNIX Systems	16
Files and Directories	17

Chapter 3	
The SWIFT ETD Library	18
SWIFT Message Types	18
MT 1xx Messages	19
MT 2xx Messages	20
MT 3xx Messages	21
MT 4xx Messages	22
MT 5xx Messages	23
MT 6xx Messages	26
MT 7xx Messages	27
MT 8xx Messages	28
MT 9xx Messages	29
MT n9x Messages	30
Index	31

Preface

This User's Guide describes the SWIFT ETD Library, including procedures for installing the Library on your Windows NT/2000 or UNIX-based system.

P.1 Intended Reader

The reader of this guide is presumed to be a developer or system administrator with responsibility for maintaining the SeeBeyondTM e*GateTM Integrator system, and have a working knowledge of:

- Operation and administration of the appropriate operating systems (see Availability on page 12)
- Windows-style GUI operations
- Either the e*Way Intelligent Adapter for SWIFT ADK or the SWIFT 2000 Gold Certified e*Way (whichever is applicable)

P.2 Online Viewing

This User's Guide is provided in Adobe Acrobat's Portable Document Format (PDF). As such, it can be printed out on any printer or viewed online. When viewing online, you can take advantage of the extensive hyperlinking imbedded in the document to navigate quickly throughout the Guide.

Hyperlinking is available in:

- The Table of Contents
- The Index
- Within the chapter text, indicated by blue print

Existence of a hyperlink *hotspot* is indicated when the hand cursor points to the text. Note that the hotspots in the Index are the *page numbers*, not the topics themselves. Returning to the spot you hyperlinked from is accomplished by right-clicking the mouse and selecting **Go Back** on the resulting menu.

Introduction

1.1 Overview

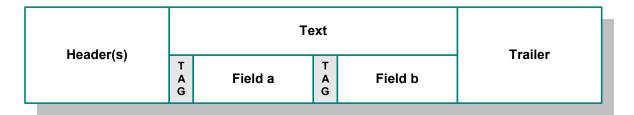
The SWIFT ETD Library contains pre-defined template Event Type Definitions (ETDs) for use with an e*Way Intelligent Adapter for SWIFT. These ETDs correspond to the SWIFT user-to-user message types used for the SWIFT network, as defined in the SWIFT Standards documentation.

1.2 SWIFT Message Structure

A message used by the SWIFT network has a maximum of five components:

- Basic header block
- Application header block
- User header block (optional)
- Text block
- Trailer block

Figure 1 SWIFT Message Structure



Each field component in the text block is preceded by a field tag; there are no field tags in the header and trailer blocks. The one exception to this format is MT 121, EDIFACT FINPAY, which has a single text field with no field tag identifier.

Information about a field that is common to all message types in which that field is used is found in the *Standards - General Field Definitions* volume of the *SWIFT User Handbook*. Information about a field that is specific to its use with a particular message

type is found in the field specifications section of the *Standards* volume of the *SWIFT User Handbook* for that message type.

1.3 Library Versions

SWIFT periodically revises their Message Types, adding to or subtracting from the total set of Message Types, and modifying the definitions of individual Message Types. New sets are identified with the year they are issued, such as 2000, 2001, and 2002.

SeeBeyond releases new ETD libraries corresponding to these revised sets of SWIFT Message Types. The current release includes Monk templates supporting the 2000 and 2001 Message Type sets. The libraries for the years 2000, 2001, and 2002 are named swift00, swift01, and swift02, respectively.

1.4 Template Versions

1.4.1 Monk and Java

Beginning with e*Gate 4.5, Collaborations can be created in either Monk or Java. On Windows platforms, installing the SWIFT ETD Library for 2001 or 2002 installs both Monk and Java versions of the Library. The two versions are installed into different directory paths, and are accessed by the Monk or Java ETD Editors, respectively. Installing the SWIFT ETD Library for 2000 installs only the Monk version.

1.4.2 Full and Slim

Two versions of the templates are available for each library representation (Monk or Java): full and slim. The functional difference between the two is that the syntax checking performed by the slim versions is limited to field level, whereas the full versions check to the sub-field level. Using the slim versions assumes that the messages have been validated previously. If this is not the case, you should use the full versions to fully validate the messages.

Monk Representation

Figure 2 and Figure 3 illustrate the structural difference between slim and full templates for SWIFT Message Type MT 111, as they respectively appear in the Monk ETD Editor. Note that the branches in the slim versions typically end with Tag/Data node pairs, whereas the full versions have branches ending in nodes representing the actual data fields. Although the files in this example are similar in size, the full version of a template *can* be several times the size of the slim version.

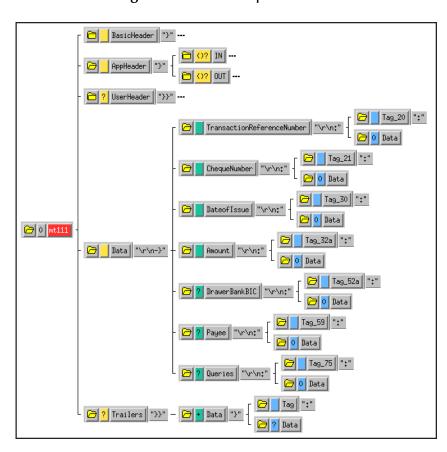
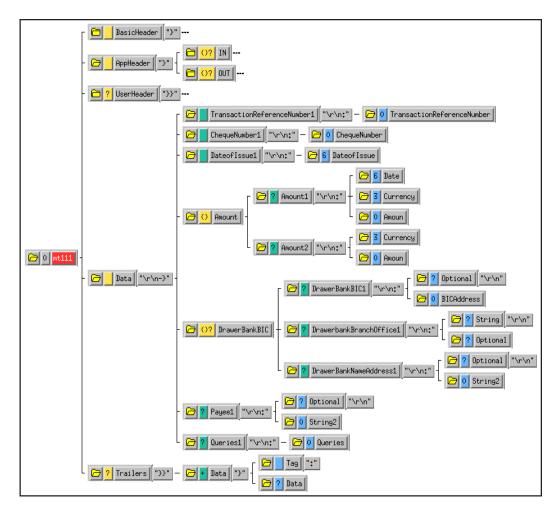


Figure 2 SLIM Example - Monk

Figure 3 FULL Example - Monk



1.5 Logical Replies

Note: This section applies only to systems using the SWIFT Gold 2000 Certified e*Way.

Every Event sent between SWIFTAlliance via CAS and the SWIFT Gold 2000 Certified e*Way is acknowledged by a logical reply. This confirms that the Event has been accepted. In addition, the SWIFT Transport Network sends a Delivery Report when the Event is delivered to the remote financial system. Other reports also can be produced.

The template files provided in the SWIFT ETD Library are the logical reply (SWIFT_LRP.*) and network acknowledgement (fin_ack.*) from the SWIFT network. These are returned by the SWIFT Gold 2000 Certified e*Way.

1.5.1 e*Gate Acknowledgment to SWIFT

If, and only if, e*Gate sends an acknowledgment to the e*Way (meaning it has stored the message successfully to some persistent store), the e*Way sends a logical reply to CAS, signalling a successful transmission. At this stage, the Event is deleted from the IO.

If e*Gate cannot identify, translate or route an Event, it sends a negative acknowledgment to the e*Way, which stores the Event to a unique file in a configurable directory. The e*Way then sends a logical reply to CAS signifying that e*Gate has received the Event and has moved onto the next. This Event is then logged.

Application-level acknowledgments from the systems receiving SWIFT messages (or translated SWIFT messages) is returned via the outbound Event flow.

1.5.2 SWIFT Acknowledgment to e*Gate

After e*Gate has translated the Event into CAS message format it sends it to the outbound queue for the e*Way.

Note: Only successfully translated Events are sent to the outbound e*Way.

Successful messages

After the e*Way receives the Event, it stores it in an IQ. The Event is sent to CAS, which in turn, delivers it to the SWIFTAlliance.

SWIFTAlliance writes the Event to its outbound queue to the SWIFT Transport Network. It then sends the e*Way a logical reply signifying that the Event is stored in permanent memory. Only when the e*Way receives this successful logical reply does it signal the e*Gate system of a successful transmission by sending a *logical reply message*. In the server, this *logical reply message* can be either:

- Passed back to the originating system either in its default format or in a userdefined format
- Sent to a file or database

Sent to the Alert Notifier

Note: The acknowledgment from the SWIFT Transport Network (that the message has been delivered to the recipient) is not returned from this flow. It is delivered as an inbound report to the e*Gate system from the SWIFT Transport Network. This

message is routed back to the originating system.

Unsuccessful messages

If CAS or SWIFTAlliance is down, the message remains in the e*Gate system until both are operational again.

If SWIFTAlliance finds any semantic or syntactical errors (block 4 errors) in an Event, the Event is placed in the Correction queue for manual intervention. Once the Event has been corrected, it is sent in the normal way. A successful logical reply (LRP_SUCCESS) is sent to CAS (and hence to the e*Way) when the Event is placed in the Correction queue, even though the Event is not transmitted straight away. When the Event is sent to the SWIFT network, a report is sent to CAS and the e*Way.

Events with errors in blocks 1 or 2 cannot be handled by SWIFTAlliance and a negative logical reply (LRP_FAILURE) is sent back to CAS and the e*Way. The e*Way sends an error message and the original Event back to the e*Gate system. The e*Gate Monitor also registers and records this error and the e*Way also archives the Event to a unique file in a user-configurable directory.

Any errors in transmission are handled automatically and the Event re-sent until all Events are successfully delivered or result in an error condition.

The Event can be either:

- Passed back to the originating system, either in its default format or in a userdefined format
- Sent to a file or database
- Sent to the Alert Notifier—if desired, a user can be notified in real-time via e-mail or Web page of this event

1.6 Availability

The SWIFT ETD Library is available on the following operating systems:

- Windows 2000 SP 1 and Windows 2000 SP 2
- Windows NT 4.0 SP 6a
- Solaris 2.6, Solaris 7, and Solaris 8
- HP-UX 11.0 and HP-UX 11i
- AIX 4.3.3 and AIX 5.1
- Red Hat Linux 6.2
- Tru64 UNIX V4.0F, Tru64 UNIX V5.0A and Tru64 UNIX V5.1A
- OS/390 V2, R10

Japanese

- Windows 2000 SP 1 and Windows 2000 SP 2
- Windows NT 4.0 SP 6a
- Solaris 2.6, Solaris 7, and Solaris 8
- HP-UX 11.0

Installation

This chapter covers requirements and procedures for installing the SWIFT ETD Library on Windows NT/2000 and UNIX systems.

2.1 System Requirements

To use the SWIFT ETD Library, you must have the following:

- 1 A SeeBeyond e*Way Intelligent Adapter capable of connecting to SWIFTAlliance, such as:
 - e*Way Intelligent Adapter for SWIFT ADK
 - Batch e*Way Intelligent Adapter
 - SWIFT Gold 2000 Certified e*Way Intelligent Adapter
- 2 Sufficient free disk space to support library files:
 - Approximately 4 MB for swift00 files
 - Approximately 120 MB for swift01 files
 - Approximately 110 MB for swift02 files

Note: Installing the SWIFT 2001 or 2002 library installs both the Monk and Java versions. The Java version is substantially larger than the Monk version.

2.2 Procedure

2.2.1 Windows Systems

Note: Be sure to install all of the template files in the directories suggested by the installation utility.

To Install the SWIFT ETD Library on Windows

- 1 Log onto the workstation on which the SWIFT e*Way resides.
- 2 Exit all Windows programs and disable any anti-virus applications before running the setup program.
- 3 Insert the installation CD-ROM into the CD-ROM drive.
- 4 Launch the setup program.
 - A If the CD-ROM drive's Autorun feature is enabled, the setup program should launch automatically. Follow the on-screen instructions until the **Choose**Product dialog box appears (see Figure 4). Check Add-ons, then click Next.

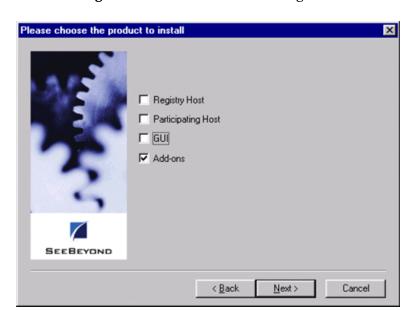


Figure 4 Choose Product Dialog Box

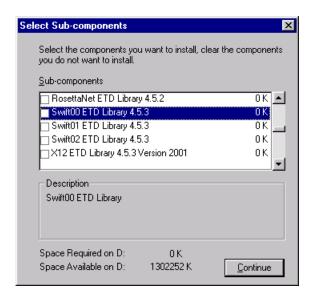
- **B** If the setup program does not launch automatically, use the Windows Explorer or the Control Panel's **Add/Remove Applications** feature to launch the following file on the CD-ROM drive (this bypasses the **Choose Product** dialog):
 - setup\addons\setup.exe
- 5 Follow the on-screen instructions until the **Select Components** dialog box appears (see Figure 5). Highlight—*but do not check*—**ETD Libraries** and then click **Change**.

Select Components Select the components you want to install, clear the components you do not want to install. Components 0 K ∃eWays Agents 0 K ⊟ IQs 0 K 0 K TETD Builders ETD Libraries 0 K Description-ETD Libraries category Change. 0 K Space Required: SEEBEYOND Space Available: 1494860 K k <u>B</u>ack Next> Cancel

Figure 5 Select Components Dialog Box

6 When the **Select Sub-components** dialog box appears, check the desired library.





Note: Installing the SWIFT 2001 or 2002 library installs both the Monk and Java versions. The combined size will be shown in the **Space Required** field.

- 7 Click **Continue**, and the **Select Components** dialog box reappears, showing your selection.
- 8 Click Next and continue with the installation.

2.2.2 UNIX Systems

Note: Be sure to install all of the template files in the directories suggested by the installation utility.

To Install the SWIFT ETD Library on UNIX

- 1 Log in as user on the workstation containing the CD-ROM drive and, if necessary, mount the CD-ROM drive.
- 2 Insert the CD-ROM into the drive.
- 3 At the shell prompt, type:

cd /cdrom

4 Start the installation script by typing:

setup.sh

A menu of options appears.

- 5 Select the **e*Gate Addon Applications** option.
- 6 Follow the rest of the on-screen instructions to install the SWIFT template files.

2.3 Files and Directories

Installing the SWIFT ETD templates places files within the e*Gate directory tree, and commits them to the default schema on the Registry Host. The Monk library files are placed in the following path:

```
eGate\Server\registry\repository\default\monk_scripts\templates \swift<yy>\<type>\
```

where yy is 00, 01, or 02, and type is either full or slim. Both full and slim versions are installed automatically for the selected library year. The file names are identical for the full and slim versions, so they must be located in separate directories.

The Message Type template files comprise a set of three files for each SWIFT Message Type. Each set has the form:

```
mt<nnn>.ssc
```

where **nnn** represents the three-digit SWIFT Message Type number. The full set of SWIFT Message Types for which ETDs are installed is listed in **Chapter 3**.

In addition, sets of fin_ack and SWIFT_LRP files also are installed in these same directories for use as Logical Reply templates (see Logical Replies on page 10):

Monk Library Files	
\Swift <yy>\full\</yy>	fin_ack.ssc mt <nnn>.ssc SWIFT_LRP.ssc</nnn>
\Swift <yy>\slim\</yy>	fin_ack.ssc mt <nnn>.ssc SWIFT_LRP.ssc</nnn>

Table 1 Installed Files

where yy = library year (00, 01, or 02) and nnn = SWIFT Message Type number.

The SWIFT ETD Library

This chapter describes, and provides a cross-reference for, the SWIFT ETD Library.

3.1 SWIFT Message Types

SWIFT groups message types into ten categories, as shown below. The tenth category comprises a group of messages that is common to the other nine categories.

Category 1: Customer Payments and Cheques

• see MT 1xx Messages on page 19

Category 2: Financial Institution Transfers

see MT 2xx Messages on page 20

Category 3: Treasury Markets - Foreign Exchange & Derivatives

see MT 3xx Messages on page 21

Category 4: Collections and Cash Letters

see MT 4xx Messages on page 22

Category 5: Securities Markets

see MT 5xx Messages on page 23

Category 6: Treasury Markets - Precious Metals & Syndications

see MT 6xx Messages on page 26

Category 7: Documentary Credits & Guarantees

see MT 7xx Messages on page 27

Category 8: Travellers Cheques

see MT 8xx Messages on page 28

Category 9: Cash Management & Customer Status

see MT 9xx Messages on page 29

Category n: Common Group Messages

see MT n9x Messages on page 30

3.1.1 MT 1xx Messages

Customer Payments & Cheques

SWIFT Message Type	Description	
MT 100	Customer Transfer	
MT 101	Request for Transfer	
MT 102	Multiple Customer Credit Transfer	
MT 103	Single Customer Credit Transfer	
MT 104	Customer Direct Debit	
MT 105	EDIFACT Envelope	
MT 106	EDIFACT Envelope	
MT 107	General Direct Debit Message	
MT 110	Advice of Cheque(s)	
MT 111	Request for Stop Payment of a Cheque	
MT 112	Status of a Request for Stop Payment of a Cheque	
MT 121	EDIFACT FINPAY (2000	/2001 Only)
MT 190	Advice of Charges, Interest and Other Adjustments	
MT 191	Request for Payment of Charges, Interest and Other Expenses	
MT 192	Request for Cancellation	
MT 195	Queries	
MT 196	Answers	
MT 198	Proprietary Message	
MT 199	Free Format Message	

3.1.2 MT 2xx Messages

Financial Institution Transfers

SWIFT Message Type	Description	
MT 200	Financial Institution Transfer for its Own Account	
MT 201	Multiple Financial Institution Transfer for its Own Account	
MT 202	General Financial Institution Transfer	
MT 203	Multiple General Financial Institution Transfer	
MT 204	Financial Markets Direct Debit Message	
MT 205	Financial Institution Transfer Execution	
MT 206	Cheque Truncation Message	(2000/2001 Only)
MT 207	Request for Financial Institution Transfer	
MT 210	Notice to Receive	
MT 256	Advice of Non-Payment of Cheques	
MT 290	Advice of Charges, Interest and Other Adjustments	
MT 291	Request for Payment of Charges, Interest and Other Expenses	
MT 292	Request for Cancellation	
MT 293	Information Service Message	
MT 295	Queries	
MT 296	Answers	
MT 298	Proprietary Message	
MT 299	Free Format Message	

3.1.3 MT 3xx Messages

Treasury Markets, Foreign Exchange, Money Markets & Derivatives

SWIFT Message Type	Description	
MT 300	Foreign Exchange Confirmation	
MT 303	Forex/Currency Option Allocation Instruction	
MT 304	Advice/Instruction of a Third Party Deal	
MT 305	Foreign Currency Option Confirmation	
MT 306	Foreign Currency Option	
MT 307	Advice/Instruction of a Third Party FX Deal	(2002 Only)
MT 308	Instruction for Gross/Net Settlement of Third Party FX Deals	(2002 Only)
MT 320	Fixed Loan/Deposit Confirmation	
MT 321	Instruction to Settle a Third Party Loan/Deposit	(2002 Only)
MT 330	Call/Notice Loan/Deposit Confirmation	
MT 340	Forward Rate Agreement Confirmation	
MT 341	Forward Rate Agreement Settlement Confirmation	
MT 350	Advice of Loan/Deposit Interest Payment	
MT 360	Single Currency Interest Rate Derivative Confirmation	
MT 361	Cross Currency Interest Rate Swap Confirmation	
MT 362	Interest Rate Reset/Advice of Payment	
MT 364	Single Currency Interest Rate Derivative Termination/ Recouponing Confirmation	
MT 365	Single Currency Interest Rate Swap Termination/Recouponing Confirmation	
MT 380	Foreign Exchange Order	(2002 Only)
MT 381	Foreign Exchange Order Confirmation	(2002 Only)
MT 390	Advice of Charges, Interest and Other Adjustments	
MT 391	Request for Payment of Charges, Interest and Other Expenses	
MT 392	Request for Cancellation	
MT 395	Queries	
MT 396	Answers	
MT 398	Proprietary Message	
MT 399	Free Format Message	

3.1.4 MT 4xx Messages

Collections & Cash Letters

SWIFT Message Type	Description
MT 400	Collections: Advice of Payment
MT 405	Collections: Clean Collection
MT 410	Collections: Acknowledgment
MT 412	Collections: Advice of Acceptance
MT 416	Collections: Advice of Non-Payment/Non-Acceptance
MT 420	Collections: Tracer
MT 422	Collections: Advice of Fate and Request for Instructions
MT 430	Collections: Amendment of Instructions
MT 450	Cash Letters: Cash Letter Credit Advice
MT 455	Cash Letters: Cash Letter Credit Adjustment Advice
MT 456	Cash Letters: Advice of Dishonor
MT 490	Advice of Charges, Interest and Other Adjustments
MT 491	Request for Payment of Charges, Interest and Other Expenses
MT 492	Request for Cancellation
MT 495	Queries
MT 496	Answers
MT 498	Proprietary Message
MT 499	Free Format Message

3.1.5 MT 5xx Messages

Securities Markets

SWIFT Message Type	Description	
MT 500	Instruction to Register	(2002 Only)
MT 501	Confirmation of Registration or Modification	(2002 Only)
MT 502	Order to Buy or Sell	
MT 503	Collateral Claim	
MT 504	Collateral Proposal	
MT 505	Collateral Substitution	
MT 506	Collateral and Exposure Statement	
MT 507	Collateral Status and Processing Advice	
MT 508	Intra-Position Advice	
MT 509	Trade Status Message	
MT 510	Registration Status and Processing Advice	(2002 Only)
MT 512	Securities Trade Confirmation	(2000/2001 Only)
MT 513	Client Advice of Execution	
MT 514	Trade Allocation Instruction	
MT 515	Client Confirmation of Purchase or Sale	
MT 516	Securities Loan Confirmation	
MT 517	Trade Confirmation Affirmation	
MT 518	Market-Side Securities Trade Confirmation	
MT 519	Modification of Client Details	(2002 Only)
MT 520	Receive Free	(2000/2001 Only)
MT 521	Receive Against Payment	(2000/2001 Only)
MT 522	Deliver Free	(2000/2001 Only)
MT 523	Deliver Against Payment	(2000/2001 Only)
MT 524	Intra-Position Instruction	
MT 526	General Securities Lending/Borrowing Message	
MT 527	Triparty Collateral Instruction	
MT 528	ETC Client-Side Settlement Instruction	
MT 529	ETC Market-Side Settlement Instruction	
MT 530	Confirmation of Receipt Free	(2000/2001 Only)
MT 531	Confirmation of Receipt Against Payment	(2000/2001 Only)
MT 532	Confirmation of Delivery Free	(2000/2001 Only)
MT 533	Confirmation of Delivery Against Payment	(2000/2001 Only)
MT 534	Notice of Settlement Problem	(2000/2001 Only)

SWIFT Message Type	Description	
MT 535	Statement of Holdings	
MT 536	Statement of Transactions	
MT 537	Statement of Pending Transactions	
MT 538	Statement of Intra-Position Advice	
MT 539	Advice of Receipt/Delivery of Securities	(2000/2001 Only)
MT 540	Receive Free	
MT 541	Receive Against Payment Instruction	
MT 542	Deliver Free	
MT 543	Deliver Against Payment Instruction	
MT 544	Receive Free Confirmation	
MT 545	Receive Against Payment Confirmation	
MT 546	Deliver Free Confirmation	
MT 547	Deliver Against Payment Confirmation	
MT 548	Settlement Status and Processing Advice	
MT 549	Request for Statement/Status Advice	
MT 550	Notice of Rights	(2000/2001 Only)
MT 551	Notice of Event	(2000/2001 Only)
MT 552	Notice of Offer or Privilege	(2000/2001 Only)
MT 553	Instruction to a Custodian	(2000/2001 Only)
MT 554	Advice of Money Income	(2000/2001 Only)
MT 555	Advice of Income in the Form of Securities	(2000/2001 Only)
MT 556	Advice of Redemption	(2000/2001 Only)
MT 557	Advice of Securities Proceeds	(2000/2001 Only)
MT 558	Triparty Collateral Status and Processing Advice	
MT 559	Paying Agent's Claim	
MT 560	Notice of Bond or Shareholders' Meeting	
MT 561	Proxy or Authorization and Instructions to Vote	(2000/2001 Only)
MT 562	Corporate Action Status Report	(2000/2001 Only)
MT 563	Corporate Action Confirmation	(2000/2001 Only)
MT 564	Corporate Action Notification	
MT 565	Corporate Action Instruction	
MT 566	Corporate Action Confirmation	
MT 567	Corporate Action Status and Processing Advice	
MT 568	Corporate Action Narrative	(2000/2001 Only)
MT 569	Triparty Collateral and Exposure Statement	
MT 570	Request for Statement	(2000/2001 Only)

SWIFT Message Type	Description	
MT 571	Statement of Holdings	(2000/2001 Only)
MT 572	Statement of Transactions	(2000/2001 Only)
MT 573	Statement of Pending Transactions	(2000/2001 Only)
MT 574_IRSLST	IRS 1441 NRA (IRSLST)	(2002 Only)
MT 574_W8BENO	IRS 1441 NRA (W8BENO)	(2002 Only)
MT 575	Statement of Combined Activity	
MT 576	Statement of Open Orders	
MT 577	Statement of Numbers	
MT 578	Statement of Allegement	
MT 579	Certificate Numbers	
MT 580	Instruction to an International Clearing System	(2000/2001 Only)
MT 581	Collateral Adjustment Message	
MT 582	Reimbursement Claim or Advice	
MT 583	Depot Management Advice	(2000/2001 Only)
MT 584	Statement of ETC Pending Trades	
MT 586	Statement of Settlement Allegements	
MT 587	Depositary Receipt Instruction	
MT 588	Depositary Receipt Confirmation	
MT 589	Depositary Receipt Status and Processing Advice	
MT 590	Advice of Charges, Interest and Other Adjustments	
MT 591	Request for Payment of Charges, Interest and Other Expenses	
MT 592	Request for Cancellation	
MT 595	Queries	
MT 596	Answers	
MT 598	Proprietary Message	
MT 599	Free Format Message	

3.1.6 MT 6xx Messages

Treasury Markets, Precious Metals

SWIFT Message Type	Description
MT 600	Precious Metal Trade Confirmation
MT 601	Precious Metal Option Confirmation
MT 604	Precious Metal Transfer/Delivery Order
MT 605	Precious Metal Notice to Receive
MT 606	Precious Metal Debit Advice
MT 607	Precious Metal Credit Advice
MT 608	Statement of a Metal Account
MT 609	Statement of Metal Contracts
MT 643	Notice of Drawdown/Renewal
MT 644	Advice of Rate and Amount Fixing
MT 645	Notice of Fee Due
MT 646	Payment of Principal and/or Interest
MT 649	General Syndicated Facility Message
MT 690	Advice of Charges, Interest and Other Adjustments
MT 691	Request for Payment of Charges, Interest and Other Expenses
MT 692	Request for Cancellation
MT 695	Queries
MT 696	Answers
MT 698	Proprietary Message
MT 699	Free Format Message

3.1.7 MT 7xx Messages

Treasury Markets, Syndication

SWIFT Message Type	Description
MT 700	Issue of a Documentary Credit
MT 701	Issue of a Documentary Credit
MT 705	Pre-Advice of a Documentary Credit
MT 707	Amendment to a Documentary Credit
MT 710	Advice of a Third Bank's Documentary Credit
MT 711	Advice of a Third Bank's Documentary Credit
MT 720	Transfer of a Documentary Credit
MT 721	Transfer of a Documentary Credit
MT 730	Acknowledgment
MT 732	Advice of Discharge
MT 734	Advice of Refusal
MT 740	Authorization to Reimburse
MT 742	Reimbursement Claim
MT 747	Amendment to an Authorization to Reimburse
MT 750	Advice of Discrepancy
MT 752	Authorization to Pay, Accept or Negotiate
MT 754	Advice of Payment/Acceptance/Negotiation
MT 756	Advice of Reimbursement or Payment
MT 760	Guarantee
MT 767	Guarantee Amendment
MT 768	Acknowledgment of a Guarantee Message
MT 769	Advice of Reduction or Release
MT 790	Advice of Charges, Interest and Other Adjustments
MT 791	Request for Payment of Charges, Interest and Other Expenses
MT 792	Request for Cancellation
MT 795	Queries
MT 796	Answers
MT 798	Proprietary Message
MT 799	Free Format Message

3.1.8 MT 8xx Messages

Travellers Cheques

SWIFT Message Type	Description
MT 800	T/C Sales and Settlement Advice [Single]
MT 801	T/C Multiple Sales Advice
MT 802	T/C Settlement Advice
MT 810	T/C Refund Request
MT 812	T/C Refund Authorization
MT 813	T/C Refund Confirmation
MT 820	Request for T/C Stock
MT 821	T/C Inventory Addition
MT 822	Trust Receipt Acknowledgment
MT 823	T/C Inventory Transfer
MT 824	T/C Inventory Destruction/Cancellation Notice
MT 890	Advice of Charges, Interest and Other Adjustments
MT 891	Request for Payment of Charges, Interest and Other Expenses
MT 892	Request for Cancellation
MT 895	Queries
MT 896	Answers
MT 898	Proprietary Message
MT 899	Free Format Message

3.1.9 MT 9xx Messages

Cash Management & Customer Status

SWIFT Message Type	Description
MT 900	Confirmation of Debit
MT 910	Confirmation of Credit
MT 920	Request Message
MT 935	Rate Change Advice
MT 940	Customer Statement Message
MT 941	Balance Report
MT 942	Interim Transaction Report
MT 950	Statement Message
MT 970	Netting Statement
MT 971	Netting Balance Report
MT 972	Netting Interim Statement
MT 973	Netting Request Message
MT 985	Status Inquiry
MT 986	Status Report
MT 990	Advice of Charges, Interest and Other Adjustments
MT 991	Request for Payment of Charges, Interest and Other Expenses
MT 992	Request for Cancellation
MT 995	Queries
MT 996	Answers
MT 998	Proprietary Message
MT 999	Free Format Message

3.1.10 MT n9x Messages

Common Group Messages

SWIFT Message Type	Description
MT n90	Advice of Charges, Interest and Other Adjustments
MT n91	Request for Payment of Charges, Interest and Other Expenses
MT n92	Request for Cancellation
MT n95	Queries
MT n96	Answers
MT n98	Proprietary Message
MT n99	Free Format Message

Where n = 1 through 9.

Buy/Sell Order 23

C

Index	Call/Notice Loan/Deposit Confirmation 21
	Cancellation
	Request 19, 21, 22, 25, 26, 27, 28, 29, 30
	CAS 10
A	Cash Letters
A	Advice of Dishonor 22
acknowledgement (logical reply) 10	Cash Letter Credit Adjustment Advice 22
Acknowledgment 27	Cash Letter Credit Advice 22
Acknowledgment of	CD-ROM 14, 16
Guarantee Message 27	Certificate Numbers 25
Trust Receipt 28	Cheque
Advice of	Advice of 19
Charges, Interest and Other Adjustments 19, 20,	Advice of Non-Payment 20
21, 22, 25, 26, 27, 28, 29, 30	Stop Payment Request 19
Cheque 19	Stop Payment Status 19
Discharge 27	Truncation Message 20
Discrepancy 27	Claim
Income in the Form of Securities 24	Collateral 23
Loan/Deposit Interest Payment 21	Paying Agent's 24
Money Income 24	Reimbursement 25, 27
Non-Payment of Cheques 20	Client Advice of Execution 23
Payment/Acceptance/Negotiation 27	Client Confirmation of Purchase or Sale 23
Rate and Amount Fixing 26	Collateral
Receipt/Delivery of Securities 24	Adjustment Message 25
Redemption 24	Claim 23
Reduction or Release 27	Proposal 23
Refusal 27	Status and Processing Advice 23
Reimbursement Claim 25	Substitution 23
Reimbursement or Payment 27	Collateral and Exposure Statement 23
Securities Proceeds 24	Collections
Third Bank's Documentary Credit 27	Acknowledgment 22
Advice/Instruction of a	Advice of Acceptance 22
Third Party Deal 21	Advice of Fate and Request for Instructions 22
Third Party FX Deal 21	Advice of Non-Payment/Non-Acceptance 22
Alert Notifier 11	Advice of Payment 22
Allegement Statement 25	Amendment of Instructions 22
Amendment to	Clean Collection 22
Authorization to Reimburse 27	Tracer 22
Documentary Credit 27	Combined Activity Statement 25
Answers 19, 20, 21, 22, 25, 26, 27, 28, 29, 30	Confirmation of
Authorization to	Call/Notice Loan/Deposit 21
	Corporate Action 24
Pay, Accept or Negotiate 27 Reimburse 27	Credit 29
Autorun 14	Debit 29
Autorum 14	Deliver Against Payment 24
	Deliver Free 24
В	Delivery Against Payment 23
	Delivery Free 23
Balance Report 29	Depositary Receipt 25
Bond/Shareholders' Meeting Notice 24	Fixed Loan/Deposit 21

Foreign Currency Option 21	Amendment 27
Foreign Exchange 21	Issue 27
Foreign Exchange Order 21	Pre-Advice 27
Forward Rate Agreement 21	Transfer 27
Forward Rate Agreement Settlement 21	Drawdown/Renewal Notice 26
Market-Side Securities Trade 23	
Precious Metal Option 26	E
Precious Metal Trade 26	L
Purchase or Sale 23	e*Way 6
Receipt Against Payment 23	EDIFACT
Receipt Free 23	Envelope 19
Receive Against Payment 24	FINPAY 19
Receive Free 24	ETC
Securities Loan 23	Client-Side Settlement Instruction 23
Securities Trade 23	Market-Side Settlement Instruction 23
Confirmation of Registration or Modification 23	Pending Trades Statement 25
Corporate Action	Event Type Definition (ETD) 6
Confirmation 24	full version 7
Instruction 24	slim version 7
Narrative 24	
Notification 24	F
Status and Processing Advice 24	
Status Report 24	Fee Due Notice 26
Credit	field tag 6
Confirmation 29	Financial Institution
Transfer 19	Transfer 20
Cross Currency Interest Rate Swap Confirmation 21	Transfer Execution 20
Customer	Transfer for its Own Account 20
Direct Debit 19	Transfer Request 20
Statement Message 29	Financial Markets Direct Debit Message 20
Transfer 19	Fixed Loan/Deposit Confirmation 21
	Foreign Currency
D	Option 21
	Option Confirmation 21
Debit Confirmation 29	Foreign Exchange
default schema 17	Confirmation 21
Deliver Against Payment 23	Order 21
Confirmation 24	Order Confirmation 21
Instruction 24	Forex/Currency Option Allocation Instruction 21
Deliver Free 23, 24	Forward Rate Agreement
Confirmation 24	Confirmation 21
Delivery Against Payment Confirmation 23	Settlement Confirmation 21
Delivery Free Confirmation 23	Free Format Message 19, 20, 21, 22, 25, 26, 27, 28, 29,
Delivery Report 10	30
Depositary Receipt	full version 7
Confirmation 25	
Instruction 25	G
Status and Processing Advice 25	
Depot Management Advice 25	General
directory tree 17	Direct Debit Message 19
Discharge, Advice of 27	Financial Institution Transfer 20
Discrepancy, Advice of 27	Securities Lending/Borrowing Message 23
Documentary Credit	Syndicated Facility Message 26
Advice of Third Bank's 27	

Index

Guarantee 27	General Direct Debit 19
Amendment 27	General Syndicated Facility 26
Message Acknowledgment 27	Netting Request 29
	Proprietary 19, 20, 21, 22, 25, 26, 27, 28, 29, 30
H	Statement 29
	Trade Status 23
header block 6	Types 17, 18
Holdings Statement 24, 25	Message Types 7
	message validation 7
I	Modification of Client Details 23
1	Multiple
Information Service Message 20	Customer Credit Transfer 19
installation procedures	Financial Institution Transfer for its Own
UNIX systems 16	Account 20
Windows systems 14	General Financial Institution Transfer 20
installation requirements 13	
InstallShield 14	N
Instruction for Gross/Net Settlement of Third Party	
FX Deals 21	Netting
Instruction to	Balance Report 29
Custodian 24	Interim Statement 29
International Clearing System 25	Request Message 29
Register 23	Statement 29
Settle a Third Party Loan/Deposit 21	Notice of
Intelligent Adapter 6	Bond or Shareholders' Meeting 24
Interest Rate Reset/Advice of Payment 21	Corporate Action 24
Interim Transaction Report 29	Drawdown/Renewal 26
Intra-Position	Event 24
Advice 23	Fee Due 26
Advice Statement 24	Offer or Privilege 24
Instruction 23	Rights 24
Inventory Addition 28	Settlement Problem 23
IRS 1441 NRA	T/C Inventory Destruction/Cancellation 28
(IRSLST) 25	Notice to Receive 20
(W8BENO) 25	Numbers Statement 25
Issue of a Documentary Credit 27	Trumbers outerient 25
issue of a Documentary Credit 27	
	O
L	Offer / Privilege Nation 24
1 : 1 1 / 1 1 1 1 1 1 1 1 1 1 1 1 1 1 1	Offer/Privilege Notice 24
logical reply (acknowledgement) 10	Open Orders Statement 25
LRP_FAILURE 11	Order to Buy or Sell 23
LRP_SUCCESS 11	
	P
M	
	Paying Agent's Claim 24
Market-Side Securities Trade Confirmation 23	Payment Advice 27
Message	Payment of Principal and/or Interest 26
Categories 18	Pending Transactions Statement 24, 25
Cheque Transaction 20	Pre-Advice of a Documentary Credit 27
Collateral Adjustment 25	Precious Metal
Customer Statement 29	Account Statement 26
Financial Markets Direct Debit 20	Contracts Statement 26
Free Format 19, 20, 21, 22, 25, 26, 27, 28, 29, 30	Credit Advice 26

Debit Advice 26	Trade Confirmation 23
Notice to Receive 26	Settlement
Option Confirmation 26	Allegements Statement 25
Trade Confirmation 26	ETC Client-Side Instruction 23
Transfer/Delivery Order 26	ETC Market-Side Instruction 23
Principal and/or Interest Payment 26	Problem Notice 23
Proposal	Status and Processing Advice 24
Collateral 23	Single Currency
Proprietary Message 19, 20, 21, 22, 25, 26, 27, 28, 29,	Interest Rate Derivative Confirmation 21
30	Interest Rate Derivative Termination/
Proxy or Authorization and Instructions to Vote 24	Recouponing Confirmation 21
·	Interest Rate Swap Termination/Recouponing
Q	Confirmation 21
Q	Single Customer Credit Transfer 19
Queries 19, 20, 21, 22, 25, 26, 27, 28, 29, 30	slim version 7
	Statement Message 29
R	Statement of
K	Allegement 25
Rate Change Advice 29	Combined Activity 25
Receipt Against Payment Confirmation 23	ETC Pending Trades 25
Receipt/Delivery of Securities Advice 24	Holdings 24, 25
Receive Against Payment 23	Intra-Position Advice 24
Confirmation 24	Numbers 25
Instruction 24	Open Orders 25
Receive Free 23, 24	Pending Transactions 24, 25
Confirmation 24	Precious Metal Account 26
Refusal, Advice of 27	Precious Metal Contracts 26
Registration Status and Processing Advice 23	Settlement Allegements 25
Registry Host 17	Transactions 24, 25
Reimbursement	Triparty Collateral and Exposure 24
Advice 27	Statement/Status Advice Request 24
Authorization 27	Status
Authorization Amendment 27	Inquiry 29
Claim 27	Report 29
Claim or Advice 25	Status of a Request for Stop Payment of a Cheque 19
Request for	SWIFT
Cancellation 19, 20, 21, 22, 25, 26, 27, 28, 29, 30	Gold 2000 Certified e*Way 10
Financial Institution Transfer 20	Message Categories 18
Payment of Charges, Interest and Other	Message Types 17, 18
Expenses 19, 20, 21, 22, 25, 26, 27, 28, 29, 30	Transport Network 10
Statement 24	SWIFTAlliance 10, 11
Statement/Status Advice 24	syntax checking 7
Stop Payment of a Cheque 19	
T/C Stock 28	T
Transfer 19	T/C 20
Request Message 29	T/C 28
	Inventory Destruction/Cancellation Notice 28
S	Inventory Transfer 28
	Multiple Sales Advice 28
Securities (Paris 1)	Refund Authorization 28
General Lending/Borrowing Message 23	Refund Confirmation 28
Loan Confirmation 23	Refund Request 28
Market-Side Trade Confirmation 23	Sales and Settlement Advice 28 Settlement Advice 28
	Detailing Auvill 20

Index

Stock Request 28 template versions full 7 slim 7 text block 6 Trade Allocation Instruction 23 Confirmation Affirmation 23 Securities Confirmation 23 Status Message 23 Trailer block 6 Transactions Statement 24, 25 Transfer Customer 19 **Customer Credit 19** Documentary Credit 27 Financial Institution 20 General Financial Institution 20 Multiple General Financial Institution 20 Request 19 T/C Inventory 28 Triparty Collateral and Exposure Statement 24 Collateral Instruction 23 Collateral Status and Processing Advice 24 Trust Receipt Acknowledgment 28 U UNIX installation 16 validation 7



W

Windows installation 14