Oracle® Database

SQL Developer Supplementary Information for Microsoft Access Migrations Release 1.2 E10378-01

June 2007

This document contains information for migrating from Microsoft Access to Oracle. It supplements the information about migration in *Oracle Database SQL Developer User's Guide*.



Oracle Database SQL Developer Supplementary Information for Microsoft Access Migrations, Release 1.2

E10378-01

Copyright © 1998, 2007, Oracle. All rights reserved.

Primary Author: Chuck Murray

The Programs (which include both the software and documentation) contain proprietary information; they are provided under a license agreement containing restrictions on use and disclosure and are also protected by copyright, patent, and other intellectual and industrial property laws. Reverse engineering, disassembly, or decompilation of the Programs, except to the extent required to obtain interoperability with other independently created software or as specified by law, is prohibited.

The information contained in this document is subject to change without notice. If you find any problems in the documentation, please report them to us in writing. This document is not warranted to be error-free. Except as may be expressly permitted in your license agreement for these Programs, no part of these Programs may be reproduced or transmitted in any form or by any means, electronic or mechanical, for any purpose.

If the Programs are delivered to the United States Government or anyone licensing or using the Programs on behalf of the United States Government, the following notice is applicable:

U.S. GOVERNMENT RIGHTS Programs, software, databases, and related documentation and technical data delivered to U.S. Government customers are "commercial computer software" or "commercial technical data" pursuant to the applicable Federal Acquisition Regulation and agency-specific supplemental regulations. As such, use, duplication, disclosure, modification, and adaptation of the Programs, including documentation and technical data, shall be subject to the licensing restrictions set forth in the applicable Oracle license agreement, and, to the extent applicable, the additional rights set forth in FAR 52.227-19, Commercial Computer Software--Restricted Rights (June 1987). Oracle USA, Inc., 500 Oracle Parkway, Redwood City, CA 94065.

The Programs are not intended for use in any nuclear, aviation, mass transit, medical, or other inherently dangerous applications. It shall be the licensee's responsibility to take all appropriate fail-safe, backup, redundancy and other measures to ensure the safe use of such applications if the Programs are used for such purposes, and we disclaim liability for any damages caused by such use of the Programs.

Oracle, JD Edwards, PeopleSoft, and Siebel are registered trademarks of Oracle Corporation and/or its affiliates. Other names may be trademarks of their respective owners.

The Programs may provide links to Web sites and access to content, products, and services from third parties. Oracle is not responsible for the availability of, or any content provided on, third-party Web sites. You bear all risks associated with the use of such content. If you choose to purchase any products or services from a third party, the relationship is directly between you and the third party. Oracle is not responsible for: (a) the quality of third-party products or services; or (b) fulfilling any of the terms of the agreement with the third party, including delivery of products or services and warranty obligations related to purchased products or services. Oracle is not responsible for any loss or damage of any sort that you may incur from dealing with any third party.

Contents

Preface	
Audience	v
Documentation Accessibility	v
Related Documents	vi
Conventions	vi
Third-Party License Information	vi

1 Introduction

2 Migration Process

Overview of the Microsoft Access Architecture	. 2-1
Microsoft Jet Database Engine Recordsets	2-2
Microsoft Jet Database Engine Multi-User Updates	2-2
Microsoft Jet Database Engine Enforced Referential Integrity	2-2
Microsoft Jet Database Engine Query Processor	2-3
Microsoft Jet Database Engine Transactions	2-3
Overview of the Oracle Architecture	2-3
Triggers and Stored Procedures	2-3
PL/SQL Programming Language	2-4
Sequences	2-4
Transactions	2-4
Database Users	2-4
Other Oracle Features	2-5
Comparing Microsoft Jet Database Engine, ODBC, and Oracle Architecture	2-5
Preparing the Microsoft Access Database for Capture	2-6
Table and Field Name Considerations	2-6
Turning Off Security Settings in Microsoft Access	
Modifying the Microsoft Access Database	2-7
ODBC Connection Issues with Linked Tables	2-9
Extending the Application	2-9
Using Oracle as the Back-End	2-9
Autonumber Options	2-10
Default Options	2-10
Multiple Forms Accessing the Same Record	2-10

3 Data Types, Reserved Words, and Other Database Objects

Oracle Data Types	3-1
Jet Data Types for Microsoft Access	3-2
Default Data Type Mappings	3-3
Oracle Reserved Words	3-3
Microsoft Access Queries	3-6
Microsoft Access Queries that Use Parameters	3-7
Microsoft Access TRANSFORM Statements That Create Pivot Tables	3-8

4 Troubleshooting

Removing Microsoft Access Security	4-1
Migrating Relations with Queries	4-2
Defining Primary Keys on a Table	4-2
Migrating Table Data Using Microsoft Access ODBC Data Source	4-2
Incorrect Boolean Values When Migrating Data	4-3
Errors When Modifying a Microsoft Access Database	4-3

5 Application Performance Tuning

Selecting ODBC Drivers	5-1
Using Server-based Parameter Table	5-1
Improving Application Startup Performance	5-2
Speeding Up Microsoft Jet database engine Operations	5-2
Eliminating the Microsoft Jet Database Engine	5-4
Qualified and Restricted Queries	5-5
Snapshots versus Dynasets	5-5
Comparing Use of Drop-Down Lists	5-5

A Microsoft Access Error Messages

Error Message Classes	A-1
Microsoft Jet Database Engine Error Messages	A-2

B Code and Query Samples

AUTONUMBER Data Type Emulation	B-1
Name Mapping Query	B-2
Default Values	B-3
Column and Table Validation	B-3
CASCADE UPDATE Trigger Code	B-4

Index

Preface

This manual provides supplementary reference information about migrating a database from Microsoft Access 97, 2000, XP (2002), or 2003 to Oracle. It describes several differences between Microsoft Access and Oracle. It also outlines how those differences are dealt with by the Oracle SQL Developer during the conversion process.

Audience

This reference guide is intended for anyone who is involved in migrating a Microsoft Access database to Oracle using SQL Developer.

You should be familiar with relational database concepts. You should also be familiar with the operating system environments where you are running Microsoft Access and Oracle.

Documentation Accessibility

Our goal is to make Oracle products, services, and supporting documentation accessible, with good usability, to the disabled community. To that end, our documentation includes features that make information available to users of assistive technology. This documentation is available in HTML format, and contains markup to facilitate access by the disabled community. Accessibility standards will continue to evolve over time, and Oracle is actively engaged with other market-leading technology vendors to address technical obstacles so that our documentation can be accessible to all of our customers. For more information, visit the Oracle Accessibility Program Web site at

http://www.oracle.com/accessibility/

Accessibility of Code Examples in Documentation

Screen readers may not always correctly read the code examples in this document. The conventions for writing code require that closing braces should appear on an otherwise empty line; however, some screen readers may not always read a line of text that consists solely of a bracket or brace.

Accessibility of Links to External Web Sites in Documentation

This documentation may contain links to Web sites of other companies or organizations that Oracle does not own or control. Oracle neither evaluates nor makes any representations regarding the accessibility of these Web sites.

TTY Access to Oracle Support Services

Oracle provides dedicated Text Telephone (TTY) access to Oracle Support Services within the United States of America 24 hours a day, seven days a week. For TTY support, call 800.446.2398.

Related Documents

For information about using Oracle SQL Developer, see *Oracle Database SQL Developer User's Guide* and the SQL Developer online help.

For information about installing Oracle SQL Developer, see *Oracle Database SQL Developer Installation Guide*.

Oracle error message documentation is only available in HTML. If you only have access to the Oracle Documentation CD, you can browse the error messages by range. Once you find the specific range, use your browser's "find in page" feature to locate the specific message. When connected to the Internet, you can search for a specific error message using the error message search feature of the Oracle online documentation.

Printed documentation is available for sale in the Oracle Store at

http://oraclestore.oracle.com/

To download free release notes, installation documentation, white papers, or other collateral, go to the Oracle Technology Network (OTN). You must register online before using OTN; registration is free and can be done at

http://www.oracle.com/technology/membership

If you already have a user name and password for OTN, then you can go directly to the documentation section of the OTN Web site at

http://www.oracle.com/technology/documentation

Conventions

The following text conventions are used in this document:

Convention	Meaning
boldface Boldface type indicates graphical user interface elements asso with an action, or terms defined in text.	
italic	Italic type indicates book titles, emphasis, or placeholder variables for which you supply particular values.
monospace	Monospace type indicates commands within a paragraph, URLs, code in examples, text that appears on the screen, or text that you enter.

Third-Party License Information

Oracle SQL Developer contains third-party code. Oracle is required to provide the following notices. Note, however, that the Oracle program license that accompanied this product determines your right to use the Oracle program, including the third-party software, and the terms contained in the following notices do not change those rights.

Apache Regular Expression Package 2.0

Licensed under the Apache License, Version 2.0 (the "License"); you may not use this file except in compliance with the License. You may obtain a copy of the License at: http://www.apache.org/licenses/LICENSE-2.0

Unless required by applicable law or agreed to in writing, software distributed under the License is distributed on an "AS IS" BASIS, WITHOUT WARRANTIES OR CONDITIONS OF ANY KIND, either express or implied. See the License for the specific language governing permissions and limitations under the License.

Antlr v 2.7.3

http://www.antlr.org/rights.html

OracleAS TopLink uses Antlr for EJB QL parsing. Antlr (ANother Tool for Language Recognition), is a language tool that provides a framework for constructing recognizers, compilers, and translators from grammatical descriptions containing C++ or Java actions. The ANTLR parser and translator generator is fully in the public domain.

JGoodies Looks and Forms

Copyright © 2003 JGoodies Karsten Lentzsch. All rights reserved.

Redistribution and use in source and binary forms, with or without modification, are permitted provided that the following conditions are met:

- Redistributions of source code must retain the above copyright notice, this list of conditions and the following disclaimer.
- Redistributions in binary form must reproduce the above copyright notice, this list
 of conditions and the following disclaimer in the documentation and/or other
 materials provided with the distribution.
- Neither the name of JGoodies Karsten Lentzsch nor the names of its contributors may be used to endorse or promote products derived from this software without specific prior written permission.

THIS SOFTWARE IS PROVIDED BY THE COPYRIGHT HOLDERS AND CONTRIBUTORS "AS IS" AND ANY EXPRESS OR IMPLIED WARRANTIES, INCLUDING, BUT NOT LIMITED TO, THE IMPLIED WARRANTIES OF MERCHANTABILITY AND FITNESS FOR A PARTICULAR PURPOSE ARE DISCLAIMED. IN NO EVENT SHALL THE COPYRIGHT OWNER OR CONTRIBUTORS BE LIABLE FOR ANY DIRECT, INDIRECT, INCIDENTAL, SPECIAL, EXEMPLARY, OR CONSEQUENTIAL DAMAGES (INCLUDING, BUT NOT LIMITED TO, PROCUREMENT OF SUBSTITUTE GOODS OR SERVICES; LOSS OF USE, DATA, OR PROFITS; OR BUSINESS INTERRUPTION) HOWEVER CAUSED AND ON ANY THEORY OF LIABILITY, WHETHER IN CONTRACT, STRICT LIABILITY, OR TORT (INCLUDING NEGLIGENCE OR OTHERWISE) ARISING IN ANY WAY OUT OF THE USE OF THIS SOFTWARE, EVEN IF ADVISED OF THE POSSIBILITY OF SUCH DAMAGE.

1

Introduction

This document provides supplementary reference information for migrating Microsoft Access databases to Oracle using the Oracle SQL Developer tool. It includes information to help you plan for the migration and to solve any problems that might occur during or after the migration.

You should already know how to use the SQL Developer tool, including its migration capabilities. SQL Developer is described in *Oracle Database SQL Developer User's Guide* and in the online help.

The following supplementary reference information is available:

- Chapter 2, "Migration Process"
- Chapter 3, "Data Types, Reserved Words, and Other Database Objects"
- Chapter 4, "Troubleshooting"
- Chapter 5, "Application Performance Tuning"
- Appendix A, "Microsoft Access Error Messages"
- Appendix B, "Code and Query Samples"

1-2 Oracle Database SQL Developer Supplementary Information for Microsoft Access Migrations

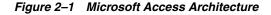
Migration Process

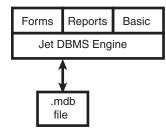
This chapter introduces the migration process by outlining the architecture of both Microsoft Access and Oracle. It includes the following sections:

- Overview of the Microsoft Access Architecture
- Overview of the Oracle Architecture
- Comparing Microsoft Jet Database Engine, ODBC, and Oracle Architecture
- Preparing the Microsoft Access Database for Capture
- Turning Off Security Settings in Microsoft Access
- Using Oracle as the Back-End

Overview of the Microsoft Access Architecture

Microsoft Access is based on a file server DBMS technology named Microsoft Jet database engine. Forms, reports, and Basic code in Microsoft Access rely on the Microsoft Jet database engine to manage data stored in the native .MDB file format. Figure 2–1 illustrates the Microsoft Access architecture:





In a single-user Microsoft Access application, the .MDB file and Microsoft Access are located on the same system. In a multi-user Microsoft Access application, the .MDB file is placed on a file server and shared. Each client runs a copy of Microsoft Access and Microsoft Jet database engine. In this configuration, Microsoft Jet database engine must move a large amount of data across the network, including whole tables, to complete its query processing.

The Data Access Objects (DAOs) DLL provides a hierarchy of classes to Microsoft Access Basic and Visual Basic. DAOs define and expose databases, workspaces, query definitions, parameters, recordsets, tables, fields, indexes, relationships, users, and groups from Microsoft Jet database engine. Microsoft Jet database engine manages links to external data sources. Links to dBase, Paradox, and Btrieve are made through an internal Jet ISAM driver interface. These DLLs are included with Microsoft Access. Microsoft Jet database engine also supports a link to ODBC that allows access to a wide range of DBMS servers.

Microsoft Jet Database Engine Recordsets

When Microsoft Jet database engine processes a query, it returns a recordset (a cursor) for the resulting set of records. Microsoft Jet database engine supports snapshots and dynasets types of recordsets.

A snapshot is a picture of data as it existed at the time the query was run. When returning a snapshot, Microsoft Jet database engine runs the query to completion, extracts all of the resulting rows and columns into a virtual table, and presents this virtual table to the user. The user of a snapshot can perform a full range of operations on a snapshot, such as query the snapshot and base forms and reports on the snapshot. You cannot make changes to snapshot data. The snapshot data does not reflect changes made by other users after you have opened it.

A dynaset is a live view of the data. When returning a dynaset, Microsoft Jet database engine extracts the key values from the data and stores them in memory. When a user requests rows of data from the dynaset, Microsoft Jet database engine fetches the rows of interest by looking them up in the base tables via the internally stored key values. Once you open a dynaset, the set of key values cannot change. Thus, while the data pointed to by the key value may change and is reflected to the user, new rows added after the query begins is not part of the set of key values and is not made visible to the user. Rows that you delete after you run the keyset query are still part of the set of key values. However, these rows are marked #DELETED# when displayed to the user.

The dynaset model is a powerful and flexible model that gives the user of PC-based information the opportunity to browse large quantities of data and update the data. When used with local data, dynasets are fast and effective. However, the dynaset model presents one of the key performance challenges when Microsoft Access works with an RDBMS server, such as Oracle.

Microsoft Jet Database Engine Multi-User Updates

Microsoft Jet database engine handles updates by multiple users by using optimistic and pessimistic locks.

Using pessimistic locking, Microsoft Jet database engine places a hard lock on the data page that contains the row being edited. Other users cannot start editing the locked row until the lock is abandoned or the changes are written to disk.

Microsoft Jet database engine employs an optimistic locking scheme when working with Oracle. An optimistic locking scheme does not place a hard lock on the source tables. Instead, when you want to commit a change, Microsoft Jet database engine checks to make sure that another user has not modified the data before it posts the changes.

Microsoft Jet Database Engine Enforced Referential Integrity

Microsoft Jet database engine supports declarative referential integrity. This includes primary key/foreign key relationships with one-to-one and one-to-many cardinality with cascading UPDATES and DELETES.

Microsoft Jet Database Engine Query Processor

The Microsoft Jet database engine query processor does not support a full implementation of SQL. It optimizes queries, especially when the query references both local tables and remote tables. Microsoft Jet database engine can connect to a wide range of data sources and process queries against all of them. Transaction support is limited to native file format database tables. Microsoft Jet database engine relies on the transaction support of any RDBMS attached via ODBC.

Microsoft Jet Database Engine Transactions

Microsoft Jet database engine supports an explicit transaction model. Transactions are not started until a BeginTrans statement is executed. Transactions are committed with CommitTrans and aborted with Rollback. In addition to using transactions to group units of work, you can use transactions to improve performance. If a program makes numerous references to a table, grouping the work in a single transaction forces Microsoft Jet database engine to perform the operation in memory. It then commits all work to disk when the transaction is committed. However, this type of transaction may not map directly to Oracle.

Overview of the Oracle Architecture

Oracle databases are powerful, flexible, and scalable relational database management system (RDBMS) servers that run on a range of computer systems, from personal computers to largest mainframes. Oracle is designed to run effectively in a client/server environment and supports hundreds to thousands of users.

The Oracle architecture supports advanced server features, such as record locking with version references, (not page locking as provided by Microsoft Access), advanced query optimization, the PL/SQL programming language, data replication, distributed database management, and other important features.

The architectural features discussed here are only a few of the features found in Oracle. These features are focused on the elements that pertain to working with Microsoft Access. Refer to the Oracle Server guides for a complete description of the Oracle architecture. You can also view these guides in online format on CD-ROM. They are:

- Oracle Database Concepts
- Oracle Database Administrator's Guide
- PL/SQL User's Guide and Reference
- Oracle Database Error Messages

Triggers and Stored Procedures

Oracle allows you to write and store code in the DBMS along with data. You can associate trigger code with an UPDATE, INSERT, or DELETE event for each row or for an entire table. You can also set a trigger to run before an event or after an event. For example, you can set a trigger to run after a row is updated.

A stored procedure is a general routine, either function or subroutine, that is stored in pre-compiled form on the server. A trigger may call stored procedures, but triggers are only activated by specific database activity, such as the insertion of a row in a table.

When using Microsoft Access with Oracle, triggers and stored procedures play a role in mapping the functionality of Microsoft Access to Oracle, such as in the support for the Microsoft Access AUTONUMBER (COUNTER) data type in Oracle.

SQL Developer also converts certain Microsoft Access field validation rules to stored procedures within Oracle.

PL/SQL Programming Language

The PL/SQL Programming Language is an ALGOL-based language, similar to Pascal. PL/SQL is a modern, full-featured programming language with exception handling. You can use PL/SQL to write stored programs and triggers in Oracle. It is also the programming language used in many of the client-side tools of Oracle, such as Forms from the Oracle Developer suite of products.

Sequences

A sequence is a unique number generator that is implemented in shared memory on a server. It is designed to provide a set of unique values for PL/SQL programs for use as primary keys. Sequences are designed for high performance applications that may otherwise single-thread on table-based unique number generators. You use sequences, along with supporting code in a trigger, to emulate the COUNTER field type in Microsoft Access.

Transactions

Unlike Microsoft Access, Oracle supports an implicit transaction model. Each SQL statement is part of a logical transaction. A logical transaction begins with the first SQL statement and ends with a Commit or Rollback statement. Immediately after either of these statements, a new transaction takes effect with the next SQL statement.

Microsoft Access developers use transactions to improve the performance of Microsoft Jet database engine. Grouping database statements in a transaction forces Microsoft Jet database engine to attempt to complete all database work in memory. Microsoft Jet database engine defers writing to disk until the transaction is committed. When this use of transactions is mapped to Oracle through the Open Database Connectivity (ODBC), Microsoft Jet database engine sends only the outer most pair of Begin or Commit transaction requests. Oracle keeps an open transaction during the entire processing period. You must decide if you want this outcome when you move from Microsoft Access to Oracle.

Database Users

For each migrated Microsoft Access database, two database users are created in the Oracle Model:

- A user with the same name as the Microsoft Access database unique name. This
 user owns the Oracle objects that correspond to user-created objects in the
 Microsoft Access database.
- A user named OMWB_EMULATION. This user owns Oracle objects (such as packages, stored procedures, and types) that emulate a limited subset of Microsoft Access functions. (To see the emulation of these functions, expand the omwb_ emulation user tree in the Oracle Model hierarchy.)

Other Oracle Features

A database administrator has great flexibility when configuring Oracle. You can write data on multiple disks for increased performance. You can tune rollback and recovery options. You can allocate computer resources to optimize the configuration for each server. Oracle also supports distributed processing, so you can distribute data across multiple systems. Oracle offers a version of the server called Trusted Oracle Server for applications that require a higher level of user and use authentication.

Comparing Microsoft Jet Database Engine, ODBC, and Oracle Architecture

Using Oracle with Microsoft Access can increase the robustness and reliability of a multi-user system. This reduces network traffic because only query requests and the resulting data are sent over the network, instead of entire tables. Microsoft Jet database engine technology is focused on single-user performance with adequate multi-user capabilities. Oracle is a mature central server technology focused on multi-user performance, rollback and recovery, and centralized query processing.

Obtaining adequate performance from the combination of Microsoft Access and Oracle requires an understanding of how Microsoft Jet database engine works with centralized servers.

Figure 2–2 illustrates that Microsoft Access requires ODBC to make its connection to Oracle.

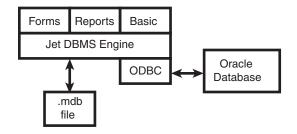


Figure 2–2 Microsoft Access/ODBC/Oracle Architecture

ODBC is an API that allows client applications to connect to different RDBMS servers. Microsoft Jet database engine has been designed to make efficient use of ODBC while requiring a level 1 ODBC driver. When Microsoft Access uses ODBC to connect to remote RDBMS servers, Microsoft Jet database engine continues to function as the DBMS engine for Microsoft Access. Microsoft Access forms, reports, and Basic code continue to work with Microsoft Jet database engine as if they were working with local or shared data in the .MDB file format. Microsoft Jet database engine presents remote Oracle tables as attached tables. These attached tables are created at design time and appear to be local tables.

Microsoft Jet database engine requires a primary key or unique index on tables in Oracle in order to support dynasets against those tables. If a remote table does not have a primary key or unique index, Microsoft Jet database engine only opens a snapshot on the table that cannot be updated.

It is possible to define tables in Microsoft Access that you can update, but do not have a primary key or unique index. When these tables are migrated to Oracle, they do not have a primary key or unique index and Microsoft Access is unable to update them. If you need to update the migrated tables, you should ensure that either all Microsoft Access tables that you can update have primary keys or unique indexes before you migrate or that you define a primary key or unique index once the tables are migrated to Oracle. Any tables that can be updated, but do not have primary keys or unique indexes, are flagged with a warning in the Log window.

Preparing the Microsoft Access Database for Capture

It is recommended that you complete the steps in this section before you capture the source database. In addition, if any table or field names in the Microsoft Access database contain spaces or are longer than 30 characters, see Table and Field Name Considerations later in this section. To prepare the Microsoft Access database for capture:

- 1. Make a back up of the Microsoft Access database files.
- **2.** Turn off security. For more information about security, see Turning Off Security Settings in Microsoft Access.
- **3.** If the application contains linked tables to other Microsoft Access databases, refresh these links by opening the application in the Microsoft Access IDE and choosing **Tools -> Add Ins ->Linked Table Manager**.

Note: The Migration Workbench supports linked tables to other Microsoft Access databases. The Migration Workbench automatically creates a user schema within the Oracle database for each Microsoft Access database migrated. However, Oracle recommends that you move all tables into a single Microsoft Access database in order to ensure that a single user schema is created in the Oracle database.

Compact the Microsoft Access database files by choosing Tools -> Database -> Compact Database.

Note: Ensure that the database is not a replica database. SQL Developer cannot migrate a replica Microsoft Access database.

Table and Field Name Considerations

The following considerations apply for Microsoft Access database table names and field names that contain spaces or that are longer than 30 characters:

- Any spaces in the name are replaced by underscores in the corresponding Oracle object. For example, if a field name in a Microsoft Access table is Transaction ID, the column name in the Oracle table as a result of the migration is Transaction_ID.
- Any names longer than 30 characters are truncated to 30 characters in the corresponding Oracle object. If necessary, the last character or characters in the names are set to ensure that the Oracle table and column names after the migration will be unique.

In addition, if the Microsoft Access table or field name conflicts with an Oracle reserved word, an underscore is appended to the Oracle table or column name, as explained in Oracle Reserved Words in Chapter 3.

Turning Off Security Settings in Microsoft Access

SQL Developer does not support the migration of Microsoft Access databases that have security enabled. When you attempt to export the Microsoft Access database to XML using the Exporter for Microsoft Access application, you may receive an error message if the database is secured. By default, SQL Developer uses the name of the Microsoft Access MDB file as the user name for the destination Oracle user. If you create an Oracle user in this way, the password is ORACLE.

In order to ensure that the Migration Workbench can migrate the Microsoft Access table data, it is necessary to copy the contents of the secured database into a new database. Everything is copied over to the new database, except for the security settings. You can then export the new Microsoft Access database to an XML file using the Exporter tool.

To copy the contents of the secured database into a new database:

- 1. In Microsoft Access, choose File -> New Database.
- 2. Select the Blank Database icon and click OK.
- 3. Specify the file name and location of the new database and click Create.
- 4. From within the new database, choose File -> Get External Data -> Import.
- 5. Select the secured Microsoft Access database you want to import and click Import.
- **6.** From the Import Objects dialog, click **Options**. Ensure that the Relationships and Definition and Data options are selected.
- 7. From the Tables tab, choose Select All.
- 8. Click OK.
- **9.** Export the new Microsoft Access database to an XML file using the Exporter tool. If the database migrates successfully, the issue was due to a secured database.

Modifying the Microsoft Access Database

When you migrate a Microsoft Access database to Oracle, you must make some changes to allow the Microsoft Access forms and reports to continue to operate against the migrated data residing in the Oracle database. From the Migration Workbench, choose **Action** -> **Modify Access Database** to enable the Migration Workbench to make the necessary modification.

Figure 2–3 shows a Microsoft Access application before migration to Oracle and after migration to Oracle. Both before migration and after migration, app.mdb contains the forms, reports, macros, and Basic modules that make up the application. Before migration, app.mdb contains an attached table from data.mdb. This diagram uses *<tablename>* to refer to the name of the attached table.

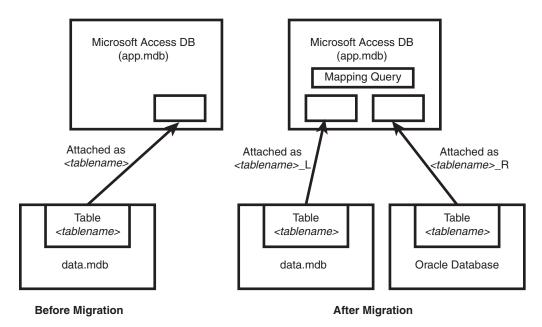


Figure 2–3 Microsoft Access Application Before Migration and After Migration

After migration, app.mdb has two attached tables for each original table and query. The original Microsoft Access tables are renamed to *<tablename>_L*. The original table is exported to Oracle where it is called *<tablename>_*. A table attachment is created to the Oracle table with the name *<tablename>_*R.

Because the forms, reports, and modules in app.mdb are expecting a table with the original table name, a query called *<tablename>* is created. This query takes the place of the original table in the application. The query can refer to either *<tablename>_L* or *<tablename>_R*. You can switch between the local and remote table as you move the application to Oracle. The query also helps resolve reserved word conflicts between Microsoft Access and Oracle. For example, you must rename the sequence column because it is an Oracle reserved word. The query can remap this Oracle column back to sequence for use by the Microsoft Access application. For a complete list, refer to the Oracle Reserved Words topic.

All requests for data from Microsoft Access forms and reports are directed to the query. This query references the generated ODBC linked table that retrieves the data from the Oracle database.

The original table that has been exported to Oracle is retained in case the data is needed locally. It is also retained so that any new Microsoft Access forms that you create can be based on this table. This enables the Microsoft Access forms to inherit a complete set of table properties. After the Microsoft Access form is defined, you can switch the data source to the query so that Oracle can retrieve the data.

If the application opens a table directly (not using a dynaset or snapshot), it does not work with linked tables. This restriction also applies after you move the data to Oracle. If this happens, you may want to leave some tables in the app.mdb file so that each client has an independent copy. This could be appropriate for tables with lookup values, such as a State table. If you must move a table that is opened directly to the data.mdb file, you must change the application to use dynasets or snapshots.

ODBC Connection Issues with Linked Tables

When logging on to an Oracle Database through Microsoft Access the following Microsoft Jet database engine behavior should be considered.

When you connect to an Oracle server, the Microsoft Jet database engine caches the user name and password entered until you exit Microsoft Access. The connection caching causes any attempt to connect to a linked table to fail, unless the user that corresponds to the cached user name has access privileges to that linked table. Connecting as a user that has system privileges or select privileges to all the tables ensures that all the tables are accessed from Microsoft Access.

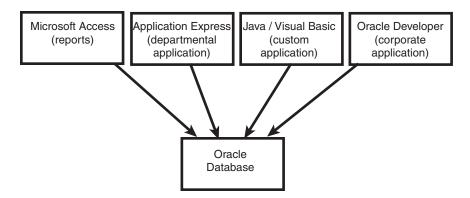
Refer to the Managing User Privileges and Roles section in the Oracle9i Database Administrators guide for further details.

Extending the Application

After you move the data management portion of the Microsoft Access application to Oracle, you can rely on Oracle to protect the data and maintain all referential integrity and business rules that you have encoded in PL/SQL.

With this foundation, you can extend the application with Microsoft Access or a wide range of other tools, as shown in Figure 2–4.





In addition, if the application grows, you can move the Oracle server to larger computers without changing the application.

Oracle offers several high productivity tools such as Oracle Web DB, Oracle Developer, and Oracle Objects for OLE. Oracle Objects for OLE (OO4O) is a high performance connectivity solution for Visual Basic, Delphi, and other client tools that can control OLE Automation Servers. For information about these tools, see the Oracle Technology Network (OTN) Web site at:

http://www.oracle.com/technology

Using Oracle as the Back-End

You may notice some differences in behavior when using an Oracle database in conjunction with a Microsoft Access application. The differences are described in the following sections:

Autonumber Options

- Default Options
- Multiple Forms Accessing the Same Record

Autonumber Options

When using a Microsoft Access table that has an AUTONUMBER column, the value of the AUTONUMBER is displayed once you start entering data for the record. Conversely, when you are using an ODBC link table referencing an Oracle table, the AUTONUMBER value displays after you have committed the record.

Default Options

When using a Microsoft Access table that contains defaults, the value of the default is displayed prior to entering data for the record. Conversely, when you are using an ODBC link table referencing an Oracle table, the default value displays after you have committed the record.

Multiple Forms Accessing the Same Record

When using local Microsoft Access tables, if two forms are accessing the same record, changes made in one form are immediately reflected in the other form. However, when you are using an ODBC link table referencing an Oracle table, modifications made in one form are reflected in the other form once you refresh the application by choosing the **Records** -> **Refresh** option.

Data Types, Reserved Words, and Other Database Objects

This chapter provides information about data types, reserved words, functions, queries, and TRANSFORM statements that create pivot tables. It includes the following sections:

- Oracle Data Types
- Jet Data Types for Microsoft Access
- Default Data Type Mappings
- Oracle Reserved Words
- Microsoft Access Queries
- Microsoft Access TRANSFORM Statements That Create Pivot Tables

Oracle Data Types

Table 3–1 describes the Oracle data types that the Migration Workbench supports:

Table 3–1	Supported Oracle Data Types

Data Type Description			
BLOB	A binary large object. Maximum size is 4 gigabytes.		
CHAR	Fixed-length character data of length size bytes. Maximum size is 2000 bytes. Default and minimum size is 1 byte.		
CLOB	A character large object containing single-byte characters. Both fixed-width and variable-width character sets are supported, both using the CHAR database character set. Maximum size is 4 gigabytes.		
DATE	The DATE data type stores date and time information. Although you can represent date and time information in both CHAR and NUMBER data types, the DATE data type has special associated properties. For each DATE value, Oracle stores the following information: century, year, month, day, hour, minute, and second.		
FLOAT	Specifies a floating-point number with decimal precision 38, or binary precision 126.		
LONG	Character data of variable length up to 2 gigabytes, or 231 -1 bytes.		
LONG RAW	Raw binary data of variable length up to 2 gigabytes.		

Data Type	DescriptionFixed-length character data of length size characters or bytes, depending on the choice of national character set. Maximum size is determined by the number of bytes required to store each character, with an upper limit of 2000 bytes. Default and minimum size is 1 character or 1 byte, depending on the character set.	
NCHAR		
NCLOB	A character large object containing multibyte characters. Both fixed-width and variable-width character sets are supported, both using the NCHAR database character set. Maximum size is 4 gigabytes. Stores national character set data.	
NUMBER	Number having precision p and scale s. The precision p can range from 1 to 38. The scale s can range from -84 to 127	
NVARCHAR2	Variable-length character string having maximum length size characters or bytes, depending on the choice of national character set. Maximum size is determined by the number of bytes required to store each character, with an upper limit of 4000 bytes. You must specify size for NVARCHAR2.	
RAW	Raw binary data of length size bytes. Maximum size is 2000 bytes. You must specify size for a RAW value.	
VARCHAR	The VARCHAR data type is currently synonymous with the VARCHAR2 data type. Oracle recommends that you use VARCHAR2 rather than VARCHAR.	

Table 3–1 (Cont.) Supported Oracle Data Types

For more information about Oracle data types, see Oracle SQL Reference.

Jet Data Types for Microsoft Access

Table 3–2 illustrates the Jet data types for Microsoft Access:

Data Type	Description	Minimum	Maximum
Text	Stores variable length text	1	255
Memo	Large variable length text	1	64,000 bytes
Number Byte	1 byte storage	0	255
Number Integer	2 bytes storage	-32,768	32,767
Number Long Integer	4 bytes storage	-2,147,483,648	2,147,483,647
Number Single	4 bytes storage	-3.4×10^{38}	3.4×10^{38}
Number Double	8 bytes storage	$-1.8 \ge 10^{308}$	$1.8 \ge 10^{308}$
Currency	8 bytes storage - monetary values	-922337203685477.5808	922337203685477.5808
Counter Yes/No	4 bytes - AutoIncrement Field 1 bit storage - Boolean Value	0	2,147,483,647
Date/Time	8 bytes storage		
OLE Object	OLE, graphics other complex data	1	1.2 gigabytes

Table 3–2 Jet Data Types for Microsoft Access

Default Data Type Mappings

Table 3–3 illustrates the default settings used by SQL Developer to convert data types from Microsoft Access to Oracle. SQL Developer allows you to change the default setting for certain data types by specifying an alternative type. You can do this by right-clicking the desired captured model in the Captured Objects navigator and selecting **Set Data Mapping**. Table 3–3 shows some of the default mappings.

For more information about changing the default data type mappings, see the SQL Developer online help.

Table 3–3 Default Data Type mappings Used by the migration workbench	
Microsoft Access Data Type Oracle Data Type	
Boolean	NUMBER(1, 0)
Byte	NUMBER(3, 0)
Currency	Number (15, 4)
Date	DATE
Double	FLOAT(126)
Integer	NUMBER(5, 0)
Long	NUMBER(11, 0)
LongBinary	BLOB
Memo	CLOB
Single	FLOAT(126)
Text	VARCHAR2

Table 3–3 Default Data Type Mappings Used by the Migration Workbench

Oracle Reserved Words

The following table lists, in tabular format, words that are reserved in Oracle. SQL Developer appends an underscore to any object names that conflict with these reserved words.

ABORT	ACCEPT
ACCESS	ADD
ALL	ALTER
AND	ANY
ARRAY	ARRAYLEN
AS	ASC
ASSERT	ASSIGN
AT	AUDIT
AUTHORIZATION	AVG
BASE_TABLE	BEGIN
BETWEEN	BINARY_INTEGER
BODY	BOOLEAN
ВҮ	CASE
CHAR	CHAR_BASE

CHECK	CLOSE
CLUSTER	CLUSTERS
COLAUTH	COLUMN
COMMENT	COMMIT
COMPRESS	CONNECT
CONSTANT	CRASH
CREATE	CURRENT
CURRVAL	CURSOR
DATA_BASE	DATABASE
DATE	DBA
DEBUGOFF	DEBUGON
DECIMAL	DECLARE
DEFAULT	DEFINITION
DELAY	DELETE
DESC	DIGITS
DISPOSE	DISTINCT
DO	DROP
ELSE	ELSIF
END	ENTRY
EXCEPTION	EXCEPTION_INIT
EXCLUSIVE	EXISTS
EXIT	FALSE
FETCH	FILE
FLOAT	FOR
FORM	FROM
FUNCTION	GENERIC
GOTO	GRANT
GROUP	HAVING
IDENTIFIED	IF
IMMEDIATE	IN
INCREMENT	INDEX
INDEXES	INDICATOR
INITIAL	INSERT
INTEGER	INTERFACE
INTERSECT	INTO
IS	LEVEL
LIKE	LIMITED
LOCK	LONG
LOOP	MAX

MAXEXTENTS	MIN
MINUS	MLSLABEL
MOD	MODE
MODIFY	NATURAL
NATURALN	NETWORK
NEW	NEXTVAL
NOAUDIT	NOCOMPRESS
NOT	NOWAIT
NULL	NUMBER
NUMBER_BASE	OF
OFFLINE	ON
ONLINE	OPEN
OPTION	OR
ORDER	OTHERS
OUT	PACKAGE
PARTITION	PCTFREE
PLS_INTEGER	POSITIVE
POSITIVEN	PRAGMA
PRIOR	PRIVATE
PRIVILEGES	PROCEDURE
PUBLIC	RAISE
RANGE	RAW
REAL	RECORD
REF	RELEASE
REMR	RENAME
RESOURCE	RETURN
REVERSE	REVOKE
ROLLBACK	ROW
ROWID	ROWLABEL
ROWNUM	ROWS
ROWTYPE	RUN
SAVEPOINT	SCHEMA
SELECT	SEPERATE
SESSION	SET
SHARE	SIGNTYPE
SIZE	SMALLINT
SPACE	SQL
SQLCODE	SQLERRM
START	STATEMENT

STDDEV	SUBTYPE
SUCCESSFUL	SUM
SYNONYM	SYSDATE
TABAUTH	TABLE
TABLES	TASK
TERMINATE	THEN
ТО	TRIGGER
TRUE	TYPE
UID	UNION
UNIQUE	UPDATE
USE	USER
VALIDATE	VALUES
VARCHAR	VARCHAR2
VARIANCE	VIEW
VIEWS	WHEN
WHENEVER	WHERE
WHILE	WITH
WORK	WRITE
XOR	

Microsoft Access Queries

Microsoft Access queries are converted into Oracle views. This section explains any considerations for migrating queries, and explains how certain Microsoft Access features are mapped to the Oracle Model.

The following considerations apply for migrating Microsoft Access queries:

- In Oracle, using the view is a two-step process: setting the parameter and then calling the view. In Access, the user can be prompted for the parameter value. For more information about queries with parameters. see "Microsoft Access Queries that Use Parameters" on page 3-7.
- The views are created with the FORCE option, so that they are created even if objects that they depend on do not yet exist. (This is necessary because the views might depend on other views or tables to be created later.)

Therefore, after the migration you must recompile the views the views to see which are valid, or build them without the FORCE option to see information about any errors or issues.

 Oracle is more strict than Microsoft Access about column names. If there is a duplicate column name, an error (ORA-00957: duplicate column name) is generated. To avoid this problem, you can add an alias to one of the duplicate column names.

Table 3–4 shows how specific Microsoft Access features are converted to the Oracle Model during the migration of a query.

Microsoft Access Feature	Conversion to Oracle Feature
DISTINCTROW	DISTINCT, with a warning that DISTINCTROW eliminates duplicate records based on all record data, whereas DISTINCT eliminates duplicate rows based only on the selected data. To match the DISTINCTROW behavior, you may need to select more columns (to ensure the necessary level of uniqueness).
References to dates (using the # character)	Date based on a simple date mask. If this does not match the data, you must modify the VARCHAR2TODATE date conversion function in the utilities package in the Oracle Model.

 Table 3–4
 Microsoft Access Feature Conversion During Query Migration

If you want a Microsoft Access query that does not use parameters and that has been converted to an Oracle view to be accessible as a linked table in Microsoft Access, follow these steps:

- 1. Create a Data Source Name (DSN) using an Oracle ODBC driver.
- 2. With the database open in Microsoft Access, select Insert > Table.
- 3. In the pop-up window, select Link Table.
- 4. In the Files of Type dialog box, select **ODBC Databases**.
- **5.** Select the DSN created in step 1.
- **6.** Select *logon_name.viewname*. You may also want to check **Save Password** so the Microsoft Access application will not need to prompt the user for the password at run time.
- 7. Specify a unique identifier.

Microsoft Access Queries that Use Parameters

Microsoft Access queries with parameters are converted to Oracle views that need to have the parameters set in the same session. The parameters are stored in per-session variables and are accessed using *get* and *set* methods, which get and set parameter values, respectively. The following example sets the input_name parameter to Smith in a migrated query named queryexample:

omwb_emulation.utilities.setvarchar2('QUERYEXAMPLE:input_name','Smith');

The following example sets the current_date parameter to the current system date (SYSDATE in Oracle) in a migrated query named queryexample:

omwb_emulation.utilities.setdata('QUERYEXAMPLE:current_date',SYSDATE);

Note that to have the data displayed in your preferred format, you may need to modify the format string in the omwb_emulation.utilities.varchar2todate function.

The relevant get methods are already included in the migrated queries. For example:

SELECT omwb_emulation.utilities.getvarchar2('QUERYEXAMPLE:input_name') FROM dual SELECT omwb_emulation.utilities.getdate('QUERYEXAMPLE:current_date') FROM dual

The maximum size of the parameter string is set by default at 256.

The following example sets a parameter in the same session. The Microsoft Access query is as follows:

Parameters [input name] text; select telephone from example1 where name=[input name]; The generated Oracle view is as follows:

```
CREATE OR REPLACE FORCE VIEW queryexample AS
SELECT telephone
FROM example1 WHERE name =
  (SELECT omwb_emulation.utilities.getvarchar2('QUERYEXAMPLE:input_name')
      FROM dual)
```

With the preceding example, the parameter must be set by a statement such as the following:

```
omwb_emulation.utilities.setvarchar2('QUERYEXAMPLE:input_name','Smith');
```

After the parameter is set, the view can be queried. For example:

```
SELECT * FROM queryexample;
```

The following example sets parameters on an open connection. It assumes that you are using ADO code, and using MSDASQL (Microsoft OLE driver for ODBC) and Oracle ODBC. For more information, see article ID 281998 in the Microsoft knowledge base.

```
Declarations:
 Dim con As ADODB.Connection
  Dim setstring As ADODB.Command
  Dim param1 As ADODB.Parameter
 Dim param2 As ADODB.Parameter
Code to set parameter over connection con:
  Set setstring = New ADODB.Command
 With setstring
     .ActiveConnection = con
     .CommandText = "omwb_emulation.utilities.setvarchar2"
     .CommandType = adCmdStoredProc
 End With
  Set param1 = setstring.CreateParameter(, adVarChar, adParamInput, 100,
"QUERYEXAMPLE: input_name")
  setstring.Parameters.Append param1
  Set param2 = setstring.CreateParameter(, adVarChar, adParamInput, 100, "Smith")
  setstring.Parameters.Append param2
  setstring.Execute
  Set setstring = Nothing
```

After executing this code, you can execute the query earlier in this section (SELECT * FROM queryexample;) over this connection and use the result set.

Microsoft Access TRANSFORM Statements That Create Pivot Tables

Only simple Microsoft Access TRANSFORM statements to create pivot tables will be migrated. For example, Microsoft Access statement in the following format:

```
TRANSFORM grp_function(value)
SELECT a,b,c
FROM xxxx
WHERE yyyy
GROUP BY zzzz
PIVOT pivot_exp in (val1,val2,val3)
```

is converted to a statement in the following format in the Oracle Model:

```
SELECT a,b,c,
grp_function(decode(pivot_exp,val1,value,null)),
grp_function(decode(pivot_exp,val2,value,null)),
grp_function(decode(pivot_exp,val3,value,null))
FROM xxxx
WHERE yyyy
GROUP BY zzzz
```

In the converted statement, the decode lines are similar to case decode (pivot_ exp,val1,value,null) is if pivot_exp is equal to val1 return value else return null.

Note that GROUP BY may require the use of ORDER BY in the Oracle database.

Oracle requires the columns to be defined, so if the number of columns depends on the data required for building a dynamic query, the Migration Workbench cannot determine which columns are needed. If the types and numbers of the columns are not known in advance, you probably need to use a REF cursor.

Troubleshooting

This chapter provides troubleshooting solutions that you may need during the conversion of a Microsoft Access database to Oracle.

This chapter includes the following sections:

- Removing Microsoft Access Security
- Migrating Relations with Queries
- Defining Primary Keys on a Table
- Migrating Table Data Using Microsoft Access ODBC Data Source
- Incorrect Boolean Values When Migrating Data
- Errors When Modifying a Microsoft Access Database

Removing Microsoft Access Security

SQL Developer does not support the migration of Microsoft Access databases that have security enabled. In order to ensure that the Migration Workbench can migrate the Microsoft Access table data, it is necessary to copy the contents of the secured database into a new database. Everything is copied over to the new database, except for the security settings. You can then migrate the new database to Oracle.

To copy the contents of the secured database into a new database:

- 1. In Microsoft Access, choose File -> New Database.
- 2. Select the Blank Database icon and click OK.
- **3.** From the File New Database dialog box, type a name for the database and click **Create**.
- 4. From within the new database, choose File -> Get External Data -> Import.
- 5. Select the secured Microsoft Access database you want to import and click Import.
- **6.** From the Import Objects dialog, click **Options**. Ensure that the Relationships and Definition and Data options are selected.
- 7. From the Tables tab, choose **Select All**.
- 8. Click OK.

Migrating Relations with Queries

SQL Developer currently does not support the migration of relations consisting of queries. To avoid errors in migrating the Microsoft Access database to Oracle, manually delete the relations by doing the following:

- 1. From within the Microsoft Access database, choose **Tools** -> **Relationships**.
- **2.** Right-click on the line that shows the relationship, then select **Delete Relationship**.
- 3. Select Yes to confirm deletion.
- 4. Migrate the Microsoft Access database to Oracle.

Defining Primary Keys on a Table

If a table you specify does not have a defined primary key or unique index, you are unable to update the records of that table after migration. Microsoft Jet database engine requires a primary key or unique index on tables in Oracle in order to support dynasets against those tables. If the Oracle table does not have a primary key or unique index, Microsoft Jet database engine opens only a non-editable snapshot on the table. If you want to update the contents of the table through the Microsoft Jet database engine, you should do one of the following:

- Ensure that the original Microsoft Access table has a primary key or unique index defined on it. You must re-capture the Microsoft Access database to ensure the primary key or unique index is applied to the Oracle table.
- Define a primary key or unique index on the migrated Oracle table before you use the Migration Workbench to modify the Microsoft Access database. For example, you would use the following syntax to define a primary key:

alter table <user>. add (constraint <primary key name> primary key (
<column name>));

Therefore, if you substituted the variables user for Scott, table for Categories, primary key name for PK_CATEGORIES, and column name for ID, you would apply the following syntax:

ALTER TABLE Scott.Categories ADD (CONSTRAINT PK_CATEGORIES PRIMARY KEY (ID));

Migrating Table Data Using Microsoft Access ODBC Data Source

The following message displays during the data move of the migration process if the ODBC data source is not referencing a valid .MDB file:

```
The Microsoft Access ODBC Data Source Name "omwb_msaccess" is not configured properly
```

When this message displays, perform the following procedures:

- 1. Choose Start->Settings->Control Panel.
- 2. Select ODBC Data Sources.
- 3. Select omwb_msaccess from the User DSN tab.
- 4. Click Configure.

- 5. Click Select in the Database section.
- 6. Browse to the database you want to migrate and click OK.

Incorrect Boolean Values When Migrating Data

When the Migration Workbench retrieves Boolean data, the Microsoft Access ODBC driver returns one of two values, 0 as FALSE or 1 as TRUE, therefore, FALSE and TRUE values are also represented in Oracle as 0 and 1.

However, an issue may arise when this data is used within a Microsoft VB application. Microsoft VB internally represents TRUE as -1 (instead of 1), and FALSE as 0. Therefore if you are evaluating based on TRUE, the logical programme behavior may be incorrect.

To ensure that the logic is unchanged, Oracle recommends that you update TRUE Boolean values in Oracle tables by executing the following command:

UPDATE <TABLENAME> SET <COLUMNNAME> = -1 WHERE <COLUMNAME> = 1

Errors When Modifying a Microsoft Access Database

You may receive the following error messages while trying to modify the Microsoft Access database:

Error 3051

The Microsoft Access database cannot open the file name. It is already opened exclusively by another user or you need permission to view its data.

Solution

Ensure that you have write permissions on the Microsoft Access database.

Error 3111

Couldn't create; no modify design permission for table or query name.

Solution

Set the appropriate permissions in the Microsoft Access database. If you are not the owner of the database, this may not be feasible. In this case, a possible work around is to make a copy of the database.

To make a copy of the database:

- 1. Create a new database in Microsoft Access.
- 2. From the File menu, select Get External Data, then select Import.
- **3.** Select the original database.
- 4. Select all the schema objects, then select **OK**.
- **5.** Copy the schema objects to the new database. You now have appropriate permission in this newly created Microsoft Access database.

Note: If the Microsoft Access database opens a table directly (not using a dynaset or snapshot), it does not work with linked tables. This restriction also applies after you move the data to Oracle. The solution is to change the application to use dynasets or snapshots.

Application Performance Tuning

This chapter provides suggestions for tuning and customizing the way Oracle and Microsoft Access work together.

This chapter includes the following sections:

- Selecting ODBC Drivers
- Using Server-based Parameter Table
- Improving Application Startup Performance
- Speeding Up Microsoft Jet database engine Operations
- Eliminating the Microsoft Jet Database Engine

Selecting ODBC Drivers

There are a number of ODBC drivers available for Oracle. In addition to the driver supplied by Oracle, drivers are also available from Microsoft, Visigenic, MERANT, and others.

The performance of ODBC drivers can vary. If you are building a large-scale application, you need to profile the different ODBC drivers with the application. The best way to determine the performance is with the ODBC or OCI spy programs. These programs show you the calls that Microsoft Jet database engine makes to the ODBC API. They also show you the calls the Oracle ODBC driver makes against OCI.

Using Server-based Parameter Table

If you are administering an Oracle database that uses Microsoft Access as a front end, you can create a special parameter table in the Oracle database named MSysConf to help you control communication between the Microsoft Access application and the Oracle database. When Microsoft Access first makes a connection to an Oracle database, it checks to see if the MSysConf table is present within the Oracle user schema that you are connecting to. You can use the MSysConf table to prevent storage of user logon information within a linked table that increases the security of the application. You can also use the MSysConf table to optimize the record retrieval characteristics. The following table illustrates the structure of the MSysConf table within Oracle:

Column	Data Type
Config	NUMBER(10)
chValue	VARCHAR2 (255)

Column	Data Type
nValue	NUMBER(10)
Comments	VARCHAR2 (255)

The following table illustrates the Config and nValue column values that you can use to customize the way Microsoft Access interfaces with Oracle:

Config	nValue	Description
101	0	Do not allow the user to store the USERID and PASSWORD in linked tables.
101	1	Allow the user to store the USERID and PASSWORD in linked tables (default).
102	D	Delays D seconds between each retrieval.
103	Ν	Fetches N rows for each retrieval.

It is recommended that you create an MSysConf table in each Oracle database even if you plan on using the defaults. This way you can change the values in the table, rather than remember how to create and name the table at a later time.

Improving Application Startup Performance

You can tune Microsoft Access to speed up the process of establishing an ODBC connection at application startup time. When Microsoft Access opens a connection to an ODBC database, it determines the level of functionality provided by the particular ODBC driver. If you are relying on Oracle to provide full security, you can bypass attempts by Microsoft Access to login to Oracle using the user, group, and password information of Microsoft Access.

The value of the TryJetAuth attribute determines whether login authentication is bypassed. The default value of the TryJetAuth attribute, equal to 1, causes Microsoft Access to attempt connection to the Oracle database using the Microsoft Access login information. You should set the TryJetAuth attribute equal to 0 in order to bypass the Microsoft Access login authentication. This step saves between one and two seconds when making the first connection to Oracle.

In Microsoft Access 97 and Microsoft Access 2000, you must modify the Windows registry using the Registry Editor (regedit). Table 5–1 displays the registry key location depending on the version of Microsoft Access you have installed on the system.

Table 5–1	Registry Key Location
-----------	-----------------------

Microsoft Access Release	Registry Key Location
Microsoft Access 97	HKEY_LOCAL_ MACHINE\Software\Microsoft\Jet\3.5\Engines\ODBC
Microsoft Access 2000, 2002 (XP), and 2003	HKEY_LOCAL_ MACHINE\Software\Microsoft\Jet\4.0\Engines\ODBC

Speeding Up Microsoft Jet database engine Operations

In order to ensure that the Microsoft Access forms and reports operate against the data residing in the Oracle database, SQL Developer generates ODBC link tables in the

Microsoft Access database. These ODBC link tables reference the tables in the Oracle database. For more information about modifying tables, see Modifying the Microsoft Access Database. Using ODBC link tables within a Microsoft Access application incurs a performance penalty. Specifically, although the connection time is faster due to caching of some ODBC data source information within the ODBC link table object, DML operations using ODBC link tables are slower.

The CurrentDB object is used extensively within Microsoft Access VBA code to reference database information. Prior to migration, the CurrentDB object references the local Microsoft Access tables. After SQL Developer has modified the Microsoft Access database, the CurrentDB object references the ODBC link tables.

In order to speed up Microsoft Jet database engine operation with ODBC data sources, it is necessary to minimize the direct use of the ODBC link tables. One way of doing this within the VBA code is to use the Jet Workspace Database object instead of the CurrentDB object. The Database object does not reference the ODBC link tables. Instead, it requires a direct connection to the Oracle tables.

The modifications required within the VBA code are minimal as both the CurrentDB object and the Database object expose the same set of properties and methods.

To replace the CurrentDB object references with Database object references:

1. Create a global variable of type Database. For example:

Global dbOracle As Database

1. During the initialization stage, create the Database object by creating a connection to the Oracle database as follows:

```
Dim dsn As String
Dim uid As String
Dim pwd As String
Dim odbcConnectStr As String
dsn = "ora817"
uid = "system"
pwd = "manager"
' build up the connect string
odbcConnectStr = "ODBC;DSN=" & dsn & ";UID=" & uid & ";PWD=" & pwd
' use Microsoft JET Workspace to make a connection to the Oracle database
Set dbOracle = DBEngine.Workspaces(0).OpenDatabase(dsn,_
```

dbDriverCompleteRequired, False, odbcConnectStr)

1. Replace all references to CurrentDB with a reference to dbOracle.

Note: Since the Database object references the Oracle tables directly, it is important to specify the Oracle table names instead of the Microsoft Access table names when you are performing table operations. The table names can be different between Microsoft Access and Oracle due to the different object naming restrictions imposed by both databases.

You cannot remove the ODBC link tables from Microsoft Access. This is because although the VBA code no longer references the ODBC link tables, the forms and reports within the database still directly reference these ODBC link tables. The effort involved in modifying the forms and reports so that they do not reference the ODBC link tables is considerable. It involves re-coding forms and reports as well as reprogramming all record navigation and manipulation. The Microsoft Jet database engine has not been bypassed as a result of these modifications. Because the Microsoft Jet database engine is still in use, a full table scan is still performed when retrieving records from the Oracle database. For more information about removing the Microsoft Jet database engine bottleneck, see Eliminating the Microsoft Jet Database Engine.

Eliminating the Microsoft Jet Database Engine

The principal reason for the significant performance degradation of a Microsoft Access application using an ODBC data source is the Microsoft Jet database engine. The problem with Microsoft Jet database engine is that it always performs a full table scan when a table is queried. This means that when a Microsoft Access form or report references an Oracle table through an ODBC link the Microsoft Jet database engine must retrieve the entire contents of the table into local memory before it can perform the query. Eliminating Microsoft Jet database engine often results in an application that is faster than the original Microsoft Access application.

The alternative to using the Microsoft Jet database engine is to use ODBCDirect. ODBCDirect uses a Connection object that represents a pure connection to the destination Oracle database. When using ODBCDirect, the Microsoft Jet database engine is not loaded. When using ODBCDirect, all SQL statements are sent unaltered to the Oracle server for manipulation. These SQL statements are evaluated and interpreted on the Oracle server, reducing network traffic significantly. Only the subset of record information queried is sent back over the network to the Microsoft Access application.

Modifying the VBA code to use the ODBCDirect Connection object is not a straightforward procedure. The property and method list of the Connection object is very different to those of the CurrentDB and Database objects. In addition, because the SQL statements are sent over the wire for manipulation by the Oracle server they must be in the correct Oracle syntax. Therefore, you should consider the following:

- Modify all SQL statements within the VBA code to comply with Oracle SQL syntax.
- Change SQL statements containing Microsoft Access specific expressions to Oracle syntax.
- Replace built-in Microsoft Access functions used within a SQL statement with the equivalent Oracle functions.

To replace the CurrentDB or Database object references with the Connection object references:

1. Create a global ODBCDirect Connection object reference as follows:

Global connOracle as Connection

2. Create an ODBCDirect work space as follows:

```
Dim DSN As String
Dim UID As String
Dim PWD AS String
DSN = "ora817"
UID = "system"
PWD = "manager"
```

wsODBC = DBEngine.CreateWorkspace(DSN, UID, PWD, dbUseODBC)

1. Create an ODBCDirect Connection object by connecting to the Oracle database as follows:

Dim ODBCconnectStr AS String
' build up the connect string
ODBCconnectStr = "ODBC;DSN=" & DSN & ";UID=" & UID & ";PWD=" & PWD
' open a connection to the Oracle database
Set connOracle = wsODBC.OpenConnection(DSN, dbDriverCompleteRequired, False,
ODBCconnectStr)

1. When manipulating data in the Oracle database, simply pass the SQL command directly to the Oracle server for processing as follows:

```
Dim sql As String
set sql = "select * from emp where empno > 10"
connOracle.execute sql
```

Qualified and Restricted Queries

You can reduce network traffic by requesting only the columns you need from a table. You should also use the most restrictive qualifications possible to reduce the size of the query result set.

Snapshots versus Dynasets

If possible, use Forward Only Snapshots to work with Oracle data, especially when the result set is small. For larger result sets and for queries that you must update, use a dynaset. Even if you are not going to update data, a dynaset is faster than a snapshot when the result set is large.

Comparing Use of Drop-Down Lists

Microsoft Access tries to minimize the amount of network traffic when it needs to populate a drop-down list option. When a snapshot is used to populate a drop-down list, Microsoft Access uses the same batch fetching of records that it uses to populate a grid or a form. Microsoft Access fetches an initial chunk of data (100 rows), then periodically retrieve sets of 100 rows from the server.

This process works smoothly unless you make an entry that does not match a row already fetched. In this case, Microsoft Access begins fetching records from the server until a match is found or until all records are retrieved. If the returned set is large, this step can be lengthy. It also may cause problems for you within the user interface.

Microsoft Access does not share queries for drop-down lists. A snapshot query is not reusable across multiple list boxes. Instead, Microsoft Access treats each activation of a query independently.

If a drop-down list is short, such as less than 100 records, it is probably sufficient to have Microsoft Access perform its normal operations. If the list is long, you may want to build a synchronized shadow table in Microsoft Access. Store the table information locally in Microsoft Access and periodically synchronize the local table with information from Oracle.

Microsoft Access Error Messages

This appendix provides the complete list of error numbers and error messages returned by the Microsoft Jet database engine. It also indicates the class that each error belongs. This chapter includes the following sections:

- Error Message Classes
- Microsoft Jet Database Engine Error Messages

Error Message Classes

Table A–1 describes the classes that the Microsoft Jet database engine error messages belong:

Class	Description
BTRIEVE	BTRIEVE installable ISAM-specific errors (Microsoft Jet 2.5 and earlier).
DAO	DAO-specific errors.
DBASE	dBASE installable ISAM-specific errors.
DDL	Data Definition Language-specific errors.
EXCEL	Microsoft Excel installable ISAM-specific errors.
EXTENDED	Errors that may have extended error information.
IMEX	Generic import/export errors.
INST ISAM	Generic installable ISAM errors.
INTERNET	Internet-specific errors.
ISAM	Generic Microsoft Jet ISAM errors.
JPM	Microsoft Jet database engine errors related to property management.
MISC	Microsoft Jet database engine errors that don't fit into another category.
PARADOX	Paradox installable ISAM-specific errors.
PARSE	Microsoft Jet database engine expression parsing errors.
QUERY	Microsoft Jet database engine errors related to queries.
REF INTEGRITY	Microsoft Jet database engine errors related to referential integrity.

Table A–1 Error Message Classes

Class	Description
REMOTE	Microsoft Jet database engine errors specific to ODBC.
REPLICATOR	Microsoft Jet database engine errors related to replication.
SECURITY	Microsoft Jet database engine errors related to security.
TEXT	Text installable ISAM-specific errors.
TLV	Table-level validation errors.
UNUSED	Microsoft Jet database engine errors that are no longer used or that have special meaning. Errors that have special meaning are usually translations from other errors and are not generated in the Microsoft Jet database engine code.

Table A–1 (Cont.) Error Message Classes

Microsoft Jet Database Engine Error Messages

Table A–2 lists the Microsoft Jet database engine database engine error messages. An asterisk (*) means that there is no Microsoft Jet error message text for a particular error message. An italicized item between angled brackets, such as *<name>*, represents a placeholder for a value that is given when the error message is displayed.

Error Number	Error Message	Class
2420	Syntax error in number.	PARSE
2421	Syntax error in date.	PARSE
2422	Syntax error in string.	PARSE
2423	Invalid use of '.', '!', or '()'.	PARSE
2424	Unknown name.	PARSE
2425	Unknown function name.	PARSE
2426	Function isn't available in expressions.	PARSE
2427	Object has no value.	PARSE
2428	Invalid arguments used with domain function.	PARSE
2429	In Operator without ().	PARSE
2430	Between operator without And.	PARSE
2431	Syntax error (missing operator).	PARSE
2432	Syntax error (comma).	PARSE
2433	Syntax error.	PARSE
2434	Syntax error (missing operator).	PARSE
2435	Extra).	PARSE
2436	Missing),], or Item.	PARSE
2437	Invalid use of vertical bars.	PARSE
2438	Syntax error.	PARSE
2439	Wrong number of arguments with function.	PARSE
2440	IIf function without ().	PARSE
2442	Invalid use of parentheses.	PARSE
2443	Invalid use of Is operator.	PARSE
2445	Expression too complex.	PARSE
2446	Out of memory during calculation.	PARSE

Table A–2 Microsoft Jet Database Engine Error Messages

Error Number	Error Message	Class
2447	Invalid use of '.', '!', or '()'.	PARSE
2448	Can't set value.	PARSE
3000	Reserved error <i><item></item></i> ; there is no message for this error.	UNUSED
3001	Invalid argument.	MISC
3002	Couldn't start session.	ISAM
3003	Couldn't start transaction; too many transactions already nested.	ISAM
3004*		UNUSED
3005	<i><database name=""></database></i> isn't a valid database name.	ISAM
3006	Database < <i>name</i> > is exclusively locked.	ISAM
3007	Can't open library database < <i>name</i> >.	ISAM
3008	The table < <i>name</i> > is already opened exclusively by another user, or it is already open through the user interface and cannot be manipulated programmatically.	ISAM
3009	You tried to lock table <i><name></name></i> while opening it, but the table can't be locked because it is currently in use. Wait a moment, and then try the operation again.	ISAM
3010	Table <i><name></name></i> already exists.	MISC
3011	The Microsoft Jet database engine could not find the object < <i>name</i> >. Make sure the object exists and that you spell its name and the path name correctly.	MISC
3012	Object < <i>name</i> > already exists.	ISAM
3013	Couldn't rename installable ISAM file.	ISAM
3014	Can't open any more tables.	ISAM
3015	< <i>Index name></i> isn't an index in this table. Look in the Indexes collection of the TableDef object to determine the valid index names.	ISAM
3016	Field won't fit in record.	ISAM
3017	The size of a field is too long.	MISC
3018	Couldn't find field <name>.</name>	MISC
3019	Operation invalid without a current index.	ISAM
3020	You tried to call Update or CancelUpdate or attempted to update a Field in a recordset without first calling AddNew or Edit .	MISC
3021	No current record.	MISC
3022	The changes you requested to the table were not successful because they would create duplicate values in the index, primary key, or relationship. Change the data in the field or fields that contain duplicate data, remove the index, or redefine the index to permit duplicate values and try again.	ISAM
3023	AddNew or Edit already used.	QUERY
3024	Couldn't find file < <i>name</i> >.	MISC
3025	Can't open any more files.	ISAM
3026	Not enough space on disk.	ISAM
3027	Can't update. Database or object is read-only.	MISC
3028	Can't start the application. The workgroup information file is missing or opened exclusively by another user.	ISAM
3029	Not a valid account name or password.	SECURITY

 Table A-2 (Cont.) Microsoft Jet Database Engine Error Messages

Error Number	Error Message	Class
3030	<account name=""> isn't a valid account name.</account>	SECURITY
3031	Not a valid password.	SECURITY
3032	Can't perform this operation.	SECURITY
3033	You don't have the necessary permissions to use the <name> object. Have the system administrator of the person who created this object establish the appropriate permissions for you.</name>	MISC
3034	You tried to commit or roll back a transaction without first using BeginTrans .	ISAM
3035*		
3036	Database has reached maximum size.	ISAM
3037	Can't open any more tables or queries.	MISC
3038*		
3039	Couldn't create index; too many indexes already defined.	ISAM
3040	Disk I/O error during read.	ISAM
3041	Can't open a database created with a previous version of the application.	ISAM
3042	Out of MS-DOS file handles.	ISAM
3043	Disk or network error.	UNUSED
3044	< <i>Path name</i> > isn't a valid path. Make sure that the path name is spelled correctly and that you are connected to the server where the file resides.	ISAM
3045	Couldn't use < <i>file name</i> >; file already in use.	ISAM
3046	Couldn't save; currently locked by another user.	ISAM
3047	Record is too large.	ISAM
3048	Can't open any more databases.	ISAM
3049	Can't open database < <i>name</i> >. It may not be a database that the application recognizes, or the file may be corrupt.	MISC
3050	Couldn't lock file.	ISAM
3051	The Microsoft Jet database engine cannot open the file <i><name></name></i> . It is already opened exclusively by another user, or you need permission to view its data.	MISC
3052	MS-DOS file sharing lock count exceeded. You need to increase the number of locks installed with Share.exe.	ISAM
3053	Too many client tasks.	MISC
3054	Too many MEMO or OLE Object fields.	UNUSED
3055	Not a valid file name.	MISC
3056	Couldn't repair this database.	MISC
3057	Operation not supported on linked tables.	MISC
3058	Index or primary key can't contain a NULL value.	ISAM
3059	Operation canceled by user.	MISC
3060	Wrong data type for parameter <pre>parameter>.</pre>	QUERY
3061	Too few parameters. Expected < <i>number</i> >.	EXTENDED
3062	Duplicate output alias <i><name></name></i> .	EXTENDED
3063	Duplicate output destination <i><field name=""></field></i> .	EXTENDED
3064	Can't open action query < <i>name</i> >.	QUERY
3065	Can't execute a select query.	QUERY

 Table A-2 (Cont.) Microsoft Jet Database Engine Error Messages

Error Number	Error Message	Class
3066	Query must have at least one destination field.	EXTENDED
3067	Query input must contain at least one table or query.	EXTENDED
3068	Not a valid alias name.	QUERY
3069	The action query < <i>name</i> > cannot be used as a row source.	EXTENDED
3070	The Microsoft Jet database engine does not recognize < <i>name></i> as a valid field name or expression.	QUERY
3071	This expression is typed incorrectly, or it is too complex to be evaluated. For example, a numeric expression may contain too many complicated elements. Try simplifying the expression by assigning parts of the expression to variables.	QUERY
3072	<visual basic="" error="" string="">.</visual>	EXTENDED
3073	Operation must use an updateable query.	QUERY
3074	Can't repeat table name < <i>name</i> > in FROM clause.	EXTENDED
3075	<message> in query expression <expression>.</expression></message>	EXTENDED
3076	<message> in criteria expression.</message>	EXTENDED
3077	< <i>Message></i> in expression.	EXTENDED
3078	The Microsoft Jet database engine cannot find the input table or query <i><name></name></i> . Make sure it exists and that its name is spelled correctly.	EXTENDED
3079	The specified field <i><field name=""></field></i> could refer to more than one table listed in the FROM clause of the SQL statement.	EXTENDED
3080	Joined table <name> not listed in FROM clause.</name>	EXTENDED
3081	Can't join more than one table with the same name < <i>name></i> .	EXTENDED
3082	JOIN operation <i><operation></operation></i> refers to a field that isn't in one of the joined tables.	EXTENDED
3083	Can't use internal report query.	QUERY
3084	Can't insert data with action query.	QUERY
3085	Undefined function < <i>name</i> > in expression.	EXTENDED
3086	Couldn't delete from specified tables.	QUERY
3087	Too many expressions in GROUP BY clause.	QUERY
3088	Too many expressions in ORDER BY clause.	QUERY
3089	Too many expressions in DISTINCT clause.	QUERY
3090	Resultant table not allowed to have more than one AutoNumber field.	ISAM
3091	HAVING clause < <i>clause</i> > without grouping or aggregation.	UNUSED
3092	Can't use HAVING clause in TRANSFORM statement.	EXTENDED
3093	ORDER BY clause <clause> conflicts with DISTINCT.</clause>	EXTENDED
3094	ORDER BY clause < <i>clause</i> > conflicts with GROUP BY clause.	EXTENDED
3095	Can't have aggregate function in expression < <i>expression</i> >.	EXTENDED
3096	Can't have aggregate function in WHERE clause < <i>clause</i> >.	EXTENDED
3097	Can't have aggregate function in ORDER BY clause < <i>clause></i> .	EXTENDED
3098	Can't have aggregate function in GROUP BY clause < <i>clause></i> .	EXTENDED

Table A–2 (Cont.) Microsoft Jet Database Engine Error Messages

Error Number	Error Message	Class
3099	Can't have aggregate function in JOIN operation < <i>operation</i> >.	EXTENDED
3100	Can't set field <i><name></name></i> in join key to Null .	EXTENDED
3101	The Microsoft Jet database engine can't find a record in the table <i></i> with key matching field(s) <i><field name=""></field></i> .	EXTENDED
3102	Circular reference caused by <query reference="">.</query>	EXTENDED
3103	Circular reference caused by alias <i><name></name></i> in query definition's SELECT list.	EXTENDED
3104	Can't specify fixed column heading <i><value></value></i> in a crosstab query more than once.	EXTENDED
3105	Missing destination field name in SELECT INTO statement < <i>statement</i> >.	EXTENDED
3106	Missing destination field name in UPDATE statement <i><statement></statement></i> .	EXTENDED
3107	Record(s) can't be added; no insert permission on <i><name></name></i> .	EXTENDED
3108	Record(s) can't be edited; no update permission on < <i>name</i> >.	EXTENDED
3109	Record(s) can't be deleted; no delete permission on < <i>name</i> >.	EXTENDED
3110	Couldn't read definitions; no read definitions permission for table or query <i><name></name></i> .	EXTENDED
3111	Couldn't create; no modify design permission for table or query <i><name></name></i> .	EXTENDED
3112	Record(s) can't be read; no read permission on < <i>name</i> >.	EXTENDED
3113	Can't update < <i>field name>;</i> field not updateable.	UNUSED
3114	Can't include MEMO or OLE Object when you select unique values < <i>statement</i> >.	EXTENDED
3115	Can't have MEMO or OLE Object fields in aggregate argument < <i>statement</i> >.	EXTENDED
3116	Can't have MEMO or OLE Object fields in criteria <statement> for aggregate function.</statement>	EXTENDED
3117	Can't sort on MEMO or OLE Object <clause>.</clause>	EXTENDED
3118	Can't join on MEMO or OLE Object < <i>name</i> >.	EXTENDED
3119	Can't group on MEMO or OLE Object < <i>clause</i> >.	EXTENDED
3120	Can't group on fields selected with '*' .	EXTENDED
3121	Can't group on fields selected with '*'.	EXTENDED
3122	You tried to execute a query that doesn't include the specified expression <i><name></name></i> as part of an aggregate function.	EXTENDED
3123	Can't use '*' in crosstab query.	EXTENDED
3124	Can't input from internal report query < <i>name</i> >.	QUERY
3125	The database engine can't find <i><name></name></i> . Make sure it is a valid parameter or alias name, that it doesn't include characters or punctuation, and that the name isn't too long.	MISC
3126	Invalid bracketing of name < <i>name</i> >.	EXTENDED
3127	The INSERT INTO statement contains the following unknown field name: <i><field name=""></field></i> . Make sure you've typed the name correctly, and try the operation again.	EXTENDED

 Table A-2 (Cont.) Microsoft Jet Database Engine Error Messages

3134Syntax error in INSERT INTO statement.QUERY3135Syntax error in JOIN operation.QUERY3136The LEVEL clause includes a reserved word or argument that is misspelled or missing, or the punctuation is incorrect.QUERY3137Missing semicolon (<i>j</i>) at end of SQL statement.QUERY3138Syntax error in ORDER BY clause.QUERY3139Syntax error in PARAMETER clause.QUERY3140Syntax error in PROCEDURE clause.QUERY3141The SELECT statement includes a reserved word or an argument name that is misspelled or missing, or the punctuation is incorrect.QUERY3142Characters found after end of SQL statement.QUERY3144Syntax error in TRANSFORM statement.QUERY3145Syntax error in WHERE clause.QUERY3146ODBC - call failed.UNUSED3147*UNUSED3148*UNUSED3150*UNUSED3151ODBC - connection to < <i>nume></i> failed.EXTENDED3152*UNUSED3153*UNUSED3154ODBC - couldn't find DLL < <i>nume></i> .REMOTE3155ODBC - insert on a linked table < <i>nume></i> failed.EXTENDED3156ODBC - update on a linked table < <i>nume></i> failed.EXTENDED3157ODBC - update on a linked table < <i>nume></i> failed.EXTENDED3158Couldn't save record; currently locked by another user.INST ISAM3159Not a valid bookmark.MISC3160Table isn't op	Error Number	Error Message	Class
TROCEDURE', SELECT', or 'UPDATE'.Current3130Syntax error in DELFTE statement.QUERY3131Syntax error in GROUP BY clause.QUERY3132Syntax error in HAVING clause.QUERY3133Syntax error in INSERT INTO statement.QUERY3134Syntax error in JOIN operation.QUERY3135Syntax error in JOIN operation.QUERY3136The LEVEL clause includes a reserved word or argument incorrect.QUERY3137Missing semicolon (.) at end of SQL statement.QUERY3138Syntax error in DRDER BY clause.QUERY3139Syntax error in PARAMETER clause.QUERY3140Syntax error in PARAMETER clause.QUERY3141The SELECT statement includes a reserved word or an argument name that is misspelled or missing, or the punctuation is incorrect.QUERY3142Characters found after end of SQL statement.QUERY3143Syntax error in TRANSFORM statement.QUERY3144Syntax error in WHERE clause.QUERY3145Syntax error in WHERE clause.QUERY3146ODBC - call failed.UNUSED3151ODBC - connection to <name> failed.UNUSED3152*UNUSED3153Spote - connection to <name> failed.EXTENDED3154ODBC - couldn't find DLL <name> failed.EXTENDED3155ODBC - couldn't find DLL <name> failed.EXTENDED3156ODBC - couldn't find DLL <name> failed.EXTENDED3157ODBC - cou</name></name></name></name></name>	3128		QUERY
3131Syntax error in FROM clause.QUERY3132Syntax error in GROUP BY clause.QUERY3133Syntax error in HAVING clause.QUERY3134Syntax error in INSERT INTO statement.QUERY3135Syntax error in JON operation.QUERY3136The LEVEL clause includes a reserved word or argument that is misspelled or missing, or the punctuation is incorrect.QUERY3137Missing semicolon () at end of SQL statement.QUERY3138Syntax error in ORDER BY clause.QUERY3140Syntax error in PARAMETER clause.QUERY3141The SELECT statement includes a reserved word or an argument name that is misspelled or missing, or the punctuation is incorrect.QUERY3142Characters found after end of SQL statement.QUERY3143Syntax error in TRANSFORM statement.QUERY3144Syntax error in WHERE clause.QUERY3145Syntax error in WHERE clause.QUERY3146ODBC - call failed.UNUSED31474UNUSED3148*<	3129		QUERY
3132Syntax error in GROUP BY clause.QUERY3133Syntax error in HAVING clause.QUERY3134Syntax error in INSERT INTO statement.QUERY3135Syntax error in JOIN operation.QUERY3136The LEVEL clause includes a reserved word or argument that is missipelled or missing, or the punctuation is incorrect.QUERY3137Missing semicolon () at end of SQL statement.QUERY3138Syntax error in ORDER BY clause.QUERY3140Syntax error in PRACEDUKE clause.QUERY3141The SELECT statement includes a reserved word or an argument name that is misspelled or missing, or the punctuation is incorrect.QUERY3142Characters found after end of SQL statement.QUERY3143Syntax error in TRANSFORM statement.QUERY3144Syntax error in WHERE clause.QUERY3145Syntax error in WHERE clause.QUERY3146ODBC - call failed.UNUSED3147*UNUSED3148*UNUSED3149*UNUSED3149*UNUSED3150*UNUSED3151ODBC - couldn't find DLL <i>«name»</i> .REMOTE3152*UNUSED3153ODBC - couldn't find DLL <i>«name»</i> .REMOTE3154ODBC - couldn't find DLL <i>«name»</i> .REMOTE3155ODBC - couldn't find DLL <i>«name»</i> .REMOTE3156ODBC - couldn't find DLL <i>«name»</i> .REMOTE3157ODBC - couldn't find DLL <i>«name»</i> .	3130	Syntax error in DELETE statement.	QUERY
3133Syntax error in HAVING clause.QUERY3134Syntax error in INSERT INTO statement.QUERY3135Syntax error in JOIN operation.QUERY3136The LEVEL clause includes a reserved word or argument that is misspelled or missing, or the punctuation is incorrect.QUERY3137Missing semicolon (;) at end of SQL statement.QUERY3138Syntax error in ORDER BY clause.QUERY3139Syntax error in PARAMETER clause.QUERY3140Syntax error in PROCEDURE clause.QUERY3141The SELECT statement includes a reserved word or an argument name that is misspelled or missing, or the punctuation is incorrect.QUERY3142Characters found after end of SQL statement.QUERY3143Syntax error in TRANSFORM statement.QUERY3144Syntax error in WHERE clause.QUERY3145Syntax error in WHERE clause.QUERY3146ODBC - call failed.UNUSED3147*UNUSED3151ODBC - connection to <name> failed.UNUSED3152*UNUSED3153*UNUSED3154ODBC - couldn't find DLL <name>.EXTENDED3155ODBC - insert on a linked table <name> failed.EXTENDED3156ODBC - insert on a linked table <name> failed.EXTENDED3157ODBC - update on a linked table <name> failed.EXTENDED3158Couldn't save record; currently locked by another user.INST ISAM3159Not a valid bookmark.MISC<!--</td--><td>3131</td><td>Syntax error in FROM clause.</td><td>QUERY</td></name></name></name></name></name>	3131	Syntax error in FROM clause.	QUERY
3134Syntax error in INSERT INTO statement.QUERY3135Syntax error in JOIN operation.QUERY3136The LEVEL clause includes a reserved word or argument that is misspelled or missing, or the punctuation is incorrect.QUERY3137Missing semicolon (<i>i</i>) at end of SQL statement.QUERY3138Syntax error in ORDER BY clause.QUERY3139Syntax error in PARAMETER clause.QUERY3140Syntax error in PROCEDURE clause.QUERY3141The SELECT statement includes a reserved word or an argument name that is misspelled or missing, or the punctuation is incorrect.QUERY3142Characters found after end of SQL statement.QUERY3144Syntax error in UPDATE statement.QUERY3145Syntax error in UPDATE statement.QUERY3146ODBC - call failed.UNUSED3147*UNUSED3148*UNUSED3150*UNUSED3151ODBC - connection to <name> failed.EXTENDED3152*UNUSED3153*UNUSED3154ODBC - couldn't find DLL <name> failed.EXTENDED3155ODBC - insert on a linked table <name> failed.EXTENDED3156ODBC - update on a linked table <name> failed.EXTENDED3157ODBC - update on a linked table <name> failed.EXTENDED3158Couldn't save record; currently locked by another user.INST ISAM3159Not a valid bookmark.MISC3160Table isn't op</name></name></name></name></name>	3132	Syntax error in GROUP BY clause.	QUERY
3135Syntax error in JOIN operation.QUERY3136The LEVEL clause includes a reserved word or argument that is misspelled or missing, or the punctuation is incorrect.QUERY3137Missing semicolon (<i>i</i>) at end of SQL statement.QUERY3138Syntax error in ORDER BY clause.QUERY3139Syntax error in PARAMETER clause.QUERY3140Syntax error in PROCEDURE clause.QUERY3141The SELECT statement includes a reserved word or an argument name that is misspelled or missing, or the punctuation is incorrect.QUERY3142Characters found after end of SQL statement.QUERY3143Syntax error in UPDATE statement.QUERY3144Syntax error in WHERE clause.QUERY3145Syntax error in WHERE clause.QUERY3146ODBC - call failed.UNUSED3147*UNUSED3148*UNUSED3150*UNUSED3151ODBC - connection to < <i>name></i> failed.EXTENDED3152*UNUSED3153*UNUSED3154ODBC - couldn't find DLL < <i>name></i> .REMOTE3155ODBC - insert on a linked table < <i>name></i> failed.EXTENDED3156ODBC - delete on a linked table < <i>name></i> failed.EXTENDED3157ODBC - update on a linked table < <i>name></i> failed.EXTENDED3158Couldn't save record; currently locked by another user.INST ISAM3159Not a valid bookmark.MISC3160Table isn't open.	3133	Syntax error in HAVING clause.	QUERY
3136The LEVEL clause includes a reserved word or argument incorrect.QUERY that is misspelled or missing, or the punctuation is incorrect.QUERY3137Missing semicolon (;) at end of SQL statement.QUERY3138Syntax error in ORDER BY clause.QUERY3140Syntax error in PARAMETER clause.QUERY3141The SELECT statement includes a reserved word or an argument name that is misspelled or missing, or the punctuation is incorrect.QUERY3142Characters found after end of SQL statement.QUERY3143Syntax error in TRANSFORM statement.QUERY3144Syntax error in UPDATE statement.QUERY3145Syntax error in UPDATE statement.QUERY3146ODBC - call failed.UNUSED3147*UNUSED3150*UNUSED3151ODBC - connection to <name> failed.EXTENDED3152*UNUSED3153*UNUSED3154ODBC - couldn't find DLL <name>.REMOTE3155ODBC - insert on a linked table <name> failed.EXTENDED3156ODBC - delete on a linked table <name> failed.EXTENDED3157ODBC - update on a linked table <name> failed.EXTENDED3158Couldn't fave record; currently locked by another user.INST ISAM3159Not a valid bookmark.MISC3160Table isn't open.INST ISAM3161Couldn't decrypt file.INST ISAM3162You tried to assign the Null value to a variable that isn'ta<b< td=""><td>3134</td><td>Syntax error in INSERT INTO statement.</td><td>QUERY</td></b<></name></name></name></name></name>	3134	Syntax error in INSERT INTO statement.	QUERY
that is misspelled or missing, or the punctuation is incorrect.QUERY3137Missing semicolon (;) at end of SQL statement.QUERY3138Syntax error in ORDER BY clause.QUERY3140Syntax error in PROCEDURE clause.QUERY3141The SELECT statement includes a reserved word or an argument name that is misspelled or missing, or the punctuation is incorrect.QUERY3142Characters found after end of SQL statement.QUERY3143Syntax error in TRANSFORM statement.QUERY3144Syntax error in UPDATE statement.QUERY3145Syntax error in WHERE clause.QUERY3146ODBC - call failed.UNUSED3147*UNUSED3148*UNUSED3150*UNUSED3151ODBC - connection to <name> failed.EXTENDED3152*UNUSED3153*1UNUSED3154ODBC - couldn't find DLL <name>.REMOTE3155ODBC - insert on a linked table <name> failed.EXTENDED3156CoURC - delete on a linked table <name> failed.EXTENDED3157ODBC - update on a linked table <name> failed.EXTENDED3158Couldn't save record; currently locked by another user.INST ISAM3160Table isn't open.INST ISAM3161Couldn't decrypt file.INST ISAM3162You tried to assign the Null value to a variable that isn't a MISCMISC</name></name></name></name></name>	3135	Syntax error in JOIN operation.	QUERY
3138Syntax error in ORDER BY clause.QUERY3139Syntax error in PARAMETER clause.QUERY3140Syntax error in PROCEDURE clause.QUERY3141The SELECT statement includes a reserved word or an argument name that is misspelled or missing, or the punctuation is incorrect.QUERY3142Characters found after end of SQL statement.QUERY3143Syntax error in TRANSFORM statement.QUERY3144Syntax error in UPDATE statement.QUERY3145Syntax error in UPDATE statement.QUERY3146ODBC - call failed.UNUSED3147*UNUSED3148*UNUSED3149*UNUSED3150*UNUSED3151ODBC - connection to < <i>name></i> failed.EXTENDED3152*UNUSED3153*UNUSED3154ODBC - couldn't find DLL < <i>name></i> .REMOTE3155ODBC - insert on a linked table < <i>name></i> failed.EXTENDED3156ODBC - update on a linked table < <i>name></i> failed.EXTENDED3157ODBC - update on a linked table < <i>name></i> failed.EXTENDED3158Couldn't save record; currently locked by another user.INST ISAM3159Not a valid bookmark.MISC3160Table isn't open.INST ISAM3161Couldn't decrypt file.INST ISAM3162You tried to assign the Null value to a variable that isn't a Variant data type.3163The field is nor small to accept the amount of data you	3136	that is misspelled or missing, or the punctuation is	QUERY
3139yrax error in PARAMETER clause.QUERY3140Syntax error in PROCEDURE clause.QUERY3141The SELECT statement includes a reserved word or an argument name that is misspelled or missing, or the punctuation is incorrect.QUERY3142Characters found after end of SQL statement.QUERY3143Syntax error in TRANSFORM statement.QUERY3144Syntax error in UPDATE statement.QUERY3145Syntax error in WHERE clause.QUERY3146ODBC - call failed.UNUSED3147*UNUSED3148*UNUSED3150*UNUSED3151ODBC - connection to <name> failed.EXTENDED3152*UNUSED3153*UNUSED3154ODBC - couldn't find DLL <name>.REMOTE3155ODBC - couldn't find DLL <name> failed.EXTENDED3156ODBC - couldn't find DLL <name> failed.EXTENDED3157ODBC - update on a linked table <name> failed.EXTENDED3158Couldn't save record; currently locked by another user.INST ISAM3159Not a valid bookmark.MISC3160Table isn't open.INST ISAM3161Couldn't decrypt file.INST ISAM3162You tried to assign the Null value to a variable that isn't a attempted to add. Try inserting or pasting less data.MISC</name></name></name></name></name>	3137	Missing semicolon (;) at end of SQL statement.	QUERY
3140Syntax error in PROCEDURE clause.QUERY3141The SELECT statement includes a reserved word or an argument name that is misspelled or missing, or the punctuation is incorrect.QUERY3142Characters found after end of SQL statement.QUERY3143Syntax error in TRANSFORM statement.QUERY3144Syntax error in UPDATE statement.QUERY3145Syntax error in WHERE clause.QUERY3146ODBC - call failed.UNUSED3147*UNUSED3148*UNUSED3150*UNUSED3151ODBC - connection to < <i>name></i> failed.EXTENDED3152*UNUSED3153*UNUSED3154ODBC - couldn't find DLL < <i>name></i> .REMOTE3155ODBC - couldn't find DLL < <i>name></i> failed.EXTENDED3156ODBC - couldn't find DLL < <i>name></i> failed.EXTENDED3157ODBC - update on a linked table < <i>name></i> failed.EXTENDED3158Couldn't save record; currently locked by another user.INST ISAM3160Table isn't open.INST ISAM3161Couldn't decrypt file.INST ISAM3162You tried to assign the Null value to a variable that isn't a Variant data type.MISC3164The field is to os small to accept the amount of data you attempted to add. Try inserting or pasting less data.MISC	3138	Syntax error in ORDER BY clause.	QUERY
3141The SELECT statement includes a reserved word or an argument name that is misspelled or missing, or the punctuation is incorrect.QUERY3142Characters found after end of SQL statement.QUERY3143Syntax error in TRANSFORM statement.QUERY3144Syntax error in UPDATE statement.QUERY3145Syntax error in WHERE clause.QUERY3146ODBC - call failed.UNUSED3147*UNUSED3148*UNUSED3149*UNUSED3150*UNUSED3151ODBC - connection to < <i>name></i> failed.EXTENDED3152*UNUSED3153*UNUSED3154ODBC - couldn't find DLL < <i>name></i> .REMOTE3155ODBC - insert on a linked table < <i>name></i> failed.EXTENDED3156ODBC - update on a linked table < <i>name></i> failed.EXTENDED3157ODBC - update on a linked table < <i>name></i> failed.EXTENDED3158Couldn't save record; currently locked by another user.INST ISAM3160Table isn't open.INST ISAM3161Couldn't decrypt file.INST ISAM3162You tried to assign the Null value to a variable that isn't a attempted to add. Try inserting or pasting less data.MISC	3139	Syntax error in PARAMETER clause.	QUERY
argument name that is misspelled or missing, or the punctuation is incorrect.Currect3142Characters found after end of SQL statement.QUERY3143Syntax error in TRANSFORM statement.QUERY3144Syntax error in UPDATE statement.QUERY3145Syntax error in WHERE clause.QUERY3146ODBC - call failed.UNUSED3147*UNUSED3148*UNUSED3149*UNUSED3150*UNUSED3151ODBC - connection to < <i>name></i> failed.EXTENDED3152*UNUSED3153*UNUSED3154ODBC - couldn't find DLL < <i>name></i> .REMOTE3155ODBC - insert on a linked table < <i>name></i> failed.EXTENDED3156ODBC - update on a linked table < <i>name></i> failed.EXTENDED3157ODBC - update on a linked table < <i>name></i> failed.EXTENDED3158Couldn't save record; currently locked by another user.INST ISAM3160Table isn't open.INST ISAM3161Couldn't decrypt file.INST ISAM3162You tried to assign the Null value to a variable that isn't a Variant data type.MISC3164The field is too small to accept the amount of data you attempted to add. Try inserting or pasting less data.MISC	3140	Syntax error in PROCEDURE clause.	QUERY
3143Syntax error in TRANSFORM statement.QUERY3144Syntax error in UPDATE statement.QUERY3145Syntax error in WHERE clause.QUERY3146ODBC - call failed.UNUSED3147*UNUSED3148*UNUSED3149*UNUSED3150*UNUSED3151ODBC - connection to <name> failed.EXTENDED3152*UNUSED3153*UNUSED3154ODBC - couldn't find DLL <name>.REMOTE3155ODBC - insert on a linked table <name> failed.EXTENDED3156ODBC - update on a linked table <name> failed.EXTENDED3157ODBC - update on a linked table <name> failed.EXTENDED3158Couldn't save record; currently locked by another user.INST ISAM3160Table isn't open.INST ISAM3161Couldn't decrypt file.INST ISAM3162You tried to assign the Null value to a variable that isn't a Variant data type.MISC3163The field is to osmall to accept the amount of data you attempted to add. Try inserting or pasting less data.MISC</name></name></name></name></name>	3141	argument name that is misspelled or missing, or the	QUERY
3144Syntax error in UPDATE statement.QUERY3145Syntax error in WHERE clause.QUERY3146ODBC - call failed.UNUSED3147*UNUSED3148*UNUSED3149*UNUSED3150*UNUSED3151ODBC - connection to < <i>name></i> failed.EXTENDED3152*UNUSED3153*UNUSED3154ODBC - couldn't find DLL < <i>name></i> .REMOTE3155ODBC - insert on a linked table < <i>name></i> failed.EXTENDED3157ODBC - delete on a linked table < <i>name></i> failed.EXTENDED3158Couldn't save record; currently locked by another user.INST ISAM3160Table isn't open.INST ISAM3161Couldn't decrypt file.INST ISAM3162You tried to assign the Null value to a variable that isn't a Variant data type.MISC3163The field is to osmall to accept the amount of data you attempted to add. Try inserting or pasting less data.MISC	3142	Characters found after end of SQL statement.	QUERY
3145Syntax error in WHERE clause.QUERY3146ODBC - call failed.UNUSED3147*UNUSED3148*UNUSED3149*UNUSED3150*UNUSED3151ODBC - connection to < <i>name></i> failed.EXTENDED3152*UNUSED3153*UNUSED3154ODBC - connection to < <i>name></i> failed.EXTENDED3155ODBC - connection to < <i>name></i> failed.EXTENDED3156ODBC - couldn't find DLL < <i>name></i> .REMOTE3157ODBC - lisert on a linked table < <i>name></i> failed.EXTENDED3158Couldn't save record; currently locked by another user.INST ISAM3160Table isn't open.INST ISAM3161Couldn't decrypt file.INST ISAM3162You tried to assign the Null value to a variable that isn't a Variant data type.MISC3163The field is too small to accept the amount of data you attempted to add. Try inserting or pasting less data.MISC	3143	Syntax error in TRANSFORM statement.	QUERY
NumberODBC - call failed.UNUSED3147*UNUSED3148*UNUSED3149*UNUSED3150*UNUSED3151ODBC - connection to < <i>name></i> failed.EXTENDED3152*UNUSED3153*UNUSED3154ODBC - couldn't find DLL < <i>name></i> .REMOTE3155ODBC - couldn't find DLL < <i>name></i> .EXTENDED3156ODBC - insert on a linked table < <i>name></i> failed.EXTENDED3157ODBC - delete on a linked table < <i>name></i> failed.EXTENDED3158Couldn't save record; currently locked by another user.INST ISAM3160Table isn't open.INST ISAM3161Couldn't decrypt file.INST ISAM3162You tried to assign the Null value to a variable that isn't a Ariant data type.MISC3163The field is too small to accept the amount of data you attempted to add. Try inserting or pasting less data.MISC	3144	Syntax error in UPDATE statement.	QUERY
3147*UNUSED3148*UNUSED3149*UNUSED3149*UNUSED3150*UNUSED3151ODBC - connection to < <i>name></i> failed.EXTENDED3152*UNUSED3153*UNUSED3154ODBC - couldn't find DLL < <i>name></i> .REMOTE3155ODBC - insert on a linked table < <i>name></i> failed.EXTENDED3156ODBC - insert on a linked table < <i>name></i> failed.EXTENDED3157ODBC - update on a linked table < <i>name></i> failed.EXTENDED3158Couldn't save record; currently locked by another user.INST ISAM3160Table isn't open.INST ISAM3161Couldn't decrypt file.INST ISAM3162Not a valid bookmark.MISC3163The field is too small to accept the amount of data you attempted to add. Try inserting or pasting less data.MISC3164The field can't be updated because another user orMISC	3145	Syntax error in WHERE clause.	QUERY
3148*UNUSED3149*UNUSED3150*UNUSED3151ODBC - connection to < <i>name></i> failed.EXTENDED3152*UNUSED3153*UNUSED3154ODBC - couldn't find DLL < <i>name></i> .REMOTE3155ODBC - couldn't find DLL < <i>name></i> .REMOTE3156ODBC - insert on a linked table < <i>name></i> failed.EXTENDED3157ODBC - delete on a linked table < <i>name></i> failed.EXTENDED3158Couldn't save record; currently locked by another user.INST ISAM3160Table isn't open.INST ISAM3161Couldn't decrypt file.INST ISAM3162You tried to assign the Null value to a variable that isn't a Variant data type.MISC3164The field can't be updated because another user orMISC	3146	ODBC - call failed.	UNUSED
3149*UNUSED3149*UNUSED3150*UNUSED3151ODBC - connection to <name> failed.EXTENDED3152*UNUSED3153*UNUSED3154ODBC - couldn't find DLL <name>.REMOTE3155ODBC - insert on a linked table <name> failed.EXTENDED3156ODBC - delete on a linked table <name> failed.EXTENDED3157ODBC - update on a linked table <name> failed.EXTENDED3158Couldn't save record; currently locked by another user.INST ISAM3160Table isn't open.INST ISAM3161Couldn't decrypt file.INST ISAM3162You tried to assign the Null value to a variable that isn't a Variant data type.MISC3163The field is too small to accept the amount of data you attempted to add. Try inserting or pasting less data.MISC3164The field can't be updated because another user orMISC</name></name></name></name></name>	3147	*	UNUSED
3159*UNUSED3150*UNUSED3151ODBC - connection to <name> failed.EXTENDED3152*UNUSED3153*UNUSED3154ODBC - couldn't find DLL <name>.REMOTE3155ODBC - insert on a linked table <name> failed.EXTENDED3156ODBC - delete on a linked table <name> failed.EXTENDED3157ODBC - update on a linked table <name> failed.EXTENDED3158Couldn't save record; currently locked by another user.INST ISAM3160Table isn't open.INST ISAM3161Couldn't decrypt file.INST ISAM3162You tried to assign the Null value to a variable that isn't a Variant data type.MISC3163The field is too small to accept the amount of data you attempted to add. Try inserting or pasting less data.MISC</name></name></name></name></name>	3148	*	UNUSED
3150ODBC - connection to <name> failed.EXTENDED3151ODBC - connection to <name> failed.EXTENDED3152*UNUSED3153*UNUSED3154ODBC - couldn't find DLL <name>.REMOTE3155ODBC - insert on a linked table <name> failed.EXTENDED3156ODBC - delete on a linked table <name> failed.EXTENDED3157ODBC - update on a linked table <name> failed.EXTENDED3158Couldn't save record; currently locked by another user.INST ISAM3160Table isn't open.INST ISAM3161Couldn't decrypt file.INST ISAM3162You tried to assign the Null value to a variable that isn't a Variant data type.MISC3163The field is too small to accept the amount of data you attempted to add. Try inserting or pasting less data.MISC</name></name></name></name></name></name>	3149	*	UNUSED
3152*UNUSED3153*UNUSED3154ODBC - couldn't find DLL < <i>name></i> .REMOTE3155ODBC - insert on a linked table < <i>name></i> failed.EXTENDED3156ODBC - delete on a linked table < <i>name></i> failed.EXTENDED3157ODBC - update on a linked table < <i>name></i> failed.EXTENDED3158Couldn't save record; currently locked by another user.INST ISAM3159Not a valid bookmark.MISC3160Table isn't open.INST ISAM3161Couldn't decrypt file.INST ISAM3162You tried to assign the Null value to a variable that isn't a Variant data type.MISC3163The field is too small to accept the amount of data you attempted to add. Try inserting or pasting less data.MISC	3150	*	UNUSED
3153*UNUSED3154ODBC - couldn't find DLL < <i>name></i> .REMOTE3155ODBC - insert on a linked table < <i>name></i> failed.EXTENDED3156ODBC - delete on a linked table < <i>name></i> failed.EXTENDED3157ODBC - update on a linked table < <i>name></i> failed.EXTENDED3158Couldn't save record; currently locked by another user.INST ISAM3159Not a valid bookmark.MISC3160Table isn't open.INST ISAM3161Couldn't decrypt file.INST ISAM3162You tried to assign the Null value to a variable that isn't a Attempted to add. Try inserting or pasting less data.MISC3164The field can't be updated because another user orMISC	3151	ODBC - connection to < <i>name</i> > failed.	EXTENDED
3153ODBC - couldn't find DLL <name>.REMOTE3154ODBC - insert on a linked table <name> failed.EXTENDED3155ODBC - delete on a linked table <name> failed.EXTENDED3156ODBC - update on a linked table <name> failed.EXTENDED3157ODBC - update on a linked table <name> failed.EXTENDED3158Couldn't save record; currently locked by another user.INST ISAM3159Not a valid bookmark.MISC3160Table isn't open.INST ISAM3161Couldn't decrypt file.INST ISAM3162You tried to assign the Null value to a variable that isn't a Variant data type.MISC3163The field is too small to accept the amount of data you attempted to add. Try inserting or pasting less data.MISC3164The field can't be updated because another user orMISC</name></name></name></name></name>	3152	*	UNUSED
3155ODBC - insert on a linked table <name> failed.EXTENDED3156ODBC - delete on a linked table <name> failed.EXTENDED3157ODBC - update on a linked table <name> failed.EXTENDED3158Couldn't save record; currently locked by another user.INST ISAM3159Not a valid bookmark.MISC3160Table isn't open.INST ISAM3161Couldn't decrypt file.INST ISAM3162You tried to assign the Null value to a variable that isn't a Variant data type.MISC3163The field is too small to accept the amount of data you attempted to add. Try inserting or pasting less data.MISC3164The field can't be updated because another user orMISC</name></name></name>	3153	*	UNUSED
3156ODBC - delete on a linked table <name> failed.EXTENDED3157ODBC - update on a linked table <name> failed.EXTENDED3158Couldn't save record; currently locked by another user.INST ISAM3159Not a valid bookmark.MISC3160Table isn't open.INST ISAM3161Couldn't decrypt file.INST ISAM3162You tried to assign the Null value to a variable that isn't a Variant data type.MISC3163The field is too small to accept the amount of data you attempted to add. Try inserting or pasting less data.MISC3164The field can't be updated because another user orMISC</name></name>	3154	ODBC - couldn't find DLL < <i>name</i> >.	REMOTE
3157ODBC - update on a linked table <name> failed.EXTENDED3158Couldn't save record; currently locked by another user.INST ISAM3159Not a valid bookmark.MISC3160Table isn't open.INST ISAM3161Couldn't decrypt file.INST ISAM3162You tried to assign the Null value to a variable that isn't a Variant data type.MISC3163The field is too small to accept the amount of data you attempted to add. Try inserting or pasting less data.MISC3164The field can't be updated because another user orMISC</name>	3155	ODBC - insert on a linked table < <i>name</i> > failed.	EXTENDED
3158Couldn't save record; currently locked by another user.INST ISAM3159Not a valid bookmark.MISC3160Table isn't open.INST ISAM3161Couldn't decrypt file.INST ISAM3162You tried to assign the Null value to a variable that isn't a Variant data type.MISC3163The field is too small to accept the amount of data you attempted to add. Try inserting or pasting less data.MISC3164The field can't be updated because another user orMISC	3156	ODBC - delete on a linked table < <i>name</i> > failed.	EXTENDED
3159Not a valid bookmark.MISC3160Table isn't open.INST ISAM3161Couldn't decrypt file.INST ISAM3162You tried to assign the Null value to a variable that isn't a Variant data type.MISC3163The field is too small to accept the amount of data you attempted to add. Try inserting or pasting less data.MISC3164The field can't be updated because another user orMISC	3157	ODBC - update on a linked table < <i>name</i> > failed.	EXTENDED
3160Table isn't open.INST ISAM3161Couldn't decrypt file.INST ISAM3162You tried to assign the Null value to a variable that isn't a Variant data type.MISC3163The field is too small to accept the amount of data you attempted to add. Try inserting or pasting less data.MISC3164The field can't be updated because another user orMISC	3158	Couldn't save record; currently locked by another user.	INST ISAM
3161Couldn't decrypt file.INST ISAM3162You tried to assign the Null value to a variable that isn't a Variant data type.MISC3163The field is too small to accept the amount of data you attempted to add. Try inserting or pasting less data.MISC3164The field can't be updated because another user orMISC	3159	Not a valid bookmark.	MISC
3162 You tried to assign the Null value to a variable that isn't a MISC 3163 The field is too small to accept the amount of data you attempted to add. Try inserting or pasting less data. 3164 The field can't be updated because another user or MISC	3160	Table isn't open.	INST ISAM
Variant data type.3163The field is too small to accept the amount of data you attempted to add. Try inserting or pasting less data.MISC3164The field can't be updated because another user or MISCMISC	3161	Couldn't decrypt file.	INST ISAM
attempted to add. Try inserting or pasting less data.3164The field can't be updated because another user orMISC	3162		MISC
	3163		MISC
	3164		MISC

 Table A-2 (Cont.) Microsoft Jet Database Engine Error Messages

Error Number	Error Message	Class
3165	Couldn't open .inf file.	DBASE
3166	Cannot locate the requested Xbase memo file.	DBASE
3167	Record is deleted.	MISC
3168	Invalid .inf file.	DBASE
3169	The Microsoft Jet database engine could not execute the SQL statement because it contains a field that has an invalid data type.	QUERY
3170	Couldn't find installable ISAM.	UNUSED
3171	Couldn't find network path or user name.	PARADOX
3172	Couldn't open Paradox.net.	UNUSED
3173	Couldn't open table 'MSysAccounts' in the workgroup information file.	SECURITY
3174	Couldn't open table 'MSysGroups' in the workgroup information file.	SECURITY
3175	Date is out of range or is in an invalid format.	INST ISAM
3176	Couldn't open file <i><name></name></i> .	IMEX
3177	Not a valid table name.	IMEX
3178	*	
3179	Encountered unexpected end of file.	IMEX
3180	Couldn't write to file <i><name></name></i> .	IMEX
3181	Invalid range.	IMEX
3182	Invalid file format.	IMEX
3183	Not enough space on temporary disk.	ISAM
3184	Couldn't execute query; couldn't find linked table.	EXTENDED
3185	SELECT INTO on a remote database tried to produce too many fields.	EXTENDED
3186	Couldn't save; currently locked by user <i><name></name></i> on machine <i><name></name></i> .	EXTENDED
3187	Couldn't read; currently locked by user <i><name></name></i> on machine <i><name></name></i> .	EXTENDED
3188	Couldn't update; currently locked by another session on this machine.	ISAM
3189	Table < <i>name</i> > is exclusively locked by user < <i>name</i> > on machine < <i>name</i> >.	UNUSED
3190	Too many fields defined.	ISAM
3191	Can't define field more than once.	ISAM
3192	Couldn't find output table < <i>name</i> >.	EXTENDED
3193	(unknown).	UNUSED
3194	(unknown).	UNUSED
3195	(expression).	UNUSED
3196	The database <i><name></name></i> is already in use by another person or process. When the database is available, try the operation again.	ISAM
3197	The Microsoft Jet database engine stopped the process because you and another user are attempting to change the same data at the same time.	MISC
3198	Couldn't start session. Too many sessions already active.	ISAM
	-	

 Table A-2 (Cont.) Microsoft Jet Database Engine Error Messages

Error Number	Error Message	Class
199	Couldn't find reference.	REF INTEGRITY
200	The record cannot be deleted or changed because table < <i>name</i> > includes related records.	EXTENDED
3201	You can't add or change a record because a related record is required in table <i><name></name></i> .	EXTENDED
3202	Couldn't save; currently locked by another user.	ISAM
203	Subqueries cannot be used in the expression < <i>expression</i> >.	EXTENDED
3204	Database already exists.	ISAM
3205	Too many crosstab column headers <value>.</value>	EXTENDED
3206	Can't create a relationship between a field and itself.	REF INTEGRITY
3207	Operation not supported on a Paradox table with no primary key.	PARADOX
3208	Invalid deleted setting in the Xbase key of the Windows registry.	DBASE
3209	*	UNUSED
3210	The connection string is too long.	QUERY
3211	The database engine couldn't lock table <i><name></name></i> because it's already in use by another person or process.	EXTENDED
3212	Couldn't lock table <i><name></name></i> ; currently in use by user <i><name></name></i> on machine <i><name></name></i> .	UNUSED
3213	Invalid Date setting in the Xbase key of the Windows registry.	DBASE
3214	Invalid Mark setting in the Xbase key of the Windows registry.	DBASE
3215	Too many Btrieve tasks.	BTRIEVE
216	Parameter < <i>name</i> > specified where a table name is required.	EXTENDED
3217	Parameter < <i>name</i> > specified where a database name is required.	EXTENDED
3218	Couldn't update; currently locked.	ISAM
3219	Invalid operation.	MISC
3220	Incorrect collating sequence.	PARADOX
3221	Invalid settings in the Btrieve key of the Windows registry.	BTRIEVE
3222	Query can't contain a Database parameter.	QUERY
3223	< <i>Parameter name</i> > is invalid because it is too long or contains invalid characters.	EXTENDED
3224	Can't read Btrieve data dictionary.	BTRIEVE
3225	Encountered a record locking deadlock while performing a Btrieve operation.	BTRIEVE
3226	Errors encountered while using the Btrieve DLL.	BTRIEVE
3227	Invalid Century setting in the Xbase key of the Windows registry.	DBASE
3228	Invalid Collating Sequence setting in the Paradox key of the Windows registry.	PARADOX
3229	Btrieve - can't change field.	BTRIEVE
3230	Out-of-date Paradox lock file.	PARADOX

 Table A-2 (Cont.) Microsoft Jet Database Engine Error Messages

Error Number	Error Message	Class
3232	ODBC - couldn't create table.	REMOTE
3233	*	UNUSED
3234	ODBC - remote query timeout expired.	REMOTE
3235	ODBC - data type not supported on server.	REMOTE
3236	*	UNUSED
3237	*	UNUSED
3238	ODBC - data out of range.	REMOTE
3239	Too many active users.	ISAM
3240	Btrieve - missing Btrieve engine.	BTRIEVE
3241	Btrieve - out of resources.	BTRIEVE
3242	Invalid reference in SELECT statement.	EXTENDED
3243	None of the import field names match fields in the appended table.	IMEX
3244	Can't import password-protected spreadsheet.	IMEX
3245	Couldn't parse field names from the first row of the import table.	IMEX
3246	Operation not supported in transactions.	MISC
3247	ODBC - linked table definition has changed.	REMOTE
3248	Invalid NetworkAccess setting in the Windows registry.	INST ISAM
3249	Invalid PageTimeout setting in the Windows registry.	INST ISAM
3250	Couldn't build key.	ISAM
3251	Operation is not supported for this type of object.	MISC
3252	Can't open a form whose underlying query contains a user-defined function that attempts to set or get the form's RecordsetClone property.	MISC
3253	*	UNUSED
3254	ODBC - can't lock all records.	REMOTE
3255	*	UNUSED
3256	Index file not found.	DBASE
3257	Syntax error in WITH OWNERACCESS OPTION declaration.	QUERY
3258	The SQL statement couldn't be executed because it contains ambiguous outer joins. To force one of the joins to be performed first, create a separate query that performs the first join and then include that query in the SQL statement.	QUERY
3259	Invalid field data type.	MISC
3260	Couldn't update; currently locked by user <i><name></name></i> on machine <i><name></name></i> .	EXTENDED
3261	Table <i><name></name></i> is exclusively locked by user <i><name></name></i> on machine <i><name></name></i> .	EXTENDED
3262	Couldn't lock table <i><name></name></i> ; currently in use by user <i><name></name></i> on machine <i><name></name></i> .	EXTENDED
3263	Invalid database object.	MISC
3264	No field defined - cannot append TableDef or Index.	DAO
3265	Item not found in this collection.	DAO

 Table A-2 (Cont.) Microsoft Jet Database Engine Error Messages

Error Number	Error Message	Class
3266	Can't append a Field that is already a part of a Fields collection.	DAO
3267	Property can be set only when the Field is part of a Recordset object's Fields collection.	DAO
3268	Can't set this property once the object is part of a collection.	DAO
3269	Can't append an Index that is already part of an Indexes collection.	DAO
3270	Property not found.	DAO
3271	Invalid property value.	DAO
3272	Object isn't a collection.	DAO
3273	Method not applicable for this object.	DAO
3274	External table isn't in the expected format.	INST ISAM
3275	Unexpected error from the external database driver <i><error< i=""> <i>number></i>.</error<></i>	INST ISAM
3276	Invalid database object reference.	MISC
3277	Can't have more than 10 fields in an index.	ISAM
3278	The Microsoft Jet database engine has not been initialized.	MISC
3279	The Microsoft Jet database engine has already been initialized.	MISC
3280	Can't delete a field that is part of an index or is need by the system.	ISAM
3281	Can't delete this index or table. It is either the current index or is used in a relationship.	ISAM
3282	Operation is not supported on a table that contains data.	ISAM
3283	Primary key already exists.	ISAM
3284	Index already exists.	ISAM
3285	Invalid index definition.	ISAM
3286	Format of memo file doesn't match specified external database format.	INST ISAM
3287	Can't create index on the given field.	ISAM
3288	Paradox index is not primary.	PARADOX
3289	Syntax error in CONSTRAINT clause.	DDL
3290	Syntax error in CREATE TABLE statement.	DDL
3291	Syntax error in CREATE INDEX statement.	DDL
3292	Syntax error in field definition.	DDL
3293	Syntax error in ALTER TABLE statement.	DDL
3294	Syntax error in DROP INDEX statement.	DDL
3295	Syntax error in DROP TABLE or DROP INDEX.	DDL
3296	Join expression not supported.	MISC
3297	Couldn't import table or query. No records found, or all records contain errors.	IMEX
3298	There are several tables with than name. Please specify owner in the format 'owner.table'.	REMOTE
3299	ODBC Specification Conformance Error <i><message></message></i> . Report this error to the developer of the application.	UNUSED
3300	Can't create a relationship.	REF INTEGRITY

 Table A-2 (Cont.) Microsoft Jet Database Engine Error Messages

Error Message	Class
Can't perform this operation; features in this version are not available in databases with older formats.	MISC
Can't change a rule while the rules for this table are in use.	TLV
Can't delete this field. It's part of one or more relationships.	REF INTEGRITY
You must enter a personal identifier (PID) consisting of at least four and no more than 20 characters and digits.	SECURITY
Invalid connection string in pass-through query.	REMOTE
You've written a subquery that can return more than one field without using the EXISTS reserved word in the main query's FROM clause. Revise the SELECT statement of the subquery to request only one field.	QUERY
The number of columns in the two selected tables or queries of a union query don't match.	QUERY
Invalid TOP argument in select query.	EXTENDED
Property setting can't be larger than 2K.	JPM
This property isn't supported for external data sources for databases created with a previous version of Microsoft Jet.	JPM
Property specified already exists.	JPM
Validation rules and default values can't be placed on system or linked tables.	TLV
Can't place this validation expression on this field.	TLV
The field <i><name></name></i> can't contain a Null value because the Required property for this field is set to True . Enter a value in this field.	EXTENDED
Field <i><name></name></i> can't be a zero-length string.	EXTENDED
<table-level text="" validation="">.</table-level>	EXTENDED
One or more values are prohibited by the validation rule <i><rule></rule></i> set for <i><field name=""></field></i> . Enter a value that the expression for this field can accept.	UNUSED
Values specified in a TOP clause are not allowed in delete queries or reports.	EXTENDED
Syntax error in union query.	QUERY
< <i>Error</i> > in table-level validation expression.	EXTENDED
No database specified in connection string or IN clause.	REMOTE
Crosstab query contains one or more invalid fixed column headings.	EXTENDED
The query cannot be used as a row source.	QUERY
The query is a DDL query and cannot be used as a row source.	QUERY
Pass-through query with ReturnsRecords property set to True did not return any records.	REMOTE
This Recordset is not updateable.	EXTENDED
Field <i><name></name></i> is based on an expression and can't be edited.	EXTENDED
Table <i><name></name></i> is read-only.	EXTENDED
Record in table < <i>name</i> > was deleted by another user.	EXTENDED
Record in table < <i>name</i> > is locked by another user.	EXTENDED
To make changes to this field, first save the record.	EXTENDED
	Can't perform this operation; features in this version are not available in databases with older formats. Can't change a rule while the rules for this table are in use. Can't delete this field. It's part of one or more relationships. You must enter a personal identifier (PID) consisting of at least four and no more than 20 characters and digits. Invalid connection string in pass-through query. You've written a subquery that can return more than one field without using the EXISTS reserved word in the main query's FROM clause. Revise the SELECT statement of the subquery to request only one field. The number of columns in the two selected tables or queries of a union query don't match. Invalid TOP argument in select query. Property setting can't be larger than 2K. This property isn't supported for external data sources for databases created with a previous version of Microsoft Jet. Property specified already exists. Validation rules and default values can't be placed on system or linked tables. Can't place this validation expression on this field. The field <i><name></name></i> can't contain a Null value because the Required property for this field is set to True . Enter a value in this field. Field <i><name></name></i> can't be a zero-length string. <i><table-level text="" validation=""></table-level></i> . One or more values are prohibited by the validation rule <i><rnule></rnule></i> set for <i><field name=""></field></i> . Enter a value that the expression for this field can accept. Values specified in a TOP clause are not allowed in delete queries or reports. Syntax error in union query. <i><error></error></i> in table-level validation expression. No database specified in connection string or IN clause. Crosstab query contains one or more invalid fixed column headings. The query cannot be used as a row source. Pass-through query with ReturnsRecords property set to True did not return any records. This Recordset is not updateable. Field <i><name></name></i> is based on an expression and can't be edited. Table <i><name></name></i> is based on an expression and can't be edited.

Table A–2 (Cont.) Microsoft Jet Database Engine Error Messages

Error Number	Error Message	Class
3332	Can't enter value into blank field on 'one' side of outer join.	EXTENDED
3333	Records in table < <i>name</i> > would have no record on the 'one' side.	EXTENDED
3334	Can be present only in version 1.0 format.	ISAM
3335	DeleteOnly called with non-zero cbData.	JPM

 Table A-2 (Cont.) Microsoft Jet Database Engine Error Messages

Code and Query Samples

This appendix contains samples that support emulation of the AUTONUMBER data type, CASCADE UPDATE referential integrity, and name mapping queries. It contains the following sections:

- AUTONUMBER Data Type Emulation
- Name Mapping Query
- Default Values
- Column and Table Validation
- CASCADE UPDATE Trigger Code

AUTONUMBER Data Type Emulation

Microsoft Access supports a AUTONUMBER data type. The AUTONUMBER data type provides a monotonically increasing sequence of long integers for a column in a native Jet DBMS file. Oracle supports sequences. Sequences generate a set of numbers that can be used in columns as unique identifiers. An important difference between Microsoft Access AUTONUMBERs and Oracle sequences is that a trigger is required in Oracle in order to place a sequence number in a column when a new record is inserted into a table.

When Jet has an ODBC link to an Oracle table and an Oracle trigger changes or initializes the key values at the time of an insert, Jet performs a sequence of queries to retrieve the new key value so that the inserted row can become a member of the dynaset. If Jet has trouble re-selecting the inserted row, the rows appears as #DELETED to the user. This does not apply to updates.

The following example shows how to emulate a AUTONUMBER data type in Oracle.

Oracle Table

```
CREATE TABLE OTBLAUTONUMBERTEST(

PK NUMBER(10,0),

NAME VARCHAR2(50),

CONSTRAINT PK_OTBLAUTONUMBERTEST PRIMARY KEY (PK))
```

Oracle Sequence

CREATE SEQUENCE TEST INCREMENT BY 1 START WITH 1000

Trigger Code

Create Trigger TRG_CNT_OTBLAUTONUMBERTEST Before INSERT OR UPDATE on OTBLAUTONUMBERTEST FOR EACH ROW

```
DECLARE
  iAUTONUMBER SCOTT.OTBLAUTONUMBERTEST.PRIMARYKEY%TYPE;
   cannot_change_AUTONUMBER EXCEPTION;
BEGIN
  IF INSERTING THEN
     SELECT TEST.NEXTVAL into iAUTONUMBER FROM dual;
     :new.PRIMARYKEY := iAUTONUMBER;
   END IF; -- End of Inserting Code
   IF UPDATING THEN
      -- Do not allow the PK to be changed.
      IF NOT(:new.PRIMARYKEY = :old.PRIMARYKEY) THEN
        RAISE cannot_change_AUTONUMBER;
      END IF:
   END IF; -- End of Updating Code
EXCEPTION
  WHEN cannot_change_AUTONUMBER THEN
      raise_application_error(-20000, 'Cannot Change AUTONUMBER Value');
END:
```

This trigger emulates the AUTONUMBER data type by trapping both INSERT and UPDATE operations on a table. On any insert the trigger obtains the next value in the sequence TEST for the PRIMARYKEY column. On UPDATEs, the trigger checks to see if the user is trying to update the AUTONUMBER. If yes, an exception is raised and the error is passed back to Microsoft Access.

It is not recommended to silently protect the AUTONUMBER on UPDATE. In the following example, Jet is unable to successfully manage the dynaset and produces unpredictable results:

```
IF UPDATING THEN
-- Do not allow the PK to be changed.
IF NOT(:new.PRIMARYKEY = :old.PRIMARYKEY) THEN
    :new.PRIMARYKEY := :old.PRIMARYKEY);
END IF;
```

END IF; -- End of Updating Code

You can restrict AUTONUMBER field emulation by adding code in the trigger to allow Microsoft Access to pass a value for the AUTONUMBER on a row insert. The following code generates a new AUTONUMBER value only if the passed value is NULL.

```
IF INSERTING THEN
    IF (:new.PRIMARYKEY IS NULL) THEN
        SELECT test.NEXTVAL into iAUTONUMBER FROM dual;
        :new.PRIMARYKEY := iAUTONUMBER;
    END IF:
END IF:
END IF; -- End of Inserting Code
```

Name Mapping Query

To begin building a name mapping query in Microsoft Access, use either the QBE or SQL window to define the query. In this example, the original Microsoft Access table is

called SeqDateTable and is exported to Oracle as O_SEQDATETABLE. After the export, the table is attached to Jet as R_SeqDateTable.

When the following query is saved as SeqDateTable, it takes the place of the original table and complete the mapping to Oracle. The query maps the column names PRIMARYKEY, O_SEQUENCE and FIRSTDATE to PrimaryKey, Sequence and FirstDate for use by Microsoft Access.

SELECT NameMapper.PRIMARYKEY AS PrimaryKey, NameMapper.O_SEQUENCE AS Sequence, NameMapper.FIRSTDATE AS FirstDate FROM R_SEQDATETABLE;

Default Values

Oracle supports declarative default values. However, when moving an application from Microsoft Access to Oracle, you may encounter situations where you need an insert trigger to support defaults. A reasonable design decision is to move all default processing to triggers to centralize the code and reduce maintenance complexity. The following code sample demonstrates supporting default values in a trigger:

```
CREATE OR REPLACE TRIGGER BIU_M2

BEFORE INSERT OR UPDATE

ON M2

FOR EACH ROW

BEGIN

IF INSERTING THEN

/* Manage Default Values if a new value is NULL */

IF :new.Address IS NULL THEN

:new.Address := 'Default';

END IF;

END IF; -- End of Inserting Code

END; -- Trigger BI_M2
```

Column and Table Validation

Oracle supports CHECK statements that you can use to enforce table constraints and column constraints. However, when moving an application from Microsoft Access to Oracle, you may encounter situations where you need an insert trigger to support validation. The following code sample demonstrates supporting validation in a trigger. The *Access Validation Code>* indicates where you can insert the validation code from a Microsoft Access application.

```
CREATE OR REPLACE TRIGGER BIU_M2

BEFORE INSERT OR UPDATE

ON M2

FOR EACH ROW

BEGIN

-- Validation Code

IF NOT ( <Access Validation Code > ) THEN

raise_application_error (-20000, '<Access Error Message>');

END IF;

END; -- Trigger BI_M2
```

CASCADE UPDATE Trigger Code

Oracle does not provide direct support for CASCADE UPDATE referential integrity constraints. CASCADE UPDATE support means that when a primary key is changed, that change is made to all associated foreign keys in linked tables. CASCADE UPDATE is not a common design feature in applications. Primary keys should be stable, usually for the life of an application.

The following code example is based on two tables:

```
create table M1 (
f1 number,
f2 number,
f3 number )
create table M2 (f1 number,
f2 number,
f3 number )
alter table M1 add primary key (f1)
alter table M2 add primary key (f1)
```

This definition supports one-to-many cardinality. To add support for one-to-one cardinality add the following:

```
alter table M1 add constraint uq_M1_001 unique (f2, f3) alter table M2 add constraint uq_M2_001 unique (f2, f3)
```

The following code implements CASCADE UPDATE code for the two tables, M1 and M2. This example uses two columns in the primary/foreign key relationships. This relationship is more complex than most and is used to fully illustrate the proper code.

Declarative and procedural support for referential integrity cannot coexist between two tables. To support CASCADE UPDATE between two tables, all declarative primary/foreign key relationships and referential integrity between the tables must be removed and supported instead with procedural code. This is outlined in the following code sample:

```
CREATE OR REPLACE PACKAGE P_M1 AS
   fire_trigger boolean := TRUE;
END P_M1;
CREATE OR REPLACE PACKAGE P M2 AS
  fire_trigger boolean := TRUE;
END P_M2;
CREATE OR REPLACE PACKAGE UO M1 M2 AS
 PROCEDURE cascade_update (
         o_F2 IN number,
         o_F3 IN number,
         n_F2 IN number,
         n_F3 IN number,
         bResult OUT boolean );
       PROCEDURE cascade_delete (
         F2 IN number,
         F3 IN number,
         bResult OUT boolean );
       FUNCTION pk_exists (
         F2 IN number,
          F3 IN number) RETURN boolean;
```

```
FUNCTION fk_exists (
          F2 IN number,
          F3
                IN number) RETURN boolean;
END UQ_M1_M2;
CREATE OR REPLACE PACKAGE BODY UQ_M1_M2 AS
  /* Procedure cascade_update is called when field(s) */
  /* F2 or
                                                     */
                                                     */
  /* F3
                                                     */
  /*
       are changed in table M1.
      The changes are cascaded in table M2
  /*
                                                     */
  PROCEDURE cascade_update (
           o_F2 IN number,
            o_F3 IN number,
            n_F2 IN number,
            n_F3 IN number,
            bResult OUT boolean ) IS
  CURSOR d_cur (n1 number, n2 number) IS
     SELECT * FROM m2
     WHERE f_2 = n_1 AND f_3 = n_2
     FOR UPDATE of f2, f3;
  BEGIN
     FOR d_cur_rec IN d_cur ( o_F2, o_F3 )
     LOOP
        UPDATE M2 SET f_2 = n_F_2, f_3 = n_F_3
          WHERE CURRENT OF d_cur;
     END LOOP; -- Detail Record Loop
     bResult := true;
  END cascade_update;
  /* Procedure cascade_delete is called when a record */
  /* in M1 is being deleted and associated */
  /*
     child records in M2 must also be deleted. */
  PROCEDURE cascade_delete (
          F2 IN number,
                IN number,
          F3
          bResult OUT boolean ) IS
  CURSOR d_cur (n1 number, n2 number) IS
     SELECT * FROM m2
     WHERE f_2 = n_1 AND f_3 = n_2
     FOR UPDATE;
  BEGIN
     FOR d_cur_rec IN d_cur ( F2, F3 )
     LOOP
       DELETE FROM M2
         WHERE CURRENT OF d_cur;
     END LOOP; -- Detail Record Loop
```

```
bResult := true;
END cascade_delete;
/* Procedure pk_exists is called to determine is a given
                                                           */
   primary key exists in table M1
FUNCTION pk_exists (
        IN number,
    F2
    F3
           IN number) RETURN boolean IS
         number;
1_F2
         number;
1_F3
bResult boolean;
CURSOR p_cur (n1 number, n2 number) IS
   SELECT F2, F3 FROM m1
  WHERE f_2 = n1 AND f_3 = n_2;
BEGIN
   OPEN p_cur( F2, F3 );
   FETCH p_cur INTO 1_F2, 1_F3;
   IF p_cur%NOTFOUND THEN
     bResult := false;
   ELSE
     bResult := true;
   END IF;
   CLOSE p_cur;
   RETURN( bResult );
END pk_exists;
/* Procedure pk_exists is called to determine is a given
   primary key exists in table M1
                                                           */
FUNCTION fk_exists (
    F2 IN number,
    F3
           IN number) RETURN boolean IS
         number;
1_F2
1 F3
           number;
          boolean;
bResult
CURSOR d_cur (n1 number, n2 number) IS
   SELECT F2, F3 FROM m2
   WHERE f_2 = n_1 AND f_3 = n_2;
BEGIN
   OPEN d_cur( F2, F3 );
   FETCH d_cur INTO 1_F2, 1_F3;
   IF d cur%NOTFOUND THEN
     bResult := false;
   ELSE
     bResult := true;
   END IF;
   CLOSE d_cur;
```

```
RETURN( bResult );
  END fk_exists;
END UQ_M1_M2;
CREATE OR REPLACE TRIGGER AUD_M1
AFTER UPDATE OR DELETE
ON M1
FOR EACH ROW
 DECLARE
 bResult_OK BOOLEAN;
 bCascadeDeletes BOOLEAN := TRUE;
  BEGIN
     IF UPDATING THEN
        IF (:old.F2 <> :new.F2) OR (:old.F3 <> :new.F3) THEN
           P_M2.fire_trigger := FALSE;
           UQ_M1_M2.cascade_update( :old.F2, :old.F3, :new.F2, :new.F3,
                                    bResult_OK );
           P_M2.fire_trigger := TRUE;
       END IF;
     END IF; -- End of Updating Code
     IF DELETING THEN
        IF bCascadeDeletes THEN
           UQ_M1_M2.cascade_delete( :old.F2, :old.F3, bResult_OK );
       ELSE
           IF UQ_M1_M2.fk_exists( :old.F2, :old.F3 ) THEN
             raise_application_error( -20000, 'Rows exist in child table');
           END IF;
       END IF;
     END IF; -- End of Deleting Code
  END; -- Trigger AUD_M1
CREATE OR REPLACE TRIGGER AIU M2
AFTER INSERT OR UPDATE
ON M2
FOR EACH ROW
  DECLARE
  bResult OK
             BOOLEAN;
  BEGIN
     IF INSERTING THEN
        IF NOT( UQ_M1_M2.pk_exists( :new.F2, :new.F3 ) ) THEN
           raise_application_error (-20000, 'No corresponding row in parent
                      table');
       END IF;
     END IF; -- End of Inserting Code
     IF ( UPDATING AND P_M2.fire_trigger ) THEN
       IF NOT( UQ_M1_M2.pk_exists( :new.F2, :new.F3 ) ) THEN
```

raise_application_error (-20000, 'No corresponding row in parent table'); END IF; END IF; -- End of Updating Code

END; -- Trigger AUD_M2

Index

Α

advanced server features, 2-3 application startup performance, 5-2

В

building a mapping query, B-2

С

CASCADE UPDATE referential integrity constraints, B-4 CASCADE UPDATE trigger code, B-4 change default data types, 3-3 client/server, 2-3 column validation, B-3 Config, 5-2

D

Data Access Objects, 2-1 database users in the Oracle Model, 2-4 declarative default values, B-3 declarative referential integrity, 2-2 default data type mappings, 3-3 drivers ODBC, 5-1 drop-down lists, 5-5 dynaset, 2-2 dynasets and primary keys, 2-5

Ε

emulation of COUNTER data type, B-1 errors modifying Microsoft Access database, 4-3 explicit transaction model, 2-3 extending, application, 2-9

F

field nameslength considerations, 2-6spaces replaced by underscores, 2-6FORCE optionused to create views, 3-6

forms and reports, 2-7

Η

hard lock, 2-2

I

implicit transaction model, 2-4

J

Jet, 2-1 Jet data types, 3-2 Jet error message classes, A-1 Jet error messages, A-2 Jet multi-user updates, 2-2 Jet recordsets, 2-2 Jet transactions, 2-3

L

large-scale application, 5-1 local table, 2-8

Μ

Microsoft Access data types, 3-2 Microsoft Access forms and reports, 2-7 migration process, 2-1 modify Microsoft Access database, 2-7 errors, 4-3 MSysConf table, 5-2 multi-user Microsoft Access application, 2-1

Ν

nValue, 5-2

0

ODBC, 2-4 ODBC drivers, 5-1 OMWB_EMULATION user, 2-4 one-to-many cardinality, 2-2, B-4 one-to-one cardinality, 2-2, B-4 optimistic locking, 2-2 Oracle architecture, 2-3 Oracle data types, 3-1 Oracle reserved words, 3-3

Ρ

parameter table, 5-1 performance of ODBC drivers, 5-1 performance of snapshots and dynasets, 5-5 pessimistic locking, 2-2 pivot tables migration of TRANSFORM statements, 3-8 PL/SQL, 2-4 preparing for migration, 2-6 primary keys and dynasets, 2-5

Q

qualified queries, 5-5
queries
conversion to Oracle views, 3-6
query, 2-8

R

reduce network traffic, 5-5 referential integrity, 2-2 relations with queries, 4-2 remote table, 2-8 removing Microsoft Access security, 4-1 reserved word conflicts, 2-8, 3-3 restricted queries, 5-5 result sets, large, 5-5 result sets, small, 5-5

S

security, removing Microsoft Access, 4-1 sequence, 2-4 sequence, definition, B-1 single-user Microsoft Access application, 2-1 snapshot, 2-2 stored procedures, 2-3 supported Oracle data types, 3-1

Т

table names

length considerations, 2-6
spaces replaced by underscores, 2-6

table validation, B-3
transactions, 2-3
TRANSFORM statements for pivot tables

migrating, 3-8
triggers, 2-3
tuning, 5-1

U

users in the Oracle Model, 2-4

Index-2

views migration of Microsoft Access queries, 3-6 need to recompile or rebuild without FORCE option, 3-6