## Oracle® Tuxedo ATMI Applications Get Started Guide





Oracle Tuxedo ATMI Applications Get Started Guide, Release 22c

F76338-01

Copyright © 1996, 2023, Oracle and/or its affiliates.

Primary Author: Priya Pathak

Contributing Authors: Tulika Das

Contributors: Maggie Li

This software and related documentation are provided under a license agreement containing restrictions on use and disclosure and are protected by intellectual property laws. Except as expressly permitted in your license agreement or allowed by law, you may not use, copy, reproduce, translate, broadcast, modify, license, transmit, distribute, exhibit, perform, publish, or display any part, in any form, or by any means. Reverse engineering, disassembly, or decompilation of this software, unless required by law for interoperability, is prohibited.

The information contained herein is subject to change without notice and is not warranted to be error-free. If you find any errors, please report them to us in writing.

If this is software, software documentation, data (as defined in the Federal Acquisition Regulation), or related documentation that is delivered to the U.S. Government or anyone licensing it on behalf of the U.S. Government, then the following notice is applicable:

U.S. GOVERNMENT END USERS: Oracle programs (including any operating system, integrated software, any programs embedded, installed, or activated on delivered hardware, and modifications of such programs) and Oracle computer documentation or other Oracle data delivered to or accessed by U.S. Government end users are "commercial computer software," "commercial computer software documentation," or "limited rights data" pursuant to the applicable Federal Acquisition Regulation and agency-specific supplemental regulations. As such, the use, reproduction, duplication, release, display, disclosure, modification, preparation of derivative works, and/or adaptation of i) Oracle programs (including any operating system, integrated software, any programs embedded, installed, or activated on delivered hardware, and modifications of such programs), ii) Oracle computer documentation and/or iii) other Oracle data, is subject to the rights and limitations specified in the license contained in the applicable contract. The terms governing the U.S. Government's use of Oracle cloud services are defined by the applicable contract for such services. No other rights are granted to the U.S. Government.

This software or hardware is developed for general use in a variety of information management applications. It is not developed or intended for use in any inherently dangerous applications, including applications that may create a risk of personal injury. If you use this software or hardware in dangerous applications, then you shall be responsible to take all appropriate fail-safe, backup, redundancy, and other measures to ensure its safe use. Oracle Corporation and its affiliates disclaim any liability for any damages caused by use of this software or hardware in dangerous applications.

Oracle®, Java, MySQL and NetSuite are registered trademarks of Oracle and/or its affiliates. Other names may be trademarks of their respective owners.

Intel and Intel Inside are trademarks or registered trademarks of Intel Corporation. All SPARC trademarks are used under license and are trademarks or registered trademarks of SPARC International, Inc. AMD, Epyc, and the AMD logo are trademarks or registered trademarks of Advanced Micro Devices. UNIX is a registered trademark of The Open Group.

This software or hardware and documentation may provide access to or information about content, products, and services from third parties. Oracle Corporation and its affiliates are not responsible for and expressly disclaim all warranties of any kind with respect to third-party content, products, and services unless otherwise set forth in an applicable agreement between you and Oracle. Oracle Corporation and its affiliates will not be responsible for any loss, costs, or damages incurred due to your access to or use of third-party content, products, or services, except as set forth in an applicable agreement between you and Oracle.

## Contents

| 1.1 W  | nat Is the Oracle Tuxedo System?  | 1-1   |
|--|---|---|
| 1.1.   | Architectural Features  | 1-1   |
| 1.1.2  | 2 Administrative Features   | 1-2   |
| 1.1.3  | Programming Features  | 1-2   |
| 1.2 Ar   | atomy of the Client/Server Model  | 1-3   |
| 1.2.   | Characteristics of Client/Server Architecture   | 1-3   |
| 1.2.   | 2 Differences Between 2-Tier and 3-Tier Client/Server Architectures   | 1-4   |
| 1.2.3  | Client/Server Variations to Suit Your Needs   | 1-5   |
| 1.3 H  | w the Oracle Tuxedo System Fits into the Client/Server Model  | 1-6   |
| 1.4 W  | nat Is an Oracle Tuxedo Client?   | 1-7   |
| 1.5 W  | nat Is an Oracle Tuxedo Server?   | 1-7   |
| 1.6 Ap   | plication Processing Services Provided by the Oracle Tuxedo System  | 1-8   |
| 1.7 Ac   | Iministrative Services Provided by the Oracle Tuxedo System   | 1-8   |
|  |   |   |
| 2.1 Ba   | sic Architecture of the Oracle Tuxedo ATMI Environment  | 2-1   |
|  | sic Architecture of the Oracle Tuxedo ATMI Environment nat Can You Do Using ATMI?   |   |
| 2.2 W  |   | 2-3   |
| 2.2 W  | nat Can You Do Using ATMI?<br>nat Are the Oracle Tuxedo ATMI Messaging Paradigms?   | 2-3<br>2-6  |
| 2.2 W<br>2.3 W<br>2.3.3                            | nat Can You Do Using ATMI?<br>nat Are the Oracle Tuxedo ATMI Messaging Paradigms?   | 2-3<br>2-6<br>2-7   |
| 2.2 W<br>2.3 W<br>2.3.                             | hat Can You Do Using ATMI? hat Are the Oracle Tuxedo ATMI Messaging Paradigms? Request/Response Communication   | 2-3<br>2-6<br>2-7<br>2-8  |
| 2.2 W<br>2.3 W<br>2.3.                             | hat Can You Do Using ATMI? hat Are the Oracle Tuxedo ATMI Messaging Paradigms? Request/Response Communication 2.3.1.1 Synchronous Messaging 2.3.1.2 Asynchronous Messaging  | 2-3<br>2-6<br>2-7<br>2-8<br>2-8   |
| 2.2 W<br>2.3 W<br>2.3.                             | hat Can You Do Using ATMI? hat Are the Oracle Tuxedo ATMI Messaging Paradigms? Request/Response Communication 2.3.1.1 Synchronous Messaging 2.3.1.2 Asynchronous Messaging Conversational Communication   | 2-3<br>2-6<br>2-7<br>2-8<br>2-8<br>2-9  |
| 2.2 W<br>2.3 W<br>2.3.:                            | hat Can You Do Using ATMI? hat Are the Oracle Tuxedo ATMI Messaging Paradigms? Request/Response Communication 2.3.1.1 Synchronous Messaging 2.3.1.2 Asynchronous Messaging Conversational Communication Message Queuing Communication   | 2-3<br>2-6<br>2-7<br>2-8<br>2-8<br>2-9  |
| 2.2 W<br>2.3 W<br>2.3.:<br>2.3.:<br>2.3.:<br>2.3.: | hat Can You Do Using ATMI? hat Are the Oracle Tuxedo ATMI Messaging Paradigms? L. Request/Response Communication 2.3.1.1 Synchronous Messaging 2.3.1.2 Asynchronous Messaging 2. Conversational Communication 3. Message Queuing Communication  | 2-3<br>2-6<br>2-7<br>2-8<br>2-9<br>2-10   |
| 2.2 W<br>2.3 W<br>2.3.3<br>2.3.3<br>2.3.4          | hat Can You Do Using ATMI? hat Are the Oracle Tuxedo ATMI Messaging Paradigms? Request/Response Communication 2.3.1.1 Synchronous Messaging 2.3.1.2 Asynchronous Messaging Conversational Communication Message Queuing Communication Publish-and-Subscribe Communication   | 2-3<br>2-6<br>2-7<br>2-8<br>2-9<br>2-10<br>2-11                                       |
| 2.2 W<br>2.3 W<br>2.3.3<br>2.3.3<br>2.3.4          | hat Can You Do Using ATMI? hat Are the Oracle Tuxedo ATMI Messaging Paradigms? L. Request/Response Communication 2.3.1.1 Synchronous Messaging 2.3.1.2 Asynchronous Messaging 2. Conversational Communication 3. Message Queuing Communication 4. Publish-and-Subscribe Communication 2.3.4.1 Types of Events Reported 2.3.4.2 How Events Are Reported  | 2-3<br>2-6<br>2-7<br>2-8<br>2-9<br>2-10<br>2-11<br>2-11                               |
| 2.2 W<br>2.3 W<br>2.3<br>2.3<br>2.3<br>2.3         | hat Can You Do Using ATMI? hat Are the Oracle Tuxedo ATMI Messaging Paradigms? Request/Response Communication 2.3.1.1 Synchronous Messaging 2.3.1.2 Asynchronous Messaging 2 Conversational Communication 3 Message Queuing Communication 4 Publish-and-Subscribe Communication 2.3.4.1 Types of Events Reported 2.3.4.2 How Events Are Reported  | 2-3<br>2-6<br>2-7<br>2-8<br>2-8<br>2-9<br>2-10<br>2-11<br>2-11                        |
| 2.2 W<br>2.3 W<br>2.3<br>2.3<br>2.3<br>2.3         | hat Can You Do Using ATMI? hat Are the Oracle Tuxedo ATMI Messaging Paradigms? Request/Response Communication 2.3.1.1 Synchronous Messaging 2.3.1.2 Asynchronous Messaging 2 Conversational Communication 3 Message Queuing Communication 4 Publish-and-Subscribe Communication 2.3.4.1 Types of Events Reported 2.3.4.2 How Events Are Reported 3 Unsolicited Communication hat Are Nested and Forwarded Requests? | 2-1<br>2-3<br>2-6<br>2-7<br>2-8<br>2-8<br>2-9<br>2-10<br>2-11<br>2-11<br>2-12<br>2-13 |

2.4.1.2 Example of a Nested Service Request



2-14

| 2.5 How<br>2.5.1  |  | 2-14   |
|---|--|--|
| 251   | Does Oracle Tuxedo Process Messages?   | 2-15   |
| 2.0.2   | Benefits of Service Request Processing   | 2-17   |
| 2.6 Wha   | t Are Typed Buffers?   | 2-17   |
| 2.6.1   | Characteristics of Buffer Types  | 2-18   |
| 2.7 Wha   | t Is Data Compression?   | 2-18   |
| 2.8 Wha   | t Is Data-Dependent Routing?   | 2-19   |
| 2.8.1   | Uses of Data-Dependent Routing   | 2-19   |
| 2.8.2   | Example of Data-Dependent Routing with a Horizontally Partitioned Database   | 2-20   |
| 2.8.3   | Example of Data-Dependent Routing with Rule-Based Servers  | 2-20   |
| 2.8.4   | Example of Data-Dependent Routing with a Distributed Application   | 2-21   |
| 2.9 Wha   | t Are Encoding and Decoding of Data?   | 2-22   |
| 2.10 Wh   | at Is Data Encryption?   | 2-23   |
| 2.11 Wh   | at Is Load Balancing?  | 2-23   |
| 2.12 Wh   | at Is Message Prioritization?  | 2-24   |
| 2.13 Wh   | at Is Meant by Naming?   | 2-25   |
| 2.13.1  | Naming Services  | 2-25   |
| 2.13.2  | Naming Events  | 2-26   |
| 2.14 Wh   | at is Client/Server Affinity?  | 2-26   |
| 2.14.1  | Configuring the UBBCONFIG and TM_MIB Files   | 2-26   |
|   |  |  |
| 2.1   | .4.1.1 Client/Server Affinity UBBCONFIG Example  | 2-27   |
| Oracle <sup>-</sup>   | Tuxedo System Administration and Server Processes  |  |
| Oracle -  | Tuxedo System Administration and Server Processes le Tuxedo ATMI Infrastructure  | 3-1  |
| Oracle - 3.1 Orac 3.1.1   | Tuxedo System Administration and Server Processes le Tuxedo ATMI Infrastructure Oracle Tuxedo Domain   | 3-1<br>3-2   |
| Oracle 3.1 Orac 3.1.1 3.1.2   | Tuxedo System Administration and Server Processes  le Tuxedo ATMI Infrastructure  Oracle Tuxedo Domain  Oracle Tuxedo Configuration File   | 3-1<br>3-2<br>3-2  |
| Oracle  3.1 Orac  3.1.1  3.1.2  3.1.3   | Tuxedo System Administration and Server Processes  le Tuxedo ATMI Infrastructure  Oracle Tuxedo Domain  Oracle Tuxedo Configuration File  Oracle Tuxedo Master Machine   | 3-1<br>3-2<br>3-2<br>3-3   |
| Oracle 3.1.1 3.1.2 3.1.3 3.1.4  | Tuxedo System Administration and Server Processes  le Tuxedo ATMI Infrastructure  Oracle Tuxedo Domain  Oracle Tuxedo Configuration File  Oracle Tuxedo Master Machine  Oracle Tuxedo TUXCONFIG Environment Variable   | 3-1<br>3-2<br>3-2<br>3-3<br>3-3  |
| Oracle  3.1 Orac  3.1.1  3.1.2  3.1.3  3.1.4  3.1.5   | Tuxedo System Administration and Server Processes  le Tuxedo ATMI Infrastructure  Oracle Tuxedo Domain  Oracle Tuxedo Configuration File  Oracle Tuxedo Master Machine  Oracle Tuxedo TUXCONFIG Environment Variable  Oracle Tuxedo TUXDIR Environment Variable  | 3-1<br>3-2<br>3-2<br>3-3<br>3-3<br>3-3   |
| Oracle 3.1.1 3.1.2 3.1.3 3.1.4 3.1.5 3.1.6  | Tuxedo System Administration and Server Processes  le Tuxedo ATMI Infrastructure  Oracle Tuxedo Domain  Oracle Tuxedo Configuration File  Oracle Tuxedo Master Machine  Oracle Tuxedo TUXCONFIG Environment Variable  Oracle Tuxedo TUXDIR Environment Variable  Oracle Tuxedo Bulletin Board  | 3-1<br>3-2<br>3-2<br>3-3<br>3-3<br>3-3<br>3-4                                    |
| Oracle 3.1.1 3.1.2 3.1.3 3.1.4 3.1.5 3.1.6 3.2 Orac   | Tuxedo System Administration and Server Processes  le Tuxedo ATMI Infrastructure  Oracle Tuxedo Domain  Oracle Tuxedo Configuration File  Oracle Tuxedo Master Machine  Oracle Tuxedo TUXCONFIG Environment Variable  Oracle Tuxedo TUXDIR Environment Variable  | 3-1<br>3-2<br>3-2<br>3-3<br>3-3<br>3-3<br>3-4<br>3-4                             |
| Oracle  3.1 Orac  3.1.1  3.1.2  3.1.3  3.1.4  3.1.5  3.1.6  3.2 Orac  3.2.1   | Tuxedo System Administration and Server Processes  le Tuxedo ATMI Infrastructure  Oracle Tuxedo Domain  Oracle Tuxedo Configuration File  Oracle Tuxedo Master Machine  Oracle Tuxedo TUXCONFIG Environment Variable  Oracle Tuxedo TUXDIR Environment Variable  Oracle Tuxedo Bulletin Board  le Tuxedo Administration Processes  What Is the Role of the Bulletin Board?   | 3-1<br>3-2<br>3-2<br>3-3<br>3-3<br>3-4<br>3-4<br>3-5                             |
| Oracle  3.1 Orac  3.1.1  3.1.2  3.1.3  3.1.4  3.1.5  3.1.6  3.2 Orac  3.2.1  3.2.2  | Tuxedo System Administration and Server Processes  le Tuxedo ATMI Infrastructure Oracle Tuxedo Domain Oracle Tuxedo Configuration File Oracle Tuxedo Master Machine Oracle Tuxedo TUXCONFIG Environment Variable Oracle Tuxedo TUXDIR Environment Variable Oracle Tuxedo Bulletin Board le Tuxedo Administration Processes What Is the Role of the Bulletin Board? What Is the Role of the Bulletin Board Liaison?   | 3-1<br>3-2<br>3-2<br>3-3<br>3-3<br>3-4<br>3-4<br>3-5<br>3-5                      |
| Oracle 3.1.1 3.1.2 3.1.3 3.1.4 3.1.5 3.1.6 3.2 Oracle 3.2.1 3.2.2 3.2.3   | Tuxedo System Administration and Server Processes  le Tuxedo ATMI Infrastructure  Oracle Tuxedo Domain  Oracle Tuxedo Configuration File  Oracle Tuxedo Master Machine  Oracle Tuxedo TUXCONFIG Environment Variable  Oracle Tuxedo TUXDIR Environment Variable  Oracle Tuxedo Bulletin Board  le Tuxedo Administration Processes  What Is the Role of the Bulletin Board Liaison?  What Is the Distinguished Bulletin Board Liaison (DBBL)?   | 3-1<br>3-2<br>3-3<br>3-3<br>3-3<br>3-4<br>3-4<br>3-5<br>3-5<br>3-6               |
| Oracle  3.1 Oracle  3.1.1  3.1.2  3.1.3  3.1.4  3.1.5  3.1.6  3.2 Oracle  3.2.1  3.2.2  3.2.3  3.3 Oracle                           | Tuxedo System Administration and Server Processes  le Tuxedo ATMI Infrastructure  Oracle Tuxedo Domain  Oracle Tuxedo Configuration File  Oracle Tuxedo Master Machine  Oracle Tuxedo TUXCONFIG Environment Variable  Oracle Tuxedo TUXDIR Environment Variable  Oracle Tuxedo Bulletin Board  le Tuxedo Administration Processes  What Is the Role of the Bulletin Board?  What Is the Role of the Bulletin Board Liaison?  What Is the Distinguished Bulletin Board Liaison (DBBL)?  le Tuxedo Workstation Servers   | 3-1<br>3-2<br>3-3<br>3-3<br>3-3<br>3-4<br>3-4<br>3-5<br>3-5<br>3-6               |
| Oracle  3.1 Oracle  3.1.1  3.1.2  3.1.3  3.1.4  3.1.5  3.1.6  3.2 Oracle  3.2.1  3.2.2  3.2.3  3.3 Oracle  3.3.1                    | Tuxedo System Administration and Server Processes  le Tuxedo ATMI Infrastructure Oracle Tuxedo Domain Oracle Tuxedo Configuration File Oracle Tuxedo Master Machine Oracle Tuxedo TUXCONFIG Environment Variable Oracle Tuxedo TUXDIR Environment Variable Oracle Tuxedo Bulletin Board le Tuxedo Administration Processes What Is the Role of the Bulletin Board Liaison? What Is the Distinguished Bulletin Board Liaison (DBBL)? le Tuxedo Workstation Servers What is the Role of the Workstation Listener?  | 3-1<br>3-2<br>3-3<br>3-3<br>3-3<br>3-4<br>3-5<br>3-5<br>3-6<br>3-6<br>3-7        |
| Oracle  3.1 Oracle 3.1.1 3.1.2 3.1.3 3.1.4 3.1.5 3.1.6 3.2 Oracle 3.2.1 3.2.2 3.2.3 3.3 Oracle 3.3.1 3.3.2                          | Tuxedo System Administration and Server Processes  le Tuxedo ATMI Infrastructure  Oracle Tuxedo Domain  Oracle Tuxedo Configuration File  Oracle Tuxedo Master Machine  Oracle Tuxedo TUXCONFIG Environment Variable  Oracle Tuxedo TUXDIR Environment Variable  Oracle Tuxedo Bulletin Board  le Tuxedo Administration Processes  What Is the Role of the Bulletin Board Liaison?  What Is the Distinguished Bulletin Board Liaison (DBBL)?  le Tuxedo Workstation Servers  What is the Role of the Workstation Listener?  What is the Role of the Workstation Handler? | 3-1<br>3-2<br>3-3<br>3-3<br>3-3<br>3-4<br>3-4<br>3-5<br>3-5<br>3-6<br>3-6<br>3-7 |
| Oracle  3.1 Oracle  3.1.1  3.1.2  3.1.3  3.1.4  3.1.5  3.1.6  3.2 Oracle  3.2.1  3.2.2  3.2.3  3.3 Oracle  3.3.1  3.3.2  3.4 Oracle | Tuxedo System Administration and Server Processes  le Tuxedo ATMI Infrastructure Oracle Tuxedo Domain Oracle Tuxedo Configuration File Oracle Tuxedo Master Machine Oracle Tuxedo TUXCONFIG Environment Variable Oracle Tuxedo TUXDIR Environment Variable Oracle Tuxedo Bulletin Board le Tuxedo Administration Processes What Is the Role of the Bulletin Board Liaison? What Is the Distinguished Bulletin Board Liaison (DBBL)? le Tuxedo Workstation Servers What is the Role of the Workstation Listener?  | 3-1<br>3-2<br>3-3<br>3-3<br>3-3<br>3-4<br>3-5<br>3-5<br>3-6<br>3-6<br>3-7        |



| 3.5.2    | Tracking Participants with a Transaction Log                             | 3-9                |
|----------|--|--------------------|
| 3.6 Orac | cle Tuxedo Message Queuing Servers                                       | 3-9                |
| 3.6.1    | What is the Role of the TMQUEUE Server?                                  | 3-9                |
| 3.6.2    | What is the Role of the TMQFORWARD Server?                               | 3-10               |
| 3.7 Orac | cle Tuxedo Publish-and-Subscribe Servers                                 | 3-11               |
| 3.8 Orac | cle Tuxedo Domains (Multiple-Domain) Servers                             | 3-11               |
| 3.8.1    | What is the Role of the DMADM Server?                                    | 3-14               |
| 3.8.2    | What is the Role of the GWADM Server?                                    | 3-14               |
| 3.8.3    | What is the Role of the Domain Gateway Servers?                          | 3-14               |
| 3.9 Syst | em Services Available to Different Types of Oracle Tuxedo Configurations | 3-15               |
| 4.1 Orac | cle Tuxedo Tool Architecture   | 4-                 |
|          | Tuxedo Management Tools  |                    |
| 4.1 Orac | Tool Interfaces with the MIB   | 4- <u>-</u><br>4-2 |
| 4.1.1    | MIB Interfaces with Other System Components                              | 4-2                |
|          | aging Operations Using the MIB   | 4-2                |
| 4.2.1    | AdminAPI   | 4-3                |
| 4.2.2    | Types of MIB Users   | 4-4                |
| 4.2.3    | Classes, Attributes, and States in the MIB                               | 4-4                |
| 4.3 Man  | aging Operations Using Command-Line Utilities                            | 4-5                |
| 4.3.1    | Configuring Your Application Using Command-Line Utilities                | 4-5                |
| 4.3.2    | Operating Your Application Using Command-Line Utilities                  | 4-5                |
| 4.3.3    | Administering Your Application Queues Using Command-Line Utilities       | 4-6                |
| 4.3.4    | Administering Your Domains Application Using Command-Line Utilities      | 4-6                |
| 4.4 Man  | aging Events Using EventBroker   | 4-7                |
| 4.4.1    | Differences Between Application-Defined and System-Defined Events        | 4-8                |
| 4.4.2    | Preparing an Application for Event Monitoring                            | 4-8                |
| 4.4.3    | Subscribing to Events  | 4-8                |



1

## Oracle Tuxedo System Fundamentals

This chapter contains the following sections:

- What Is the Oracle Tuxedo System?
- Anatomy of the Client/Server Model
- How the Oracle Tuxedo System Fits into the Client/Server Model
- What Is an Oracle Tuxedo Client?
- What Is an Oracle Tuxedo Server?
- Application Processing Services Provided by the Oracle Tuxedo System
- Administrative Services Provided by the Oracle Tuxedo System

## 1.1 What Is the Oracle Tuxedo System?

The Oracle Tuxedo system is a *middleware* product that distributes applications across multiple platforms, databases, and operating systems using message-based communications and, if desired, distributed transaction processing.

Middleware is used with client/server applications to distribute processing among multiple servers, manage distributed transactions, and integrate multiple database platforms. Middleware systems are sometimes known as online transaction processing (OLTP) systems.

The Oracle Tuxedo system is a mature product based on over 20 years of development from a diverse group of technology companies including AT&T, UNIX System Laboratories (USL), Novell, Oracle Systems. It is both a development platform and an execution platform. The Oracle Tuxedo system serves as an extension to the operating system.

The Oracle Tuxedo system provides the following:

- An industry standard for the creation and central administration of distributed online transaction applications in an heterogeneous client/server environment.
- Ease of use for application developers, who do not need to know all the details about server locations, routing, or platforms used. In an Oracle Tuxedo application, these aspects of a program are transparent.
- The fundamental underpinnings for creating, managing, and maintaining reliable, high performance, easily managed distributed systems.
- Architectural Features
- Administrative Features
- Programming Features

#### 1.1.1 Architectural Features

The Oracle Tuxedo system offers many features to accommodate the architectural aspects of an ATMI application:

- *Distributed services*—allow transparent access to application and/or system services located on different hardware platforms.
- Fast, connectionless communications—clients connect to a bulletin board rather than to servers, thus improving system performance.
- Server transparency—the directory of services on the bulletin board maps service names to servers; clients do not need to be aware of server identity.
- Scalability—application designers can quickly scale their Oracle Tuxedo
  applications to match varying system load demands because services and servers
  can be replicated and distributed easily. Designers can set thresholds
  programmatically to enable the Oracle Tuxedo system to spawn new servers or to
  shut down servers automatically.

#### 1.1.2 Administrative Features

The Oracle Tuxedo system offers many features to accommodate the administrative aspects of an ATMI application:

- Password security and access control security—password security allows
  application designers to control access by requiring passwords at initialization time
  (authentication). Further control is available through authorization, a means of
  restricting access to certain application services to clients that have been given
  explicit permission and that have authenticated identities.
- Application-specific and system events notification—the Oracle Tuxedo system
  provides details about application and system events, such as servers
  unexpectedly terminating and networks failing. When an event is posted by clients
  or servers, the Oracle Tuxedo publish-and-subscribe component looks up all the
  subscribers to that event and takes appropriate actions, as determined by each
  subscription.
- Management information base (MIB)—an administrative interface that enables administrators to monitor, configure, and tune their applications through their own programs. It is an implementation-independent management database defined as a set of Field Manipulation Language (FML) attributes, which allows administrators to query or change information.
- *Web-based administration*—a graphical user interface, available through the World Wide Web, for the configuration and control of Oracle Tuxedo applications.

#### 1.1.3 Programming Features

The Oracle Tuxedo system offers many features to accommodate the programming aspects of an ATMI application:

- Communication techniques—the application programming interface (API) for the
  Oracle Tuxedo system is a superset of X/Open's XATMI interface called the
  Application-to-Transaction Monitor Interface, or ATMI. The Oracle Tuxedo ATMI is
  a rich set of communication techniques for writing distributed applications.
- Distributed Transaction Processing (DTP)—allows work being done throughout a
  distributed application to be atomically completed, an essential characteristic of
  any OLTP system.
- Typed buffers—provide transparent handling of application data across heterogeneous platforms.



- X/Open XA compliance—the Oracle Tuxedo system conforms to the X/Open interface standard for transaction database systems (called resource managers). As a result, application designers can mix and match databases within an application while maintaining data integrity.
- X/Open TX compliance—the Oracle Tuxedo system conforms to the X/Open interface standard for transaction demarcation. Oracle Tuxedo also offers its own ATMI interface for transaction demarcation.

## 1.2 Anatomy of the Client/Server Model

In client/server architecture, clients—programs that represent users who need services—and servers—programs that provide services—are separate logical objects that communicate over a network to perform tasks together. A client makes a request for a service and receives a reply to that request. A server receives and processes a request, and sends back the required response.

- Characteristics of Client/Server Architecture
- Differences Between 2-Tier and 3-Tier Client/Server Architectures
- Client/Server Variations to Suit Your Needs

#### 1.2.1 Characteristics of Client/Server Architecture

The client/server architecture has the following characteristics:

- Asymmetrical protocols—a many-to-one relationship between clients and a server.
   Clients always initiate a dialog by requesting a service. Servers wait passively for requests from clients
- Encapsulation of services—the server is a specialist: when given a message requesting a service, it determines how to get the job done. Servers can be upgraded without affecting clients as long as the published message interface used by both is unchanged.
- Integrity—the code and data for a server are centrally maintained, which results in
  inexpensive maintenance and the protection of shared data integrity. At the same time,
  clients remain personal and independent.
- Location transparency—the server is a process that can reside on the same machine as
  a client process or on a different machine across a network. Client/server software
  usually hides the location of a server from clients by redirecting service requests. Clients
  should not have to be aware of the location of servers.
- Namespace transparency—clients should be able to use the same naming conventions (and namespace) to locate any server on the network.
- *Message-based exchanges*—clients and servers are loosely-coupled processes that can exchange service requests and replies using messages.
- Modular, extensible design—the modular design of a client/server application enables
  that application to be fault-tolerant. In a fault-tolerant system, failures may occur without
  causing a shutdown of the entire application. In a fault-tolerant client/server application,
  one or more servers may fail without stopping the whole system as long as the services
  offered on the failed servers are available on servers that are still active. Another
  advantage of modularity is that a client/server application can respond automatically to
  increasing or decreasing system loads by adding or shutting down one or more services
  or servers.



- Platform independence—the ideal client/server software is independent of hardware or operating system platforms, allowing the mixing of client and server platforms. Clients and servers can be deployed on different hardware using different operating systems, optimizing the type of work each performs.
- Reusable code—service programs can be used on multiple servers.
- Scalability—client/server systems can be scaled horizontally or vertically.
  Horizontal scaling means adding or removing client workstations with only a slight performance impact. Vertical scaling means migrating to a larger and faster server machine or adding server machines.
- Separation of client/server functionality—client/server is a relationship between processes running on the same or separate machines. A server process is a provider of services. A client is a consumer of services. Client/server provides a clean separation of functions.
- Shared resources—one server can provide services for many clients at the same time, and regulate their access to shared resources.

## 1.2.2 Differences Between 2-Tier and 3-Tier Client/Server Architectures

Every client/server application contains three functional units:

- Presentation logic or user interface (for example, ATM machines)
- Business logic (for example, software that enables a customer to request an account balance)
- Data (for example, records of customer accounts)

These functional units can be part of the client program or part of the one or more server programs in your application. Which of the many possible variations you choose depends on how you split the application and which middleware you use to communicate between the tiers, as illustrated in the following figure.



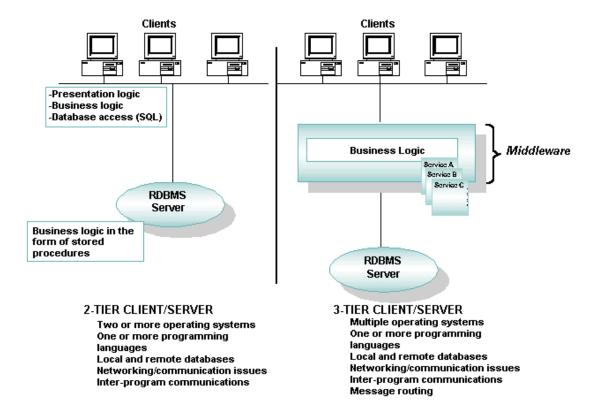


Figure 1-1 Tier and 3-Tier Client/Server Models

In 2-tier client/server applications, the business logic is buried inside the user interface on the client or within the database on the server in the form of stored procedures. Alternatively, the business logic can be divided between the client and server. File servers and database servers with stored procedures are examples of 2-tier architecture.

In 3-tier client/server applications, the business logic resides in the middle tier, separate from the data and user interface. In this way, processes can be managed and deployed separately from the user interface and the database. Also, 3-tier systems can integrate data from multiple sources.

#### 1.2.3 Client/Server Variations to Suit Your Needs

Client/server architecture can accommodate the needs of each of the following situations:

- Small shops and laptops—the client, the middleware software, and most of the business services operate on the same machine. Oracle recommends this approach for oneperson businesses such as a dentist's office, a home office, and a business traveler who frequently works on a laptop computer.
- Small businesses and corporate departments—a LAN-based single-server application is
  required. Users of this type of application include small businesses, such as a medical
  practice with several doctors, a multi-department corporation, or a bank with several
  branch offices. In this type of application, multiple clients talk to a local server.
  Administration is simple: security is implemented at the machine level and failures are
  detected easily.
- Large enterprises—multiple servers that offer diverse functionality are required. Multiple servers can reside on corporate networks, intranets, and the Internet, all of which are

highly scalable. Servers can be partitioned by function, resources, or databases, and can be replicated for increased fault tolerance or enhanced performance. This model provides a great amount of power and flexibility. How well you architect your application is critical to this client/server model. You may need to partition work among servers, or design servers to delegate work to other servers.

## 1.3 How the Oracle Tuxedo System Fits into the Client/ Server Model

The Oracle Tuxedo system fits into the middle of the client/server model. In an Oracle Tuxedo application, clients log in and request services offered by an application. The Oracle Tuxedo system offers these services through a transparent bulletin board. The bulletin board provides a *global directory advertising service*.

For example, in the following sample banking application, the bulletin board advertises deposit, withdrawal, and inquiry services. The Oracle Tuxedo system then finds a server at the appropriate branch or district office that can provide the requested services.

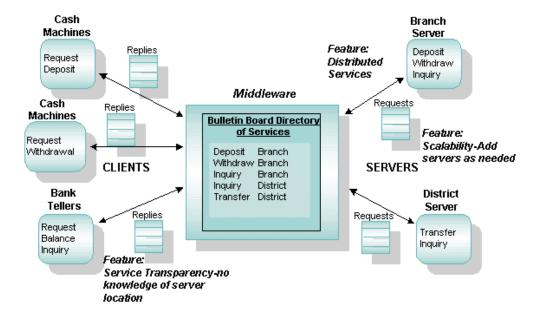


Figure 1-2 Clients and Servers in a Sample Banking Application

The sample banking application shows the primary building blocks of an Oracle Tuxedo application:

- *Clients*—programs that collect input from users, send requests through the Oracle Tuxedo system to servers, and deliver server replies to users.
- Servers—programs that encapsulate the business logic into a set of services that define the application.
- Middleware—comprises all the distributed software needed to support interactions between clients and servers. It is the medium that enables a client to obtain a service from a server. Middleware includes (1) API functions used by the client—to issue requests and receive replies—and the server—to issue replies—and (2)



messaging paradigms used to transmit client requests and server responses over a network. Middleware does not include the client user interface, the application logic, or the services provided by the servers.

In the sample Oracle Tuxedo banking application, clients (cash machines and tellers) make requests, and servers (at branch and district offices) provide services and responses. For example, a customer may use a cash machine to find out how much money is available in his personal checking account. The cash machine (a client) calls the server to get the balance. The server receives the request, retrieves the balance, and sends the information to the cash machine.

#### 1.4 What Is an Oracle Tuxedo Client?

A client is a program that collects a request from a user and passes that request to a server capable of fulfilling it. It can reside on a PC or workstation as part of the front end of an application. It can also be embedded in software that reads a communication device such as an ATM machine from which data is collected and formatted before being processed by Oracle Tuxedo servers.

To be a client, a program must be able to invoke the Oracle Tuxedo libraries of functions and procedures known collectively as the Application-to-Transaction-Monitor Interface, or ATMI. The ATMI is supported in several language bindings.

A client joins an Oracle Tuxedo application by calling the ATMI client initialization routine. Once it has joined an application, a client can define transaction boundaries and call ATMI functions that enable it to communicate with other programs in the application. The client leaves the application by issuing an ATMI termination function. By joining an application only when necessary and leaving it once the appropriate task is complete, a client frees Oracle Tuxedo system resources for use by other clients and servers.

When building a distributed application, you must determine how information is gathered and presented to your business for processing. You have complete control over where and when to call ATMI functions, depending upon your business logic and rules. Your program can join one Oracle Tuxedo application, perform some tasks and leave, and then join a different Oracle Tuxedo application to perform another task. If you are using a multicontexted application, your client can perform tasks in more than one application without leaving any of them.

### 1.5 What Is an Oracle Tuxedo Server?

An Oracle Tuxedo server is a process that oversees a set of services, dispatching them automatically for clients that request them. A service, in turn, is a function within a server program that performs a particular task needed by a business. A bank, for example, might have one service that accepts deposits and another that reports account balances. A server at this bank might receive requests from clients for both services. The server is responsible for dispatching each request to the appropriate service.

Service functions implement business logic through calls to database interfaces such as SQL and, possibly, calls to the ATMI to access additional services, queues, and other resources. The servers on which these services reside then reply to the clients or send the client requests to a new service.



# 1.6 Application Processing Services Provided by the Oracle Tuxedo System

The Oracle Tuxedo system provides services that enable application developers to implement the following functionality in their applications:

- Client/server affinity
- Data compression
- · Data-dependent routing
- Data encoding
- Data encryption
- Load balancing
- Message prioritization
- · Service and event naming

For descriptions of the Oracle Tuxedo application processing services, see Oracle Tuxedo ATMI Architecture

# 1.7 Administrative Services Provided by the Oracle Tuxedo System

The Oracle Tuxedo system provides services that enable application administrators to perform the following administrative tasks:

- Startup and shutdown of an application
- Centralized application configuration
- Distributed application management
- Dynamic application reconfiguration
- Workstation management
- Security management
- Transaction management
- Message queuing management
- Event management

For descriptions of the Oracle Tuxedo system administration processes that provide the administrative services, see Oracle Tuxedo System Administration and Server Processes and Oracle Tuxedo Management Tools. For detailed instructions on using the administrative services, see Setting Up an Oracle Tuxedo Application and Administering an Oracle Tuxedo Application at Run Time.



2

## Oracle Tuxedo ATMI Architecture

The following sections describe the basic architectural elements of an Oracle Tuxedo ATMI environment:

- Basic Architecture of the Oracle Tuxedo ATMI Environment
- What Can You Do Using ATMI?
- · What Are the Oracle Tuxedo ATMI Messaging Paradigms?
- What Are Nested and Forwarded Requests?
- How Does Oracle Tuxedo Process Messages?
- What Are Typed Buffers?
- What Is Data Compression?
- What Is Data-Dependent Routing?
- · What Are Encoding and Decoding of Data?
- What Is Data Encryption?
- What Is Load Balancing?
- What Is Message Prioritization?
- What Is Meant by Naming?
- What is Client/Server Affinity?

#### 2.1 Basic Architecture of the Oracle Tuxedo ATMI Environment

The figure below illustrates the basic architectural elements of an Oracle Tuxedo ATMI environment: external interfaces to the environment, the ATMI layer, the MIB, Oracle Tuxedo system services, and the environment's interface with standards-compliant resource managers.



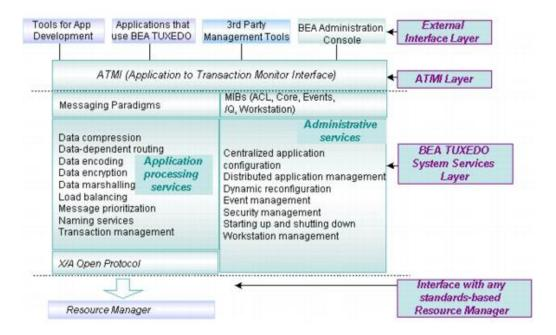


Figure 2-1 The Oracle Tuxedo ATMI Basic Architecture

As shown in this illustration, the Oracle Tuxedo ATMI environment contains the following components:

| Architectural Part                                 | Description  |
|--|--|
| ATMI—Application-to- Transaction Monitor Interface | The interface between an application and the Oracle Tuxedo ATMI environment. The ATMI and the Oracle Tuxedo environment implement the X/Open DTP model of transaction processing. An abstract environment, the ATMI supports location transparency and hides implementation details. As a result, programmers are free to configure and deploy Oracle Tuxedo applications to multiple platforms without modifying the application code.          |
| Messaging paradigms                                | Different models of transferring messages between a client and a server. The Oracle Tuxedo ATMI messaging paradigms include request/response, conversations, queuing, publish-and-subscribe, and unsolicited notification.   |
| MIB—Management Information Base                    | The MIB is an interface that enables users to program and administer an Oracle Tuxedo ATMI environment easily. MIB operations enable users to perform all management tasks (monitoring, configuring, tuning, and so on). The MIB allows users to perform one task to one object at a time or to build toolkits with which to batch tasks and/or objects. For information about the MIB and the MIB interface, see Oracle Tuxedo Management Tools |



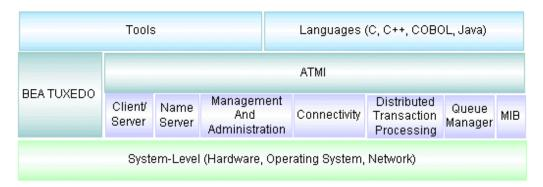
| Architectural Part   | Description  |
|--|--|
| Oracle Tuxedo Services (application processing services and administrative services) | Services and/or capabilities provided by the<br>Oracle Tuxedo ATMI environment<br>infrastructure for developing and administering<br>applications.   |
|  | The application processing services available to Oracle Tuxedo developers include data compression, data-dependent routing, data encoding, data encryption, load balancing, message prioritization, and service and event naming. These services are described in the discussions that follow.   |
|  | The administrative services available to Oracle Tuxedo administrators include startup and shutdown of an application, centralized application configuration, distributed application management, dynamic application reconfiguration, workstation management, security management, transaction management, message queuing management, and event management.   |
|  | The system administration processes that provide the administrative services are described in Oracle Tuxedo System Administration and Server Processes and Oracle Tuxedo Management Tools.   |
| Resource Manager   | A software product in which data is stored and available for retrieval through application-based queries. The resource manager (RM) interacts with the Oracle Tuxedo ATMI environment and implements the XA standard interfaces. The most common example of a resource manager is a database. Resource managers provide transaction capabilities and permanence of actions; they are the entities accessed and controlled within a global (distributed) transaction. |

## 2.2 What Can You Do Using ATMI?

The Application-to-Transaction Monitor Interface (ATMI), the Oracle Tuxedo API, is an interface for communications, transactions, and management of data buffers that works in all environments supported by the Oracle Tuxedo system. It provides the connection between application programs and the Oracle Tuxedo system. The ATMI is a simple interface for a comprehensive set of capabilities. It implements the X/Open DTP model of transaction processing.



Figure 2-2 Using the ATMI



The ATMI supports the following tasks:

- -Client initialization
- -Server naming
- -System messaging
- -Managing transactions
- -Dispatching of services
- -Managing buffers

The ATMI library offers you a variety of functions (routines, verbs) for defining and controlling global transactions in an Oracle Tuxedo ATMI application. Global transactions enable you to manage exclusive units of work spanning multiple programs and resource managers in your distributed application. All work in a single transaction is treated as a logical unit, so that if any one program cannot complete its task successfully, no work is performed by programs in the transaction.

The ATMI functions knit together distributed programs by enabling them to send and receive data. All ATMI functions send or receive data in typed buffers

The following table presents a list of ATMI functions for C and COBOL bindings, and the tasks they perform. The functions are grouped by task.

Table 2-1 Using the ATMI Functions

| Task              | C Function    | COBOL Function     | Task Description                         |
|-------------------|---------------|--------------------|--|
| Client membership | tpchkauth(3c) | TPCHKAUTH(3cbl)    | Check whether authentication is required |
|                   | tpinit(3c)    | TPINITIALIZE(3cbl) | Have a client join an application        |
|                   | tpterm(3c)    | TPTERM(3cbl)       | Have a client leave an application       |
| Buffer management | tpalloc(3c)   | N/A                | Create a message buffer                  |
|                   | tprealloc(3c) | N/A                | Resize a message buffer                  |
|                   | tpfree(3c)    | N/A                | Free a message buffer                    |
|                   | tptypes(3c)   | N/A                | Get a message type and subtype           |
| Message priority  | tpgprio(3c)   | TPGPRIO(3cbl)      | Get the priority of the last request     |



Table 2-1 (Cont.) Using the ATMI Functions

| Task                                  | C Function        | COBOL Function       | Task Description   |
|---------------------------------------|-------------------|----------------------|--|
|                                       | tpsprio(3c)       | TPSPRIO(3cbl)        | Set the priority of the  |
| Request/response communications       | tpcall(3c)        | TPCALL(3cbl)         | next request  Initiate a synchronous request/response to a service |
|                                       | tpacall(3c)       | TPACALL(3cbl)        | Initiate an asynchronous request (fanout)                          |
|                                       | tpgetrply(3c)     | TPGETRPLY(3cbl)      | Receive an asynchronous response                                   |
|                                       | tpcancel(3c)      | TPCANCEL(3cbl)       | Cancel an asynchronous request                                     |
| Conversational communications         | tpconnect(3c)     | TPCONNECT(3cbl)      | Begin a conversation with a service                                |
|                                       | tpdiscon(3c)      | TPDISCON(3cbl)       | Abnormally terminate a conversation                                |
|                                       | tpsend(3c)        | TPSEND(3cbl)         | Send a message in a conversation                                   |
|                                       | tprecv(3c)        | TPRECV(3cbl)         | Receive a message in a conversation                                |
| Message queuing communications        | tpenqueue(3c)     | TPENQUEUE(3cbl)      | Enqueue a message to a message queue                               |
|                                       | tpdequeue(3c)     | TPDEQUEUE(3cbl)      | Dequeue a message from a message queue                             |
| Publish-and-subscribe communications  | tpnotify(3c)      | TPNOTIFY(3cbl)       | Send an unsolicited message to a client                            |
|                                       | tpbroadcast(3c)   | TPBROADCAST(3cbl)    | Send messages to several clients                                   |
|                                       | tpsetunsol(3c)    | TPSETUNSOL(3cbl)     | Set unsolicited message call-back                                  |
|                                       | tpchkunsol(3c)    | TPCHKUNSOL(3cbl)     | Check the arrival of unsolicited messages                          |
|                                       | N/A               | TPGETUNSOL(3cbl)     | Get an unsolicited message   |
|                                       | tppost(3c)        | TPPOST(3cbl)         | Post an event message  |
|                                       | tpsubscribe(3c)   | TPSUBSCRIBE(3cbl)    | Subscribe to event messages  |
|                                       | tpunsubscribe(3c) | TPUNSUBSCRIBE(3c bl) | Unsubscribe to event messages                                      |
| Transaction                           | tpbegin(3c)       | TPBEGIN(3cbl)        | Begin a transaction  |
| management (see note at end of table) | tpcommit(3c)      | TPCOMMIT(3cbl)       | Commit the current transaction                                     |
|                                       | tpabort(3c)       | TPABORT(3cbl)        | Roll back the current transaction                                  |



| Task                  | C Function        | COBOL Function       | Task Description                    |
|-----------------------|-------------------|----------------------|-------------------------------------|
|                       | tpgetlev(3c)      | TPGETLEV(3cbl)       | Check whether in transaction mode   |
|                       | tpsuspend(3c)     | TPSUSPEND(3cbl)      | Suspend the current transaction     |
|                       | tpresume(3c)      | TPRESUME(3cbl)       | Resume a transaction                |
| Service entry and     | tpsvrinit(3c)     | TPSVRINIT(3cbl)      | Initialize a server                 |
| return                | tpsvrdone(3c)     | TPSVRDONE(3cbl)      | Terminate a server                  |
|                       | tpservice(3c)     | N/A                  | Prototype for a service entry point |
|                       | N/A               | TPSVCSTART(3cbl)     | Get service information             |
|                       | tpreturn(3c)      | TPRETURN(3cbl)       | End a service function              |
|                       | tpforward(3c)     | TPFORWAR(3cbl)       | Forward request                     |
| Dynamic advertisement | tpadvertise(3c)   | TPADVERTISE(3cbl)    | Advertise a service name            |
|                       | tpunadvertise(3c) | TPUNADVERTISE(3c bl) | Unadvertise a service name          |
| Resource management   | tpopen(3c)        | TPOPEN(3cbl)         | Open a resource manager             |
|                       | tpclose(3c)       | TPCLOSE(3cbl)        | Close a resource manager            |

Table 2-1 (Cont.) Using the ATMI Functions

#### Note:

The use of the Oracle Tuxedo ATMI transaction management functions is optional. Because Oracle Tuxedo also supports the X/Open TX transaction management functions, you may want to use those functions for transaction management.

#### See Also

- For detailed description of C functions in the table, see the C Functions reference page
- For detailed description of COBOL functions in the table, see the COBOL Functions reference page
- Using ATMI to Handle System and Application Errors in Administering an Oracle Tuxedo Application at Run Time

# 2.3 What Are the Oracle Tuxedo ATMI Messaging Paradigms?

Besides managing an application's server processes and managing transactions, Oracle Tuxedo ATMI also manages client/server communications, that is, allows



clients (and servers) to invoke an application service using any of the messaging paradigms identified in the following table.

| Oracle Tuxedo ATMI Messaging Paradigm | Description   |
|---------------------------------------|---|
| Request/response communication        | A simple type of dialogue involving a single client request and a single response from the called request/response server. Request/response transactions usually involve people and thus require immediate attention; they run in high-priority mode.                                     |
| Conversational communication          | A state-preserving connection—context kept from message to message—between a client and the called conversational server. Conversational transactions also usually involve people and thus require immediate attention; they run in high-priority mode.                                   |
| Message queuing communication         | Time-independent communication among clients and servers. Queued transactions can run as high-priority or low priority messages. The Oracle Tuxedo system includes its own bundled version of recoverable queues called /Q.   |
| Publish-and-subscribe communication   | Asynchronous routing of <i>events</i> among the clients and servers in an Oracle Tuxedo ATMI application. Publish-and-subscribe transactions usually run as high-priority messages. The Oracle Tuxedo system has a transactional publish-and-subscribe system called <i>EventBroker</i> . |
| Unsolicited notification messaging    | Communication from any client or server to any clients that were not requested or expected by those clients. Unsolicited notifications are handled by EventBroker.  |

- Request/Response Communication
- Conversational Communication
- Message Queuing Communication
- Publish-and-Subscribe Communication
- Unsolicited Communication

#### 2.3.1 Request/Response Communication

To implement request/response communication between ATMI clients and servers, the Oracle Tuxedo system uses interprocess communication (IPC) message queues. Queues are the key to connectionless communication. Each server is assigned an IPC message queue called a request queue, and each client is assigned a reply queue. Therefore, rather than establishing and maintaining a connection with a server, a client application can send requests to the server by putting those requests on the server's queue, and then check and retrieve messages from the server by pulling messages from its own reply queue.

The request/response model is used for both synchronous and asynchronous service requests.

- Synchronous Messaging
- Asynchronous Messaging

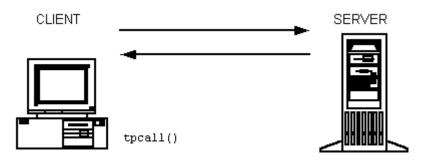


#### 2.3.1.1 Synchronous Messaging

In a synchronous call, a client sends a request to a server, which performs the requested action while the client waits. The server then sends the reply to the client, which receives the reply.

The following illustration shows the synchronous request/response communication.

Figure 2-3 Synchronous Request/Response Communication

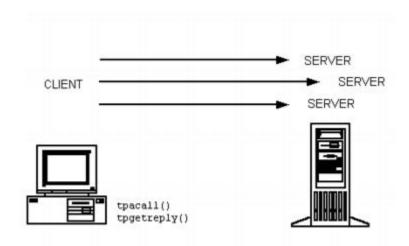


#### 2.3.1.2 Asynchronous Messaging

In an asynchronous call, the Oracle Tuxedo client does not wait for a service request it has submitted to finish before undertaking other tasks. Instead, after issuing a request, the client performs additional tasks (which may include issuing more requests). When a reply to the first request is available, the client retrieves it.

The following figure illustrates the asynchronous request/response communication.

Figure 2-4 Asynchronous Request/Response Communication



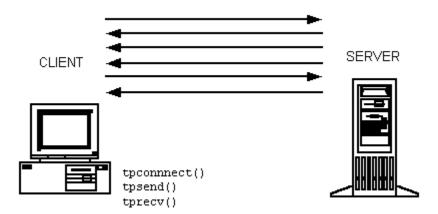


#### 2.3.2 Conversational Communication

Conversational communication is the Oracle Tuxedo system implementation of a human-like paradigm for exchanging messages between ATMI clients and servers. In this form of communication, a virtual connection is maintained between the client and server. Just as in a conversation between two people, a number of messages pass back and forth between the two entities until a conclusion is reached. Over the course of the communication, both sides "remember" the point (or state) of the conversation so that relatively long operations, such as adhoc queries, reports, and file transfers, can be supported. By default, conversational servers are available, but more can be spawned automatically if needed.

The Oracle Tuxedo system provides an API that can be used to create conversations in applications; specifically, to connect clients to servers, to send and receive messages, and to end the conversation.

Figure 2-5 Conversational Communication



Conversations can be nested but performance may be degraded as a result of doing so. Conversations may contain either transactions or service requests as appropriate. Although a conversational service can make service calls and establish conversations, those service calls and conversations cannot be forwarded. A conversation can be within the scope of—and controlled by—a transaction.

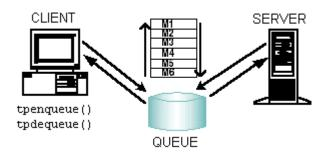
#### 2.3.3 Message Queuing Communication

The Oracle Tuxedo system offers a queue-based architecture known as /Q for ATMI applications that require persistent storage of data. The /Q component allows any client or server to store messages or service requests in queues and guarantees that any stored request is sent through the transaction protocol to ensure safe storage.

Oracle Tuxedo system queues can be ordered as *last in, first out* (LIFO) or *first in, first out* (FIFO), or on the basis of time or priority. A collection of queues is administered and referred to as a single entity known as a queue space.



Figure 2-6 Queue-Based Messaging



Application queues are appropriate if you must communicate in a time-independent fashion. Time-independence is a characteristic of programs that operate independently from one another and do not need to synchronize their communications simultaneously. Time-independent programs synchronize by leaving messages for each other in application queues. Messages can be dequeued in any of several ordering schemes, such as FIFO order, priority order, or time-based order. Oracle Tuxedo client and server programs can enqueue messages and dequeue messages from queues. More than one client and server can access the same queue.

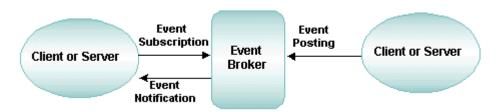
To use an application queue, your program must name the queue to be accessed and the queue space in which it resides. Your application can use more than one queue space and each space can contain more than one message queue.

Because application queues reside on a disk, the availability of stored messages is guaranteed even after machine failures. To determine when the use of application queues is appropriate, you need to determine when time-independent synchronization occurs in your business, for example, in filling orders. Orders can be enqueued to disk and depending on specific order criteria, such as items or shipment location, placed in different queue spaces. Within each queue space, you can determine additional criteria, such as cost, state, and so on.

#### 2.3.4 Publish-and-Subscribe Communication

The Oracle Tuxedo publish-and-subscribe component, known as *EventBroker*, provides a communication paradigm in which an arbitrary number of suppliers can post messages for an arbitrary number of subscribers. ATMI client and server processes using EventBroker communicate with one another based on a set of *subscriptions*. EventBroker acts like a newspaper delivery person who delivers newspapers only to customers who have paid for a subscription.

Figure 2-7 Posting and Subscribing to an Event





Event generators (either clients or servers) inform EventBroker of changes and problems as they occur. This process is called posting an event. EventBroker then matches the name of the event to an event name associated with a list of subscribers, and notifies each subscriber on the list of the event.

- Types of Events Reported
- How Events Are Reported

#### 2.3.4.1 Types of Events Reported

The Oracle Tuxedo system supports two different types of event reports:

- Application-defined event reports—allow application programs to post events when certain criteria are met. A banking application, for example, might post an event for withdrawals over a certain limit.
- System event reports—provide details about Oracle Tuxedo system events, such as server and network failures. When an event is posted by clients or servers, EventBroker matches the posted event's name to subscriber's of the same events and takes appropriate action determined by each subscription.

#### 2.3.4.2 How Events Are Reported

A process registers a subscription with EventBroker, indicating interest in a particular event. Subsequently, whenever EventBroker is notified by another process that the specified event has occurred, EventBroker reports the occurrence to any process that has subscribed for this event.

Subscriber

tpsubscribe()

Notify a client

Invoke a service. Enqueue Execute a

to queue

Figure 2-8 Event-based Messaging

EventBroker uses several mechanisms for publishing (that is, issuing notices of) events:

command

- Disk-based queuing
- Asynchronous service calls
- User log entries
- Unsolicited messages



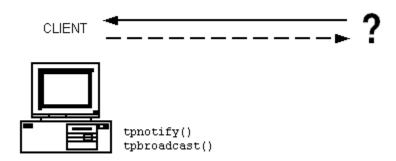
System commands

#### 2.3.5 Unsolicited Communication

The Oracle Tuxedo system offers a powerful communication paradigm called *unsolicited notification*. When unsolicited notification occurs, an ATMI client receives a message that it has never requested. This capability, which is managed by EventBroker, makes it possible for application clients to receive notification of application-specific events as they occur, without having to request notification explicitly in real time.

Unsolicited messages can be sent to client processes by name (tpbroadcast) or by an identifier received with a previously processed message (tpnotify). Messages sent via tpbroadcast can originate either in a service or in another client. You can target a narrow or wide audience. You can send a message with or without guaranteed delivery to an individual client through *point-to-point notification* (tpnotify), or you can send information to a group of clients (tpbroadcast). For example, a server may alert a single client that the account about which the client is inquiring has been closed. Or, a server may send a message to all the clients on a machine to remind the users that the machine will be shut down for maintenance at a specific time.

Figure 2-9 Unsolicited Notification Messaging



Any process that wants to be notified about a particular event (such as a machine being shut down for maintenance) can *register* a request, with the system, to be notified automatically. Once registered, a client or server is informed whenever the specified event occurs. This type of automatic communication about an event is called *unsolicited notification*.

Because there is no limit to the number of clients and servers that may generate events and receive unsolicited notification about such events, the task of managing this category of communication can become complex.

#### See Also

- Using the Request/Response Model (Synchronous Calls) in Tutorials for Developing Oracle Tuxedo ATMI Applications
- Using Conversational Communication in Tutorials for Developing Oracle Tuxedo ATMI Applications



- Oracle Tuxedo Message Queuing Servers
- Administering Your Application Queues Using Command-line Utilities
- Using Queue-based Communication in Tutorials for Developing Oracle Tuxedo ATMI Applications
- Oracle Tuxedo Publish-and-Subscribe Servers
- Managing Events Using EventBroker
- Using Event-based Communication in Tutorials for Developing Oracle Tuxedo ATMI Applications
- Using Unsolicited Notification in Tutorials for Developing Oracle Tuxedo ATMI Applications

## 2.4 What Are Nested and Forwarded Requests?

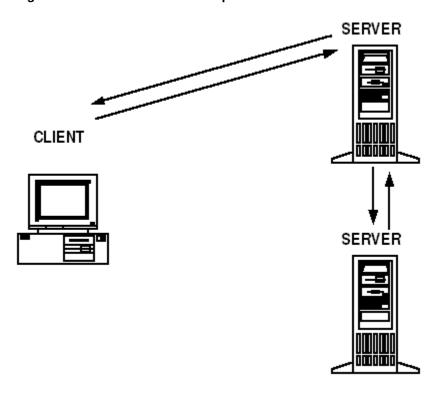
Nested and forwarded service requests allow Oracle Tuxedo services to act as ATMI clients and call other services.

- Nested Requests
- Forwarded Requests

#### 2.4.1 Nested Requests

Nesting works particularly well in a 3-tier client/server architecture (i.e., a system that comprises a presentation logic layer), a business logic layer, and a database layer. In such a system, the presentation layer is used to formulate a request for a particular business function that involves one or more queries to a database.

Figure 2-10 Nested Service Requests





- Benefit of Nested Requests
- Example of a Nested Service Request

#### 2.4.1.1 Benefit of Nested Requests

One benefit of using nested requests is that doing so enables you to keep your code small and reusable, such that each piece performs a limited task. However, if the services in your system are distributed across several servers, nested requests can lead to poor performance. While a nested request is being processed, the original service (that is, the service that issued the nested request) must wait for a response before continuing. Until a response is received, the original service cannot process another request. As a result, messages can get backed up in the request queue for the server on which this service resides.

#### 2.4.1.2 Example of a Nested Service Request

A customer uses a cash machine to transfer money from his or her savings account to her checking account. An Oracle Tuxedo application performs the work necessary to transfer the money. First, on behalf of the customer, the client issues a request for a service called TRANSFER, and the request is placed on a queue for a server that provides that service. Next, the TRANSFER service requests two other services, WITHDRAW and DEPOSIT, which are processed by a second server. The WITHDRAW and DEPOSIT services return responses to the TRANSFER service. Finally, TRANSFER sends a response to the client's response queue. When the client retrieves the response from the queue, the system displays a message on the screen of the cash machine, notifying the customer that the transfer is complete.

#### 2.4.2 Forwarded Requests

One alternative to nesting service requests is called request forwarding. Instead of processing a client's request, a service can pass the request to another service. The second service, also, can either process the request or pass it to another service.



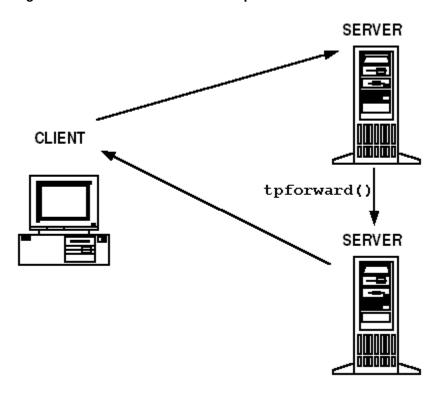


Figure 2-11 Forwarded Service Requests

There is no limit to the number of times a request can be forwarded. Because a service that forwards a request does not need to wait for a reply from the service receiving the request, forwarding, unlike nesting requests, does not block servers. Forwarding, however, is not supported by the X/Open protocol X/ATMI, which may be a problem in some applications.

#### See Also

- Using Nested Calls in Tutorials for Developing Oracle Tuxedo ATMI Applications
- Using Forwarded Calls in Tutorials for Developing Oracle Tuxedo ATMI Applications

## 2.5 How Does Oracle Tuxedo Process Messages?

All communication within the Oracle Tuxedo ATMI environment is accomplished by transferring messages. The Oracle Tuxedo system passes service request messages between ATMI clients and servers through operating system (OS) interprocess communications (IPC) message queues. System messages and data are passed between OS-supported, memory-based queues of clients and servers in *buffers*. In the Oracle Tuxedo ATMI environment, messages are packaged in typed buffers, buffers that contain both message data and data identifying the types of message data being sent.



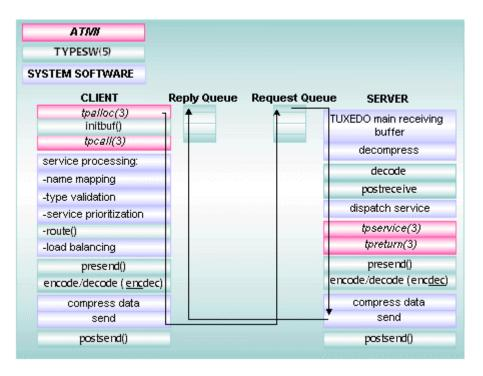


Figure 2-12 Processing a Request

A client uses an ATMI function to request a service by name. A *naming* facility is used to check the MIB to determine whether the specified service is currently available.

The Oracle Tuxedo system uses *data-dependent routing*, which is an automatic routing option to map messages that meet specific criteria (message value) to a specific server. If messages use data-dependent routing, the system uses the data in the buffer for the routing algorithm. This algorithm provides a method of selecting a group of servers that can process the service request.

To avoid burdening a few servers with many requests while leaving other servers that advertise the same services idle, the Oracle Tuxedo system maintains a set of metrics in the MIB that help it distribute service requests evenly across all servers. This practice is called *load balancing*.

A local service request may be prepared for a selected server and enqueued on that server's queue with a predefined priority. This practice is called *service prioritization*. Once the service request is on the server, the run-time system retrieves the message in priority order. The message is dispatched to the appropriate service and processed. Then the results are returned to the client queue.

Oracle Tuxedo system-provided software offers features that an application can automatically and routinely use during message processing. These features include data encoding and decoding, data compression and decompression, transactional context setting, and security processing, to name a few. In addition, the Oracle Tuxedo system software invokes application business logic by dispatching a service function and passing it to the appropriately preprocessed buffer.

The service routine is executed and returns a reply (also a typed buffer). The run-time system prepares the reply for the client by encoding the message automatically: it packages the data in such a way that it can be transmitted between machines on which different types of byte ordering are used, allowing data to cross network and



platform boundaries. The system then sends the message to the client. This process is called *data encoding*. The run-time system on the client retrieves the reply message, decodes it if necessary, and delivers the Field Manipulation Language (FML) buffers (or buffers of another message buffer type) to package the application data. Type validation, encoding, routing, and load balancing are performed as required. Service requests can be performed synchronously or asynchronously.

Remote requests travel through the local bridge to the remote machine, where the remote bridge simply acts as a client and the request is processed as if the client and server were on the same machine. The bridge provides standard data encoding/decoding and uses standard network transports to communicate. Bridges look like ordinary local servers to clients and servers.

Benefits of Service Request Processing

#### 2.5.1 Benefits of Service Request Processing

The benefits of service request processing include:

- Connectionless processing—this processing, coupled with direct client/server communication, reduces the overhead associated with establishing a connection.
- Reduced network traffic—service requests invoke potentially complex services on remote machines, sending only the minimum data required and receiving minimal results.

#### See Also

- What Are the Oracle Tuxedo ATMI Messaging Paradigms?
- What Are Typed Buffers?

## 2.6 What Are Typed Buffers?

All ATMI functions send or receive data using typed buffers. The Oracle Tuxedo system handles translations and data conversions between dissimilar machines. By using buffers, Oracle Tuxedo programs avoid the need to translate data that crosses different platforms with different data representations.

A buffer is a memory area that serves as a logical container for data. When a buffer contains no metadata (that is, no information about itself), it is an *untyped buffer*. When a buffer includes metadata such as information that can be stored in it (for example, a type and subtype, or string names that characterize a buffer), it is a *typed buffer*.

Typed buffers can be transmitted over any network, on any operating system, with any protocol supported by the Oracle Tuxedo system. They can also be used on platforms with different data representations. As a result, the use of typed buffers facilitates the tasks of translation and data conversion between dissimilar machines.

The Oracle Tuxedo system supports five sorts of typed buffers:

- STRING
- CARRAY
- VIEW
- FML
- XML



#### MBSTRING

You assign buffer types in the ENVFILE parameter defined in the MACHINES section of the Oracle Tuxedo (UBBCONFIG) configuration file. Assigning or overriding them in the ENVFILE parameter in the SERVERS section of the Oracle Tuxedo configuration file can make them unavailable to processes that require them.

Definitions of the various types of message buffers are provided in the description of  $tm\_typesw$  in tuxtypes(5) in the Oracle Tuxedo File Formats, Data Descriptions, MIBs, and System Processes Reference.

Characteristics of Buffer Types

## 2.6.1 Characteristics of Buffer Types

When you use ATMI communication functions, your application must first use <code>tpalloc</code> to get a buffer from the system, specifying its size, type, and optionally subtype. The Oracle Tuxedo system recognizes and processes the buffer type, so that your data is transmitted over any type of network, protocol, and operating system supported by the Oracle Tuxedo system. For descriptions of the different types of Oracle Tuxedo buffers, see Managing Typed Buffers in *Programming an Oracle Tuxedo ATMI Application Using C*.

#### See Also

 tuxtypes(5), typesw(5), and UBBCONFIG(5) in Oracle Tuxedo File Formats, Data Descriptions, MIBs, and System Processes Reference

## 2.7 What Is Data Compression?

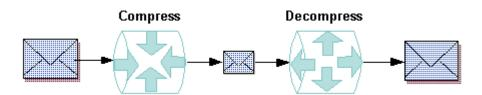
Data compression is the process of shrinking an application buffer so that it can be transmitted more quickly across a network or to a remote domain. By setting a maximum size for an application buffer, you can make sure that compression is triggered automatically for application buffers that match or exceed a specified size. When the buffer arrives at its destination, its data is decompressed, that is, restored to its original size.

Data compression, performed before files are shipped between machines, improves network performance. The process of compression enhances security slightly because it involves scrambling the data.



Data compression also occurs frequently during encryption.

Figure 2-13 Data Compression





## 2.8 What Is Data-Dependent Routing?

The Oracle Tuxedo system uses an operation called data-dependent routing to enable a client to send requests for the same service to multiple copies of that service. Which copy of the service eventually accepts and processes the request is determined by the data in the request message. Once an administrator has set up data-dependent routing for an application, client requests can be routed automatically to servers based on the data in the requests.

When an application includes multiple copies of the same service, each copy is assigned a unique purpose, just as the first volume of a multivolume encyclopedia contains entries that begin with the letter "A." A list of all copies of the service, along with identifying information about the purpose of each, is kept in a set of routing tables in the Oracle Tuxedo bulletin board (the dynamic part of the MIB). When the system receives a client request, it finds an identifying string in the request message and searches the routing tables in the bulletin board for the same string. On the basis of this match, the system identifies the appropriate server to which it can forward the client request.



The bulletin board routing tables can be modified as necessary.

- Uses of Data-Dependent Routing
- Example of Data-Dependent Routing with a Horizontally Partitioned Database
- Example of Data-Dependent Routing with Rule-Based Servers
- Example of Data-Dependent Routing with a Distributed Application

### 2.8.1 Uses of Data-Dependent Routing

Data-dependent routing is useful when clients issue service requests to:

- Horizontally partitioned databases
- Rule-based servers
- Distributed applications

A horizontally partitioned database is an information repository that has been divided into segments, each of which is used to store a different category of information. This arrangement is similar to a library in which each shelf of a bookcase holds books for a different category (for example, biography, fiction, and so on).

A rule-based server is a server that determines whether service requests meet certain, application-specific criteria before forwarding them to service routines. Rule-based servers are useful when you want to handle requests that are almost identical by taking slightly different actions for business reasons.

A distributed application consists of one or more local or remote clients that communicate with one or more servers on several machines linked through a network. A client (or server acting as a client) issues a request for a particular service. The *address* of the request is determined by data (carried in the same buffer that conveys the request), identifying the server that can fulfill the request. More than one server may be able to do so. The Oracle



Tuxedo system selects a server to receive the request by matching the data to the routing criteria provided in the bulletin board.

## 2.8.2 Example of Data-Dependent Routing with a Horizontally Partitioned Database

Suppose two clients in a banking application issue requests for the current balance in two accounts: Account 3 and Account 17. If data-dependent routing is being used in the application, then the Oracle Tuxedo system performs the following actions:

- 1. Gets the account numbers for the two service requests (3 and 17).
- Checks the routing tables on the Oracle Tuxedo bulletin board that show which servers handle which range of data. (In this example, server 1 handles all requests for Accounts 1 through 10; server 2 handles all requests for Accounts 11 through 20.)
- Sends each request to the appropriate server. Specifically, the system forwards the request about Account 3 to server 1, and the request about Account 17 to server 2.

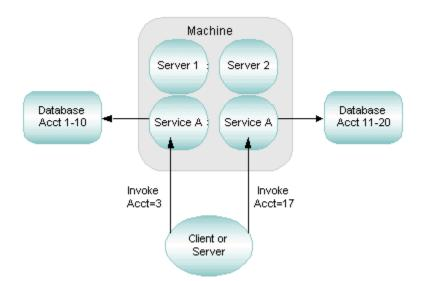


Figure 2-14 Data-Dependent Routing with a Horizontally Partitioned Database

#### 2.8.3 Example of Data-Dependent Routing with Rule-Based Servers

A banking application includes the following rules:

- Customers can withdraw up to \$500 without entering a special password.
- Customers must enter a special password to withdraw more than \$500.

Two clients issue withdrawal requests: one for \$100 and one for \$800. If datadependent routing is enabled to support the withdrawal rules, the Oracle Tuxedo system performs the following actions:

1. Gets the amount specified for withdrawal in the two service requests (\$100 and \$800).



- Checks the routing tables on the Oracle Tuxedo bulletin board that show which servers handle request for the amount being requested. (In this example, server 1 handles all requests to withdraw amounts up to \$500; server 2 handles all requests to withdraw amount over \$500.)
- 3. Sends each request to the appropriate server. Specifically, the system forwards the request for \$100 to server 1 and the request for \$800 to server 2.

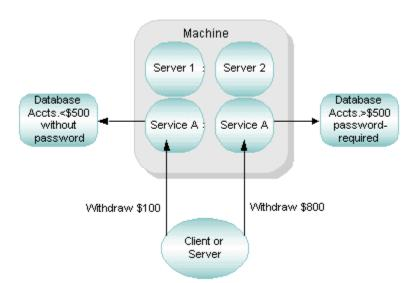


Figure 2-15 Data-Dependent Routing with Rule-Based Servers

## 2.8.4 Example of Data-Dependent Routing with a Distributed Application

The following figure shows how client requests are routed to servers in a distributed application. In this example, a banking application called bankapp uses data-dependent routing. bankapp has three server groups (BANK1, BANK2, and BANK3) and two routing criteria (Account ID and Branch ID). The services WITHDRAW, DEPOSIT, and INQUIRY are routed using the Account ID field; the services OPEN and CLOSE are routed using the Branch ID field.



Bank2 - Branch ID: 5-7 Bank1 - Branch ID: 1-4 Account ID: 50000-79999 Account ID: 10000-49999 DBBL **BBL BBL** Server Client Server Client BEA BB BEA Application Application BB TUXEDO TUXEDO Servers Code Code Servers ATMI ATML Services ATML ATMI Services Withdraw Withdraw BEA BEA Deposit Deposit TUXEDO TUXEDO Inquiry Inquiry Bridge Bridge Network Bank3 - Branch ID: 8-10 Account\_ID: 80000-109999 **BBL** Bridge BB Client Server Servers BEA Application Services TUXEDO Code ATML ATMI Withdraw BEA Deposit TUXEDO Inquiry

bankapp - Sample Banking Application

Figure 2-16 Sample Banking Application Using Routing Criteria

In the preceding figure, requests are routed as indicated in the following table:

| Requests such as Withdrawals, Deposits, Inquiries, and Openings or Closings of the Following Accounts | Routed |
|---|--------|
| Numbers 10000–49999 for branches 1–4  | Bank1  |
| Numbers 50000–79999 for branches 5–7  | Bank2  |
| Numbers 80000–109999 for branches 8–10  | Bank3  |

## 2.9 What Are Encoding and Decoding of Data?

Encoding and *decoding* enable messages with different data representations (for example, byte ordering or character sets) to be transferred between machines. The Oracle Tuxedo system encodes and decodes data to a machine-independent representation for transmission to other machines involved in an Oracle Tuxedo application.

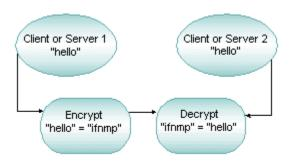
The Oracle Tuxedo system employs, by default, the External Data Representation (XDR) algorithm, which can be customized by replacing the Oracle Tuxedo system functions with user-written functions. Encoding and decoding are used only between machines and only when a remote machine uses a data representation other than the one used on the local machine. Encoding and decoding allow machines with different data architectures to operate within a heterogeneous Oracle Tuxedo system. Programmers can manage data in representations natural to their own environments.

The Oracle Tuxedo system uses buffer types to determine the type of fields contained in a message, and to perform the mapping required for coding tasks. This mapping is not performed by unstructured buffer types such as  $x_{\texttt{OCTET}}$  and CARRAY. Thus, developers using  $x_{\texttt{OCTET}}$  and CARRAY buffers are free to deploy in mixed-machine environments.

## 2.10 What Is Data Encryption?

*Encryption* is the act of converting a message into a coded format that is unintelligible to all users except the user for which the message is intended. When an encrypted message arrives at its destination, it is decrypted, that is, converted back to its original format.

Figure 2-17 Data Encryption



Encryption does not increase the number of bits in the data, but it adds processing time to the task of sending a message. Because data is compressed during encryption, however, lost processing time may be bought back, since less data is being sent across the network. When data is compressed, there is also a moderate boost to security, because the data is somewhat scrambled during compression.

## 2.11 What Is Load Balancing?

Load balancing is a technique used by the Oracle Tuxedo system for distributing service requests evenly among servers that offer the same service. Load balancing avoids overburdening some servers while leaving others idle or infrequently used. Before sending a request to a service routine, the Oracle Tuxedo system identifies all servers capable of handling the request and selects the one most appropriate for maintaining a balanced load across all the servers in the configuration.

Load refers to a number assigned to a service request based on the amount of time required to execute that service. Loads are assigned to services so that the Oracle Tuxedo system can understand the relationship between requests. To keep track of the amount of work, or total load, being performed by each server in a configuration, the administrator assigns a *load factor* to every service and service request. A load factor is a number indicating the amount of



time needed to execute a service or a request. On the basis of these numbers, statistics are generated for each server and maintained on the bulletin board on each machine. Each bulletin board keeps track of the cumulative load associated with each server, so that when all servers are busy, the Oracle Tuxedo system can select the one with the lightest load.

You can control whether a load-balancing algorithm is used on the system as a whole. Such as algorithm should be used only when necessary, that is, only when a service is offered by servers that use more than one queue. Services offered by only one server, or by multiple servers in a *Multiple Server*, *Single Queue* (MSSQ) do not need load balancing. The LDBAL parameter for these services should be set to N. In other cases, you may want to set LDBAL to Y.

To determine how to assign load factors (in the SERVICES section of UBBCONFIG), run an application for a long period of time and note the average time it takes to perform each service. Assign a LOAD value of 50 (LOAD=50) to any service that takes roughly the average amount of time. Any service taking longer than average should have a LOAD>50; any service taking less than the average should have a LOAD<50.

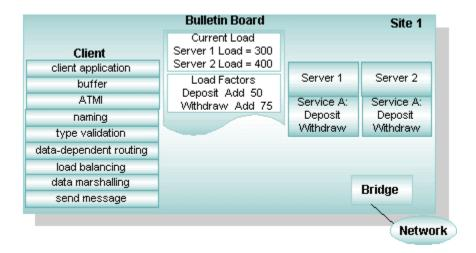


Figure 2-18 Load Balancing

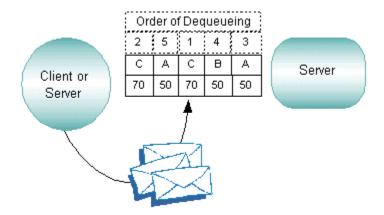
# 2.12 What Is Message Prioritization?

Priorities determine the order in which service requests are dequeued by a server. Priority is assigned by a client to individual services and can range from 1 to100, where 100 represents the highest priority.

All services are assigned a starting priority of 50. A server's starting priority can be changed during application configuration. After you have defined your set of services, you can assign the appropriate priorities to them. For example, your business may require that some services have a relatively high priority of 70, which means those services are dequeued before those with the lower priority of 50. In the following illustration, a server offers services A (with a priority of 50), B (with a priority of 50), and C (with a priority of 70).



Figure 2-19 Prioritization of Messages



A request for service C is always dequeued before a request for A or B due to the higher priority of C. Requests for A and B have equal priority. This feature is useful in applications in which not all requests are equally urgent or important.

A "starvation prevention" mechanism prevents low-priority messages from waiting endlessly on the queue. Every tenth message is dequeued in *first in, first out* (FIFO) order regardless of priority; the first through the ninth messages are dequeued in order of priority.

# 2.13 What Is Meant by Naming?

The Oracle Tuxedo system uses three naming devices: service names, message queue names, and event names. Names can be any words or alphanumeric strings, as long as they do not begin with a period (.). Because administrative servers use the Oracle Tuxedo system infrastructure, system and application resources must be clearly distinguished.

- Naming Services
- Naming Events

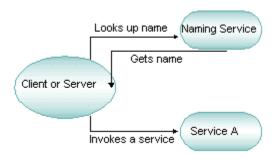
## 2.13.1 Naming Services

When services are named, an application component can locate another component through a name. Names can be simple words (such as "deposit") or alphanumeric strings (such as "deposit2"). Names should be selected on the basis of the scope of the application and a map that contains the global picture of the relationships among application components. These maps or services are like the pages in a telephone book for application components.

When an Oracle Tuxedo system server is activated, the bulletin board advertises the names of its services. Service names are associated with a server's physical address so that requests can be routed to that server. Names that programmers use in their applications are completely location transparent. When a client program asks for a service by name, the Oracle Tuxedo system consults its name registry in the bulletin board. The name registry provides the information necessary to convert the string name (for example, TICKET) to a machine name and the physical address of a server that advertises that service. The Oracle Tuxedo system then sends the request to the appropriate server.



Figure 2-20 Locating a Service by Name



## 2.13.2 Naming Events

The Oracle Tuxedo system offers a publish-and-subscribe mechanism: clients and servers can dynamically register or unregister a standing request to receive alerts (or messages) when a particular event occurs. Other clients and servers post user-defined or system events as they occur in the application. When a client or server no longer needs to be notified about a particular event, the relevant subscription can be cancelled.

# 2.14 What is Client/Server Affinity?

Client/Server Affinity allows you to:

- Put resources (such as database connection objects or handlers) into the user server-side context when the affinity session is created, and
- Retain the resources in consequent requests that are involved in the same session.

The Oracle Tuxedo Client/Server Affinity provides the flexibility to set up a simple session-aware application model. It creates a "virtual" request routing scope using the Oracle Tuxedo ATMI RPC infrastructure. When a session is established, all subsequent calls are impacted by the routing scope until the session is terminated (explicitly or implicitly).

Configuring the UBBCONFIG and TM MIB Files

## 2.14.1 Configuring the UBBCONFIG and TM\_MIB Files

To initiate C/SA, you must configure the follwing:

- UBBCONFIG \*SERVICES section
- TM MIB
  - T\_SERVICE Class Definition
  - T\_SVCGRP Class Definition
- Client/Server Affinity UBBCONFIG Example



## 2.14.1.1 Client/Server Affinity UBBCONFIG Example

#### **Listing 2 Client/Server Affinity UBBCONFIG Example**

\*SERVICES

SVCSTART SESSIONROLE=BEGIN AFFINITYSCOPE=SERVER AFFINITYSTRICT=MANDATORY SVCSTOP SESSIONROLE=END

For more information, see UBBCONFIG(5) and TM\_MIB(5) in the File Formats, Data Descriptions, MIBs, and System Processes Reference in the Oracle Tuxedo Reference Guide.

#### See Also

Publish-and-Subscribe Communication



# Oracle Tuxedo System Administration and Server Processes

The following sections describe the core Oracle Tuxedo system administration and server processes that together form the infrastructure for ATMI applications built on the Oracle Tuxedo system:

- Oracle Tuxedo ATMI Infrastructure
- Oracle Tuxedo Administration Processes
- Oracle Tuxedo Workstation Servers
- Oracle Tuxedo Authentication Server
- Oracle Tuxedo Transaction Management Server
- Oracle Tuxedo Message Queuing Servers
- Oracle Tuxedo Publish-and-Subscribe Servers
- Oracle Tuxedo Domains (Multiple-Domain) Servers
- System Services Available to Different Types of Oracle Tuxedo Configurations

## 3.1 Oracle Tuxedo ATMI Infrastructure

The following categories of Oracle Tuxedo system processes provide an infrastructure for the efficient routing, dispatching, and management of application service requests, application queues, and event postings and notifications for ATMI applications:

- Oracle Tuxedo administration processes
- Oracle Tuxedo Workstation server processes
- Oracle Tuxedo authentication server process
- Oracle Tuxedo transaction management server process
- Oracle Tuxedo message queuing server processes
- Oracle Tuxedo publish-and-subscribe server processes
- Oracle Tuxedo Domains (multiple-domain) server processes

Before exploring these categories of Oracle Tuxedo system processes, you should have a good understanding of the following important Oracle Tuxedo terms and concepts.

- Oracle Tuxedo Domain
- Oracle Tuxedo Configuration File
- Oracle Tuxedo Master Machine
- Oracle Tuxedo TUXCONFIG Environment Variable
- Oracle Tuxedo TUXDIR Environment Variable
- Oracle Tuxedo Bulletin Board



### 3.1.1 Oracle Tuxedo Domain

An Oracle Tuxedo domain, also known as an Oracle Tuxedo application, is a set of the Oracle Tuxedo system, client, and server processes administered as a single unit from a single Oracle Tuxedo configuration file. An Oracle Tuxedo domain consists of many system processes, one or more application client processes, one or more application server processes, and one or more computer machines connected over a network.

The following figure presents a high-level view of an Oracle Tuxedo domain:

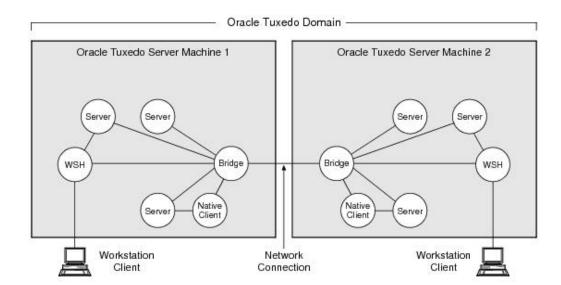


Figure 3-1 High-Level View of an Oracle Tuxedo Domain

In Oracle Tuxedo terminology, a *domain* is the same as an *application*—a business application; both terms are used as synonyms throughout the Oracle Tuxedo user documentation. Examples of business applications currently running on Oracle Tuxedo are airline and hotel reservation systems, credit authorization systems, stockbrokerage systems, banking systems, and automatic teller machines.

The application processes running on the client side of an Oracle Tuxedo client/server application are usually referred to as *application clients* or simply *clients*. The application processes running on the server side of an Oracle Tuxedo client/server application are usually referred to as *application servers*.



Often, the term *domain*, or *application*, is intended to mean the server-side software of an Oracle Tuxedo client/server application.

## 3.1.2 Oracle Tuxedo Configuration File

Each Oracle Tuxedo domain is controlled by a configuration file in which installationdependent parameters are defined. The text version of the configuration file is referred to as *UBBCONFIG*, although the configuration file may have any name, as long as the content of the file conforms to the format described on reference page *UBBCONFIG*(5) in *Oracle Tuxedo File Formats, Data Descriptions, MIBs, and System Processes Reference*. Typical configuration filenames begin with the string ubb, followed by a mnemonic string, such as simple in the filename ubbsimple.

The UBBCONFIG file for an Oracle Tuxedo domain contains all the information necessary to boot the application, such as lists of its resources, machines, groups, servers, available services, and so on. It consists of nine sections, five of which are required for all configurations: RESOURCES, MACHINES, GROUPS, SERVERS, and SERVICES.

The binary version of the <code>UBBCONFIG</code> file is referred to as <code>TUXCONFIG</code>. As with <code>UBBCONFIG</code>, the <code>TUXCONFIG</code> file may be given any name; the actual name is the device or system filename specified in the <code>TUXCONFIG</code> environment variable.

## 3.1.3 Oracle Tuxedo Master Machine

The master machine, or master node, for an Oracle Tuxedo domain is a server machine containing the domain's <code>UBBCONFIG</code> file, and is designated as the master machine in the <code>RESOURCES</code> section of the <code>UBBCONFIG</code> file. Starting, stopping, and administering the one or more server machines in an Oracle Tuxedo domain is done through the master machine.

The master machine for an Oracle Tuxedo domain also contains the master copy of the <code>TUXCONFIG</code> file. Copies of the <code>TUXCONFIG</code> file are propagated to every other server machine—referred to as *non-master machines*—in an Oracle Tuxedo domain whenever the Oracle Tuxedo system is booted on the master machine.

In a multiple-machine domain running different releases of the Oracle Tuxedo system software, the master machine must run the highest release of the Oracle Tuxedo system software in the domain.

## 3.1.4 Oracle Tuxedo TUXCONFIG Environment Variable

The <code>TUXCONFIG</code> environment variable defines the location on the master machine where the tmloadcf(1) command loads the binary <code>TUXCONFIG</code> file. It must be set to an absolute pathname ending with the device or system filename where <code>TUXCONFIG</code> is to be loaded.

The TUXCONFIG pathname value is designated in the MACHINES section of the UBBCONFIG file. It is specified for the master machine and for every other server machine in the Oracle Tuxedo domain. When copies of the binary TUXCONFIG file are propagated to non-master machines during system boot, the copies are stored on the non-master machines in accordance to the TUXCONFIG pathname values.

## 3.1.5 Oracle Tuxedo TUXDIR Environment Variable

The TUXDIR environment variable defines the installation directory of the Oracle Tuxedo system software on the master machine. It must be set to an absolute pathname ending with the name of the installation directory.

The TUXDIR pathname value is designated in the MACHINES section of the UBBCONFIG file. It is specified for the master machine for every other server machine in the Oracle Tuxedo domain.



### 3.1.6 Oracle Tuxedo Bulletin Board

The Oracle Tuxedo system uses the <code>TUXCONFIG</code> file to set up a *bulletin board* (BB) on each server machine in an Oracle Tuxedo domain. When an Oracle Tuxedo server process becomes active, it advertises the names of its services in the bulletin board. Some information in the bulletin board is global and is replicated on every server machine in the Oracle Tuxedo domain (for example, the names and locations of all servers offering a particular service). Other information is local and is visible only on the local bulletin board (for example, the actual number and type of client requests currently waiting on a local server request queue).

The bulletin board provides location and namespace transparency within an Oracle Tuxedo domain. Location transparency means that Oracle Tuxedo client and server processes do not have to be aware of the location of a resource within the Oracle Tuxedo domain. Namespace transparency means that Oracle Tuxedo client and server processes can use the same naming conventions (and namespace) to locate any resource in the Oracle Tuxedo domain.

#### See Also

- How to Create a Configuration File in Setting Up an Oracle Tuxedo Application
- Creating the Configuration File for a Distributed ATMI Application in Setting Up an Oracle Tuxedo Application

## 3.2 Oracle Tuxedo Administration Processes

The Oracle Tuxedo administration processes automate most of the management tasks for a distributed application, including:

- Starting up and shutting down an application
- Dynamically reconfiguring an application

This discussion focuses only on the administration processes that set up and manage the bulletin board in an Oracle Tuxedo single-machine or multiple-machine application (domain):

- Single-machine application—one or more local or remote application clients communicating with one or more application servers that reside on the same server machine and belong to an Oracle Tuxedo domain.
- Multiple-machine application—one or more local or remote application clients
  communicating with one or more application servers that reside on multiple server
  machines and belong to an Oracle Tuxedo domain. Oracle Tuxedo Bridge
  processes send and receive service requests between the server machines, and
  route requests to locally running system or application server processes.

For a description of the administration processes used to start up, shut down, and dynamically reconfigure an Oracle Tuxedo application, see Oracle Tuxedo Management Tools

- What Is the Role of the Bulletin Board?
- What Is the Role of the Bulletin Board Liaison?
- What Is the Distinguished Bulletin Board Liaison (DBBL)?



## 3.2.1 What Is the Role of the Bulletin Board?

The *bulletin board* (BB) is a memory segment in which all the application configuration and dynamic processing information is held at run time for an Oracle Tuxedo application. It provides the following functionality:

- Assigns service requests to specific servers. When a service is called, the bulletin board looks up servers that offer the requested service. Based on this information, and any data-dependent routing criteria, the bulletin board places the request data on the request queue of a valid server.
- Maintains dynamic information about the state of an application, such as how many requests are waiting on a given server's queue and how many requests have been processed.
- Provides server location transparency, allowing an application to be developed independently of deployment. Therefore, development and deployment costs are minimized.
- Supports service name aliases, allowing multiple names to be assigned to the same service. This capability is useful for constructing interpreters, such as gateways.

Each server machine in an Oracle Tuxedo application contains a bulletin board.

### 3.2.2 What Is the Role of the Bulletin Board Liaison?

The Bulletin Board Liaison (BBL) is an Oracle Tuxedo administration process running on each server machine in an Oracle Tuxedo application that coordinates changes to the local bulletin board and verifies the sanity of the software programs that are active on the local machine. There is one and only one BBL running on each server machine—including the master machine—in an Oracle Tuxedo domain.

**Bulletin Board** Liaison ULOG **Bulletin Board Directory of Services** Withdraw Client Server Inquiry BEA TUXEDO Application Replies Requests Code MITA ATMI Withdraw **BEA TUXEDO** Inquiry Workstation Workstation Listener Handler

Figure 3-2 Bulletin Board and Bulletin Board Liaison



## 3.2.3 What Is the Distinguished Bulletin Board Liaison (DBBL)?

The Distinguished Bulletin Board Liaison (DBBL) is the Oracle Tuxedo administration process that makes it possible to distribute an application across multiple server machines. The DBBL ensures that the Bulletin Board Liaison (BBL) server on each server machine is alive and functioning correctly. The DBBL runs on the master machine of an application and communicates directly with all administration facilities.

The DBBL ensures that configuration and service addressing information is replicated to the bulletin board on each server machine in the configuration. Servers located on remote machines are accessed through the Bridge process running on the local machine. Servers on the local machine are accessed directly. All local communications are performed through high performance operating system message queues. Remote communications are performed in two phases. First, service requests are forwarded to a remote machine through the (local) Bridge. Second, when a request reaches the remote machine, operating system messages are used to send the request to the appropriate server process.

#### Note:

An Oracle Tuxedo single-machine application may or may not have a DBBL process running, depending on the value of the MODEL parameter in theresources section of the UBBCONFIG file. If MODEL=SHM, no DBBL process is running; if MODEL=MP, a DBBL process and a Bridge process are running. The advantage of having a DBBL is that it periodically checks the health of the BBL and restarts it if it terminates. The disadvantage is that two additional system processes are running: the DBBL and the Bridge.

#### See Also

Distributing ATMI Applications Across a Network in Setting Up an Oracle Tuxedo Application

Setting Up the Network for a Distributed Application in Setting Up an Oracle Tuxedo Application

Managing the Network in a Distributed Application in Administering an Oracle Tuxedo Application at Run Time

## 3.3 Oracle Tuxedo Workstation Servers

The Oracle Tuxedo Workstation server processes allow Workstation clients—remote ATMI clients—to reside on a remote machine that does not have a full Oracle Tuxedo server-side installation, that is, a machine that does not support Oracle Tuxedo administration servers or a bulletin board. All communication between a Workstation client and the Oracle Tuxedo server application takes place over the network.

Workstation clients need enough of the Oracle Tuxedo system software to package the information associated with a request. They can then send that information to a pair of Workstation Listener (WSL) and Workstation Handler (WSH) server processes running in an Oracle Tuxedo application that supports all the Oracle Tuxedo system software, including ATMI functions and networking software. The following figure



shows how the WSL and WSH processes connect Workstation clients to the Oracle Tuxedo server application.

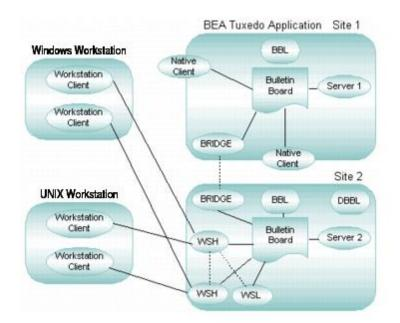


Figure 3-3 Handling Workstation Clients

- What is the Role of the Workstation Listener?
- What is the Role of the Workstation Handler?

## 3.3.1 What is the Role of the Workstation Listener?

The Workstation Listener (WSL) is an Oracle Tuxedo listening process, running on an Oracle Tuxedo server machine, that accepts connection requests from Workstation clients and assigns connections to a Workstation Handler also running on the server machine. It also manages the pool of Workstation Handler processes, starting and stopping them in response to load demands.

An administrator can define several WSLs in an Oracle Tuxedo domain to distribute and balance the workstation communication load across multiple server machines.

## 3.3.2 What is the Role of the Workstation Handler?

The Workstation Handler (WSH) is an Oracle Tuxedo gateway process, running on the Oracle Tuxedo server machine, that handles communications between Workstation clients and the Oracle Tuxedo server application. A WSH process resides within the administrative domain of the application and is registered in the local Oracle Tuxedo bulletin board as a client.

Each WSH process can manage multiple Workstation clients. A WSH multiplexes all requests and replies with a particular Workstation client over a single connection.

See Also



- Using the Oracle Tuxedo ATMI Workstation Component
- Administering Security in Using Security in ATMI Applications
- UBBCONFIG(5), WS\_MIB(5), and WSL(5) in Oracle Tuxedo File Formats, Data Descriptions, MIBs, and System Processes Reference

## 3.4 Oracle Tuxedo Authentication Server

The Oracle Tuxedo authentication server, named AUTHSRV, allows system administrators to configure the additional security needed to authenticate and authorize Workstation clients. AUTHSVR provides a single service, which verifies whether the user has the correct authentication level.

Administrators can configure Oracle Tuxedo applications with incremental levels of authentication and authorization. Administrators can configure an application so that all servers except AUTHSVR have restricted access to shared resources, such as shared memory and message queues.

Application designers can replace AUTHSVR with an authentication server that implements logic specific to their application. For example, a company may want to develop a custom authentication server so that it can use the popular Kerberos mechanism for authentication.

#### See Also

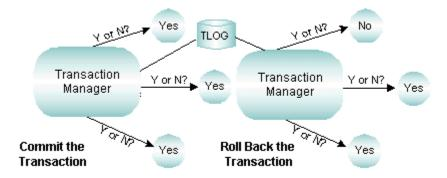
Administering Security in Using Security in ATMI Applications

AUTHSVR(5) in Oracle Tuxedo File Formats, Data Descriptions, MIBs, and System Processes Reference

# 3.5 Oracle Tuxedo Transaction Management Server

The Oracle Tuxedo transaction management server, named TMS, is responsible for coordinating global transactions, on behalf of Oracle Tuxedo ATMI applications, from their point of origin—typically on the client—across one or more server machines, and then back to the originating client. TMS tracks transaction participants and supervises a two-phase commit protocol, ensuring that transaction commit and rollback are properly handled at each site.

Figure 3-4 Transaction Manager Servers at Work





- Coordinating Operations
- Tracking Participants with a Transaction Log

## 3.5.1 Coordinating Operations

To coordinate all the performed operations and all the modules affected by a transaction,  $\tiny{TMS}$  directs the actions of one or more resource managers, such as relational databases, hierarchical databases, filesystems, document stores, message queues, and other back-end services. Together,  $\tiny{TMS}$  and the resource managers maintain the atomicity of a transaction, but it is  $\tiny{TMS}$  that actually manages the two-phase commit protocol and the recovery (if needed) for the transaction.

## 3.5.2 Tracking Participants with a Transaction Log

In the transaction log (TLOG), TMS logs a global transaction only after receiving all "yes" replies from the global transaction participants at the end of the first phase of a two-phase commit. A TLOG record indicates that a global transaction should be committed; no TLOG record indicates that the transaction should be rolled back. Each server machine in an Oracle Tuxedo domain should have its own TLOG.

#### See Also

- Configuring Your ATMI Application to Use Transactions in Setting Up an Oracle Tuxedo Application
- Using Transactions in Tutorials for Developing BEA Tuxedo ATMI Applications
- TM\_MIB(5) Oracle Tuxedo File Formats, Data Descriptions, MIBs, and System Processes Reference

# 3.6 Oracle Tuxedo Message Queuing Servers

The Oracle Tuxedo message queuing servers provide for time-independent communication among clients and servers in an Oracle Tuxedo ATMI application. They make it possible for an application, within a global transaction, to store client and server generated messages to stable storage for processing later. A client or server process involved in message queuing communications decides when it wants to retrieve a message off its queue.

The Oracle Tuxedo message queuing servers consist of a "message queue manager" server named TMQFORWARD.

- · What is the Role of the TMQUEUE Server?
- · What is the Role of the TMQFORWARD Server?

## 3.6.1 What is the Role of the TMQUEUE Server?

The TMQUEUE server stores (enqueues) and retrieves (dequeues) messages on behalf of clients and servers. The following figure shows how TMQUEUE works.



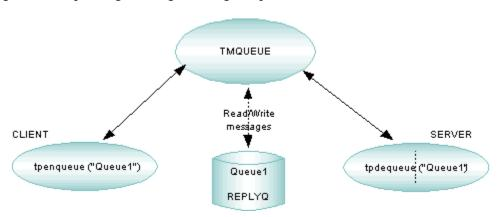


Figure 3-5 Queuing Messages Using TMQUEUE

## 3.6.2 What is the Role of the TMQFORWARD Server?

The TMQFORWARD server dequeues messages and forwards them to the appropriate servers for processing. TMQFORWARD is needed only if queued messages require a service call. For example, a queue may be used (on an Oracle Tuxedo client or server) for interprocess communication in which one process places the message on the queue and another removes it. The following figure shows how TMQFORWARD works.

**TMQFORWARD TMQUEUE** All enquéues ·Read/write Poll Queue1 for, réquests Synchronous call dequéues messages Put replies on REPLYQ SERVER CLIENT SERVICE Queue1 tpenqueue ("Queue1") tpdequeue ("REPLYQ") tpreturn() Queue1 Queue2 Queue3 REPLYQ

Figure 3-6 Storing and Forwarding Messages Using TMQFORWARD

#### See Also

- Administering Your Application Queues Using Command-Line Utilities
- Using the ATMI /Q Component
- tpenqueue(3c) and tpdequeue(3c) in BEA Tuxedo ATMI C Function Reference
- APPQ\_MIB(5), TMQUEUE(5), TMQFORWARD(5), and UBBCONFIG(5) in Oracle Tuxedo File Formats, Data Descriptions, MIBs, and System Processes Reference



## 3.7 Oracle Tuxedo Publish-and-Subscribe Servers

The Oracle Tuxedo publish-and-subscribe servers provides asynchronous routing of application and system events among the processes running in an Oracle Tuxedo ATMI application. An event is a state change or other occurrence in an application program or the Oracle Tuxedo system that may be of interest to an administrator, an operator, or the software. Examples of events are "a stock traded at or above a specified price" or "a network failure occurred."

The Oracle Tuxedo publish-and-subscribe servers consist of an "application event" server named TMUSREVT and a "system event" server named TMSYSEVT. The TMUSREVT server handles application events on behalf of clients and servers, and the TMSYSEVT server handles system events on behalf of clients and servers. The following figure shows how TMUSREVT and TMSYSEVT work.

EventBroker Subscriber tppost() е TMUSREVI TMSYSEVT tpsubscribe( Notify a client Write to userlog Invoke a service Enqueue Execute a to queue command

Figure 3-7 Handling Events Using TMUSREVT and TMSYSEVT

#### See Also

- Managing Events Using EventBroker
- About the EventBroker in Administering an Oracle Tuxedo Application at Run Time
- tppost(3c), tpsubscribe(3c), and tpunsubscribe(3c) in Oracle Tuxedo ATMI C Function Reference
- EVENTS(5), EVENT\_MIB(5), TMUSREVT(5), and UBBCONFIG(5) in Oracle Tuxedo File Formats, Data Descriptions, MIBs, and System Processes Reference

## 3.8 Oracle Tuxedo Domains (Multiple-Domain) Servers

The Oracle Tuxedo Domains (multiple-domain) server processes extend the Oracle Tuxedo system client/server model to provide transaction interoperability across transaction processing (TP) domains. This extension preserves the model and the ATMI interface by making access to services on the remote domain (or accepting service requests from a remote domain) transparent to both the application programmer and the end-user.



The Oracle Tuxedo Domains server processes consist of a "Domains administrative" server named DMADM, a "gateway administrative" server named GWADM, and one of several types of "domain gateway" servers—for example, the TDomain gateway server, implemented by the GWTDOMAIN process. The following figure shows how DMADM, GWADM, and GWTDOMAIN work.

Oracle Tuxedo Application (Local Domain) Client Server **Domains** Administrative **Gateway Group** Server GWADM -DMADM Domains GWTDOMAIN TLOG **BDMCONFIG** dmconfig Remote Remote Domain Domain Oracle Tuxedo Application Oracle Tuxedo Application (Remote Domain 1) (Remote Domain 2)

Figure 3-8 Interdomain Communication Using the TDomain Gateway Group

Here is another figure demonstrating the connectivity in a Domains configuration.



BEA TUXEDO Domain (Domain 1) Machine 1 (Master) DBBL BBL Server Client Application вв BEA Servers TUXEDO Code Services ATMI ATMI BEA Withdraw TUXEDO Bridge Inquiry Machine 3 Client Network Application вв BBL Servers Code Machine 2 Bridge Services ATMI Bridge BEA BBL Server Domains TUXEDO Client Server BEA Gateway Group Administrative ВВ BEA Application TUXEDO Servers Gateway TUXEDO Code GWADM Services ATML ATML ATMI ► DMADM Withdraw Domains Withdraw BEA GWTDOMAIN BDMCONFIG Inquiry TLOG TUXEDO Inquiry BEA TUXEDO Domain (Domain 2) Machine 1 (Master) DBBL BBL Server Client BEA ВВ Application Servers TUXEDO Code Machine 3 Services ATMI ATMI Server Client Withdraw BEA Application BEA BBL TUXEDO Bridge Inquiry TUXEDO Code ATMI ATMI Network Withdraw BEA TUXEDO Inquiry Machine 2 Domains Gateway Group Administrative Bridge ☑ Bridge BBL Gateway GWADM Server Client ВВ BEA ► DMADM Application Domains Servers Servers TUXEDO GWTDOMAIN Code BDMCONFIG TLOG Services Services ATMI ATMI BEA Withdraw TUXEDO Inquiry BEA TUXEDO Domain (Domain 3) Domains Gateway Group Administrative **GWADM** Gateway Domains DMADM GWTDOMAIN TLOG BDMCONFIG Network Bridge Bridge

Figure 3-9 Domains Configuration

- What is the Role of the DMADM Server?
- · What is the Role of the GWADM Server?

What is the Role of the Domain Gateway Servers?

## 3.8.1 What is the Role of the DMADM Server?

The DMADM server provides a registration service for gateway groups. This service is requested by GWADM servers as part of their initialization procedure. The registration service downloads the configuration information required by the requesting gateway group. The DMADM server maintains a list of registered gateway groups, and propagates to these groups any changes made to the Domains configuration file (BDMCONFIG).

How multiple domains are connected and which services they make accessible to one another are defined in Domains configuration files, the text and binary versions of which are known as <code>DMCONFIG</code> and <code>BDMCONFIG</code>, respectively. Each Oracle Tuxedo domain involved in a Domains configuration requires its own Domains configuration file.

### 3.8.2 What is the Role of the GWADM Server?

The GWADM server registers with the DMADM server to obtain the configuration information used by the corresponding gateway group. GWADM accepts requests from DMADM for runtime statistics or changes in the run-time options of the specified gateway group.

## 3.8.3 What is the Role of the Domain Gateway Servers?

Domain gateways are highly asynchronous, multitasking server processes that handle outgoing and incoming service requests to or from remote domains. They make access to services across domains transparent to both the application programmer and the application user.

As shown in the following figure, the Oracle Tuxedo system supports several types of domain gateways, to allow an Oracle Tuxedo application to communicate with other Oracle Tuxedo applications or with applications running on other TP systems.

BEA TUXEDO Application BEA eLink BEA eLink BEA eLink for for Mainframe **TDomain** for Mainframe Mainframe -- TCP/IP for OSI-TP SNA LU 6.2 Another CICS CICS APPS BEA TUXEDO Application | IMS AS/400 IMS

Figure 3-10 Domain Gateway Types

See Also



Administering Your Domains Application Using Command-Line Utilities

Using the Oracle Tuxedo Domains Component

DMADM(5), DMCONFIG(5), GWADM(5), GWTDOMAIN(5), and UBBCONFIG(5) in Oracle Tuxedo File Formats, Data Descriptions, MIBs, and System Processes Reference

# 3.9 System Services Available to Different Types of Oracle Tuxedo Configurations

The following table lists the Oracle Tuxedo system services available for an Oracle Tuxedo single-machine, multiple-machine (distributed), and Domains application. The single-machine and multiple-machine applications are Oracle Tuxedo domain configurations. The Domains application is an Oracle Tuxedo Domains configuration consisting of two or more Oracle Tuxedo domains communicating with one another via TDomain (GWTDOMAIN) gateways.

| Available Capability                       | Single-Machine<br>Application | Multiple-Machine<br>Application | Domains Application |
|--|-------------------------------|---------------------------------|---------------------|
| ATMI                                       | X                             | Х                               | Х                   |
| Messaging paradigms                        | X                             | Χ                               | Χ                   |
| Administration parts: UBBCONFIG, TUXCONFIG | Х                             | Х                               | Х                   |
| Bulletin Board (BB),                       | Χ                             | Χ                               | Χ                   |
| Bulletin Board Liaison (BBL)               | X                             | Χ                               | X                   |
| Distinguished Bulletin<br>Board Liaison    | See Note at end of table      | Χ                               | Χ                   |
| (DBBL),ULOG, TLOG                          | Χ                             | Χ                               | Χ                   |
| Administrative processes:tmloadcf,         | X                             | Χ                               | X                   |
| <pre>tmunloadcf, tmboot, and tmadmin</pre> | X                             | X                               | X                   |
|  |                               | X                               | X                   |

For an overview of Oracle Tuxedo administrative processes, see Managing Operations Using Command-Line Utilities.



| Available Capability  | Single-Machine<br>Application | Multiple-Machine<br>Application | Domains Application |
|---|-------------------------------|---------------------------------|---------------------|
| Domains parts: DMCONFIG,  |                               |                                 | X                   |
| BDMCONFIG, DMADM,<br>GWADM, GWTDOMAIN   |                               |                                 | X                   |
| DMTLOG  Domains   |                               |                                 | X                   |
| administrative processes: dmloadcf,   |                               |                                 | X                   |
| dmunloadcf, dmadmin   |                               |                                 | Χ                   |
| For an overview of the Oracle Tuxedo Domains administrative processes, seeAdministering Your Domains Application Using Command-Line Utilities . |                               |                                 |                     |
| Application processes: clients, servers, and services   | X                             | Χ                               | X                   |
| Workstation client management   | X                             | X                               | X                   |
| Security management   | X                             | Χ                               | Χ                   |
| Transaction management  | Χ                             | X                               | Χ                   |
| Message queuing management  | Х                             | X                               | X                   |
| Event management  | Χ                             | Χ                               |                     |

## Note:

An Oracle Tuxedo single-machine application may or may not have a DBBL process running, depending on the value of the MODEL parameter in the RESOURCES section of the UBBCONFIG file. If MODEL=SHM, no DBBL process is running; if MODEL=MP, a DBBL process and a Bridge process are running. The advantage of having a DBBL is that it periodically checks the health of the BBL and restarts it if it terminates. The disadvantage is that two additional system processes are running: the DBBL and the Bridge.



4

# Oracle Tuxedo Management Tools

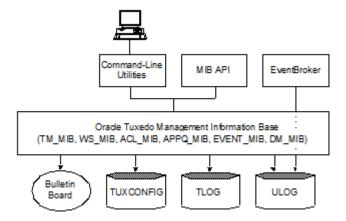
The following sections describe the Oracle Tuxedo administration processes available to users for managing Oracle Tuxedo applications:

- Oracle Tuxedo Tool Architecture
- · Managing Operations Using the MIB
- Managing Operations Using Command-Line Utilities
- Managing Events Using EventBroker

## 4.1 Oracle Tuxedo Tool Architecture

As shown in the following figure, the Oracle Tuxedo administration processes used to manage an Oracle Tuxedo application encompass a variety of tools constructed around the Oracle Tuxedo management information base (MIB).

Figure 4-1 Tools to Administer Your Oracle Tuxedo Application



The Oracle Tuxedo MIB contains all the information necessary for the operation of an Oracle Tuxedo application. It contains the TM\_MIB, which is common to all applications, and the following component MIBs, each of which describes a subsystem of the Oracle Tuxedo system:

- WS\_MIB—used to manage Workstation groups and processes associated with them
- ACL\_MIB—used to administer access control lists (ACLs)
- APPQ\_MIB—used to administer application stable-storage queues
- EVENT\_MIB—used to control event notification and the subscription request database
- DM\_MIB—used to administer an Oracle Tuxedo Domains (multiple-domain) configuration

The MIB reference pages (TM\_MIB(5), generic reference page MIB(5)) are defined in BEA Tuxedo File Formats, Data Descriptions, MIBs, and System Processes Reference.

- Tool Interfaces with the MIB
- MIB Interfaces with Other System Components

## 4.1.1 Tool Interfaces with the MIB

The Oracle Tuxedo administration tools, briefly described in the following list, provide different types of interfaces to the MIB:

- Command-line utilities—a set of commands used to activate, deactivate, configure, and manage an Oracle Tuxedo application.
- Oracle Tuxedo MIB application programming interface—a set of functions for accessing and modifying information in the MIB.
- EventBroker—an Oracle Tuxedo component that provides asynchronous routing of application events among the client and server processes running in an Oracle Tuxedo application, and distributes system events—typically faults or exceptional happenings—to whichever application processes want to receive them.

## 4.1.2 MIB Interfaces with Other System Components

The MIB accesses the following Oracle Tuxedo system components:

- TUXCONFIG file—binary version of an Oracle Tuxedo application's configuration
  (UBBCONFIG) file. Every server machine in an Oracle Tuxedo application stores a
  copy of the TUXCONFIG file. The MIB updates the TUXCONFIG file and reads
  information from the TUXCONFIG file.
- Bulletin board—a memory segment in which all the configuration and dynamic
  processing information for an Oracle Tuxedo application is held at run time. Every
  server machine in an Oracle Tuxedo application has a bulletin board. The MIB
  updates the bulletin board and reads information from the bulletin board.
- ULOG (no cross-reference in original document)—a user log file in which
  Oracle Tuxedo system and application messages—error messages, warning
  messages, information messages, and debugging messages—are stored. Every
  server machine in an Oracle Tuxedo application should have a ULOG. The MIB
  gathers information from the ULOG.
- TLOG—a transaction log file in which records of committed global transactions are stored. Every server machine in an Oracle Tuxedo application should have a TLOG. The MIB gathers information from the TLOG.

# 4.2 Managing Operations Using the MIB

The Oracle Tuxedo MIB *is* used to administer an Oracle Tuxedo application. It defines the parts of an application that are required in every Oracle Tuxedo domain. MIB defines an Oracle Tuxedo application as a set of classes (for example, servers, groups, machines, domains), each of which is made up of objects that are characterized by various attributes (for example, identity and state).

When an Oracle Tuxedo server machine becomes active, it advertises the names of its services in the bulletin board (BB), which is the run-time (dynamic) representation of

the MIB. (The bulletin board is where global and local state changes to the MIB are posted.) The Oracle Tuxedo system uses the binary <code>TUXCONFIG</code> file on the master machine to construct the bulletin board, and propagates a copy of the <code>TUXCONFIG</code> to the non-master machines in the application to set up the bulletin board on those machines. A bulletin board runs on each server machine in an Oracle Tuxedo application.

The following figure presents a high-level view of Oracle Tuxedo MIB operation.

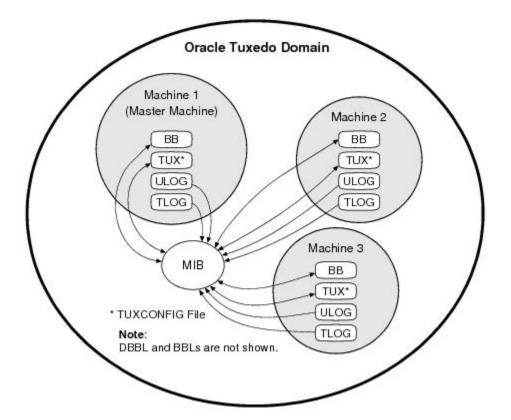


Figure 4-2 High-Level View of Oracle Tuxedo MIB Operation

- AdminAPI
- Types of MIB Users
- Classes, Attributes, and States in the MIB

## 4.2.1 AdminAPI

The AdminAPI is an application programming interface for directly accessing and manipulating system settings in the Oracle Tuxedo MIB. You can use the AdminAPI to automate administrative tasks, such as monitoring log files and dynamically reconfiguring an application, thus eliminating the need for human intervention. This advantage can be crucially important in mission-critical, real-time applications. Using the MIB programming interface, you can manage operations in the Oracle Tuxedo system easily. Specifically, you can monitor, configure, and tune your application through your own programs. The MIB can be defined as:

An implementation-independent management database defined as a set of Field Manipulation Language (FML) attributes

• A programming interface that enables you to query the Oracle Tuxedo system (that is, to obtain information from the system through a get operation) or to update the Oracle Tuxedo system (that is, to change information in the system through a set operation) at any time using a set of ATMI functions. Examples of these functions include tpalloc, tprealloc, tpgetrply, tpcall, tpacall, tpenqueue, and tpdequeue.

## 4.2.2 Types of MIB Users

The MIB defines three types of users: system (or application) administrators, system operators, and others. The following table describes each type

| Type of User                          | Characteristics  |
|---------------------------------------|--|
| System (or application) administrator | Person responsible for keeping an application running successfully. The administrator is authorized to use all administrative tools and all MIB administrative capabilities. The administrator configures, manages, and modifies a running production application.   |
| System operator                       | Person responsible for monitoring and reacting to the daily operation of a production application. An operator monitors statistics about a running application, sometimes reacting to events and alerts by taking actions such as booting servers or shutting down machines. An operator does not reconfigure an application, add servers or machines, or delete machines. |
| Other                                 | People or processes (such as custom programs) that may need to read the MIB but are not authorized to change the application.  |

## 4.2.3 Classes, Attributes, and States in the MIB

Classes are the types of entities such as servers and machines that make up an Oracle Tuxedo application. *Attributes* are characteristics of the objects in a class: identity, state, configuration parameters, run-time statistics, and so on. There are a number of attributes that are common to MIB operations and replies and common to individual classes. Every class has a *state* attribute that indicates the state of the object.

Independent of classes is a set of common attributes that are defined in the  $\mathtt{MIB}(5)$  reference page. These attributes control the input operations, communicate to the MIB what the user is trying to do, and/or identify to the programmer some of the characteristics of the output buffer that are independent of a particular class.

#### See Also

- ACL\_MIB(5), APPQ\_MIB(5), DM\_MIB(5), EVENT\_MIB(5), MIB(5), TM\_MIB(5), and WS\_MIB(5) in the Oracle Tuxedo File Formats, Data Descriptions, MIBs, and System Processes Reference page
- Programming an Oracle Tuxedo Application Using FML



# 4.3 Managing Operations Using Command-Line Utilities

Oracle Tuxedo provides a set of commands for managing different parts of an application built on the Oracle Tuxedo system. The commands enable you to access common administrative utilities. These utilities can be used for the following tasks:

- Configuring Your Application Using Command-Line Utilities
- Operating Your Application Using Command-Line Utilities
- Administering Your Application Queues Using Command-Line Utilities
- Administering Your Domains Application Using Command-Line Utilities

## 4.3.1 Configuring Your Application Using Command-Line Utilities

You can configure your application by using command-line utilities. Specifically, you can use a text editor to create and edit the configuration file (UBBCONFIG) for your application, and then use the command-line utility named tmloadcf to translate the text file (UBBCONFIG) to a binary file (TUXCONFIG). You are then ready to boot your application.

The following list identifies common command-line utilities that you can use to configure your application:

- tmloadcf (1) —a command, run on the master machine, that allows you to compile your
  application's UBBCONFIG file into the binary TUXCONFIG file. The tmloadcf command loads
  the binary file to the location defined by the TUXCONFIG environment variable.
- tmunloadcf(1)—a command, run on the master machine, that allows you to translate the binary TUXCONFIG file back to a text version, so that the UBBCONFIG and TUXCONFIG files can be synchronized. The tmunloadcf command prints the text version to standard output.



- :Dynamically updating the binary **TUXCONFIG** file does not update the text UBBCONFIG file.
- tpusradd(1), tpusrdel(1), tpusrmod(1)—a set of commands that allow you to create and manage a user database for authorization purposes.
- tpgrpadd (1), tpgrpdel (1), tpgrpmod (1)—a set of commands that allow you to create and manage user groups by using access control lists to authorize access to services, queues, and events.
- tpacladd(1), tpaclcvt(1), tpacldel(1), and tpaclmod(1)—a set of commands that allow you to create or manage access control lists for applications. These commands enable the use of security-related authorization features.

## 4.3.2 Operating Your Application Using Command-Line Utilities

After you have configured your application successfully, you can use the following command-line utilities to operate your application:



- tmboot (1)—a command, run on the master machine, that allows you to centrally start up your application servers. The tmboot command reads the TUXCONFIG environment variable to locate your application's TUXCONFIG file. The tmboot command loads TUXCONFIG into shared memory to establish the bulletin board, propagating the changes to the remote server machines in a multiple-machine domain.
- tmadmin (1) —an interactive meta-command, typically run on the master machine, that enables you to run subcommands to configure, monitor, and tune your application. You can use the tmadmin command before your application is booted (in configuration mode) or when your application is running.
- tmconfig (1) —another interactive meta-command, typically run on the master machine, that enables you to run subcommands to configure, monitor, and tune your application. You can use the tmconfig command only when your application is running. The tmconfig command is more powerful but less user friendly than the tmadmin command.
- tmshutdown (1)—a command, run on the master machine, that allows you to centrally shut down your application servers. The tmshutdown command reads the TUXCONFIG environment variable to locate your application's TUXCONFIG file.

# 4.3.3 Administering Your Application Queues Using Command-Line Utilities

You use the command-line utility qmadmin(1) to perform all administration functions for the application queues in your application. Like the tmadmin and tmconfig commands, qmadmin is an interactive meta-command that enables you to run many subcommands.

In an Oracle Tuxedo application, you can have multiple application queue devices, and you can run application queues on multiple server machines. Each machine has its own queue device, so you can run <code>qmadmin</code> to monitor and manage a particular application queue device on each server machine.

# 4.3.4 Administering Your Domains Application Using Command-Line Utilities

To build an Oracle Tuxedo Domains (multiple-domain) application, you integrate your existing Oracle Tuxedo application with other domains. To do so, you must add a domain gateway group of system servers (DMADM, GWADM, and GWTDOMAIN) to your UBBCONFIG file. These servers are described in Oracle Tuxedo Domains (Multiple-Domain) Servers.

All domains configuration information for an Oracle Tuxedo application involved in a Domains configuration is stored in a file known as DMCONFIG. Similar to the UBBCONFIG file, the DMCONFIG file may have any name as long as the content of the file conforms to the format described on reference page DMCONFIG(5) in Oracle Tuxedo File Formats, Data Descriptions, MIBs, and System Processes Reference. You use a text editor to create and edit the DMCONFIG file, and then use the command-line utility named dmloadcf to translate the text file (DMCONFIG) to a binary file (BDMCONFIG). The BDMCONFIG file must reside on the machine that will run the DMADM server.



#### Note:

The DMADM server may run on any machine (master machine, non-master machine) in an Oracle Tuxedo domain. The following list identifies the command-line utilities that you can use to configure and operate the domain gateway group of system servers for an Oracle Tuxedo application involved in a Domains configuration:

- dmloadcf (1) —a command, run on the same machine as the DMADM server, that allows
  you to compile an application's DMCONFIG file into the binary BDMCONFIG file. The dmloadcf
  command loads the binary file to the location defined by the BDMCONFIG environment
  variable.
- dmunloadcf (1) —a command, run on the same machine as the DMADM server, that allows
  you to translate the binary BDMCONFIG file back to a text version, so that the DMCONFIG and
  BDMCONFIG files can be synchronized. The dmunloadcf command prints the text version to
  standard output.

#### Note:

Dynamically updating the binary BDMCONFIG file does *not* update the text DMCONFIG file.

• dmadmin (1)—an interactive meta-command, typically run on the same machine as the DMADM server, that enables you to run subcommands to configure, monitor, and tune domain gateway groups. You can use the dmadmin command before your application is booted (in configuration mode) or when your application is running.

#### See Also

- Oracle Tuxedo Command Reference
- DMADM(5), DMCONFIG(5), GWADM(5), GWTDOMAIN(5), and UBBCONFIG(5) in the Oracle Tuxedo File Formats, Data Descriptions, MIBs, and System Processes Reference page
- Using Command-line Utilities to Monitor Your Application in Administering an Oracle Tuxedo Application at Run Time
- Oracle Tuxedo Administration Processes
- Oracle Tuxedo Message Queuing Servers
- Oracle Tuxedo Domains (Multiple-Domain) Servers

# 4.4 Managing Events Using EventBroker

An event is a state change or other occurrence in an application program or the Oracle Tuxedo system that may be of interest to an administrator, an operator, or the software. Examples of events are "a stock traded at or above a specified price" or "a network failure occurred."

Oracle Tuxedo EventBroker provides asynchronous routing of application and system events among the processes running in an Oracle Tuxedo ATMI application. Application events are occurrences of application-defined events. System events are occurrences of system-defined events.



- Differences Between Application-Defined and System-Defined Events
- Preparing an Application for Event Monitoring
- Subscribing to Events

# 4.4.1 Differences Between Application-Defined and System-Defined Events

Application-defined events are defined by application designers and are therefore application specific. Any of the events defined for an application may be tracked by the client and server processes running in the application.

System-defined events are defined by the Oracle Tuxedo system code and are generally associated with objects defined in TM\_MIB(5). A complete list of system-defined events is published on the EVENTS(5) reference page in BEA Tuxedo File Formats, Data Descriptions, MIBs, and System Processes Reference. Any of these events may be tracked by users of the Oracle Tuxedo system.

## 4.4.2 Preparing an Application for Event Monitoring

The following table presents the basic tasks for preparing an Oracle Tuxedo application for event monitoring:

| Task                           | Description  |
|--------------------------------|--|
| Decide which events to monitor | Application programs are written to (a) detect when an event of interest has occurred and (b) post the event to the EventBroker through tppost (3c). Application designers decide which events should be monitored. For system events, application designers select system-defined events from the EVENTS(5) reference page.   |
| 2. Create an events list       | A list of the application event subscriptions is made available to interested users, just as the Oracle Tuxedo system provides a list of system events available to users with EVENTS(5). System-defined event names begin with a dot (.); application-defined event names may not begin with a dot (.)  To prepare an application-defined events list, application designers should consult the EVENTS(5), TMUSREVT (5), TMSYSEVT (5), and field_tables (5) reference pages. To prepare an application-defined events list, application designers should consult the EVENTS(5), TMUSREVT (5), and field_tables (5) reference pages. |

## 4.4.3 Subscribing to Events

As the administrator for your Oracle Tuxedo application, you can enter subscription requests on behalf of a client or server process by making calls to tpsubscribe(3c) using the published list of application-defined or system-defined events. EVENTS(5)lists the notification message generated by a system event as well as the event name (used as an argument when tppost(3c) is called). Subscribers can use the wildcard capability of regular expressions to make a single call to tpsubscribe that covers a whole category of events.

Each subscription for a system-defined event specifies one of several notification methods. One such method is placing messages in the ULOG: using the



 ${\tt T\_EVENT\_USERLOG}~class~of~{\tt EVENT\_MIB},~subscribers~can~write~system~{\tt USERLOG}~messages.$  When events are detected and matched, they are written to the ULOG.

The EventBroker recognizes over 100 meaningful state transitions in a MIB object as system events. The postings for system events include the current MIB representation of the object on which the event has occurred.

#### See Also

- Oracle Tuxedo Publish-and-Subscribe Servers
- About the EventBroker in Administering an Oracle Tuxedo Application at Run Time
- Subscribing to Events in Administering an Oracle Tuxedo Application at Run Time
- tppost(3c), tpsubscriber(3c), and tpunsubscribe(3c) in the Oracle Tuxedo ATMI C Function Reference page
- EVENTS(5), EVENT\_MIB(5), TMSYEVT(5), TMUSREVT(5), and UBBCONFIF(5) in the Oracle Tuxedo File Formats, Data Descriptions, MIBs, and System Processes Reference
- Using Event-based Communication in Tutorials for Developing Oracle Tuxedo ATMI Applications

