# Oracle® Banking Virtual Account Management

Oracle Banking Payments Integration Guide





Oracle Banking Virtual Account Management Oracle Banking Payments Integration Guide, Release 14.7.0.0.0

F72710-01

Copyright © 2018, 2022, Oracle and/or its affiliates.

This software and related documentation are provided under a license agreement containing restrictions on use and disclosure and are protected by intellectual property laws. Except as expressly permitted in your license agreement or allowed by law, you may not use, copy, reproduce, translate, broadcast, modify, license, transmit, distribute, exhibit, perform, publish, or display any part, in any form, or by any means. Reverse engineering, disassembly, or decompilation of this software, unless required by law for interoperability, is prohibited.

The information contained herein is subject to change without notice and is not warranted to be error-free. If you find any errors, please report them to us in writing.

If this is software, software documentation, data (as defined in the Federal Acquisition Regulation), or related documentation that is delivered to the U.S. Government or anyone licensing it on behalf of the U.S. Government, then the following notice is applicable:

U.S. GOVERNMENT END USERS: Oracle programs (including any operating system, integrated software, any programs embedded, installed, or activated on delivered hardware, and modifications of such programs) and Oracle computer documentation or other Oracle data delivered to or accessed by U.S. Government end users are "commercial computer software," "commercial computer software documentation," or "limited rights data" pursuant to the applicable Federal Acquisition Regulation and agency-specific supplemental regulations. As such, the use, reproduction, duplication, release, display, disclosure, modification, preparation of derivative works, and/or adaptation of i) Oracle programs (including any operating system, integrated software, any programs embedded, installed, or activated on delivered hardware, and modifications of such programs), ii) Oracle computer documentation and/or iii) other Oracle data, is subject to the rights and limitations specified in the license contained in the applicable contract. The terms governing the U.S. Government's use of Oracle cloud services are defined by the applicable contract for such services. No other rights are granted to the U.S. Government.

This software or hardware is developed for general use in a variety of information management applications. It is not developed or intended for use in any inherently dangerous applications, including applications that may create a risk of personal injury. If you use this software or hardware in dangerous applications, then you shall be responsible to take all appropriate fail-safe, backup, redundancy, and other measures to ensure its safe use. Oracle Corporation and its affiliates disclaim any liability for any damages caused by use of this software or hardware in dangerous applications.

Oracle®, Java, and MySQL are registered trademarks of Oracle and/or its affiliates. Other names may be trademarks of their respective owners.

Intel and Intel Inside are trademarks or registered trademarks of Intel Corporation. All SPARC trademarks are used under license and are trademarks or registered trademarks of SPARC International, Inc. AMD, Epyc, and the AMD logo are trademarks or registered trademarks of Advanced Micro Devices. UNIX is a registered trademark of The Open Group.

This software or hardware and documentation may provide access to or information about content, products, and services from third parties. Oracle Corporation and its affiliates are not responsible for and expressly disclaim all warranties of any kind with respect to third-party content, products, and services unless otherwise set forth in an applicable agreement between you and Oracle. Oracle Corporation and its affiliates will not be responsible for any loss, costs, or damages incurred due to your access to or use of third-party content, products, or services, except as set forth in an applicable agreement between you and Oracle.

# Contents

| 1 Inte | gration Guide |
|--------|---------------|
|--------|---------------|

| 1.1 | Maintenance for Oracle Banking Virtual Account Management | 1-1 |
|-----|---|-----|
|-----|---|-----|

1.2 Maintenance for Oracle Banking Payments

1-2

### Index



## **Preface**

### **Purpose**

This guide describes the systematic instruction to integrate Oracle Banking Virtual Account Management with Oracle Banking Payments and its specific maintenances.

### **Audience**

This guide is primarily intended for the following user/user roles:

Table 1 Audience

| Role                        | Function                                       |
|-----------------------------|--|
| Implementation and IT Staff | Implementation and maintenance of the software |

### **Acronyms and Abbreviations**

The list of the acronyms and abbreviations used in this guide are as follows:

Table 2 Acronyms and Abbreviations

| Acronyms | Description                       |
|----------|-----------------------------------|
| API      | Application Programming Interface |

### **List of Topics**

This guide is organized as follows:

Table 3 List of Topics

| Topics            | Description   |
|-------------------|---|
| Integration Guide | This topic provides the information on the integration of Oracle Banking Virtual Account Management with Oracle Banking Payments. |



1

# **Integration Guide**

This topic provides the information on the integration of Oracle Banking Virtual Account Management with Oracle Banking Payments.

- Maintenance for Oracle Banking Virtual Account Management
   This topic describes the specific maintenances required for Oracle Banking Virtual Account Management to integrate with Oracle Banking Payments.
- Maintenance for Oracle Banking Payments
   This topic describes the specific maintenance required for Oracle Banking Payments to integrate with Oracle Banking Virtual Account Management.

# 1.1 Maintenance for Oracle Banking Virtual Account Management

This topic describes the specific maintenances required for Oracle Banking Virtual Account Management to integrate with Oracle Banking Payments.

Specify User ID and Password, and login to Home screen.

### **Upload Source Maintenance**

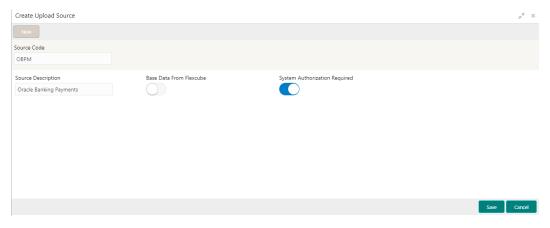
Maintain the Upload source code for Oracle Banking Payments in the **Upload Source** screen to enable the auto authorization for service APIs.

Refer to *Oracle Banking Common Core User Guide* for a detailed explanation.

- On Home screen, click Core Maintenance. Under Core Maintenance, click Upload Source.
- Under Upload Source, click Create Upload Source.

The Create Upload Source screen displays.

Figure 1-1 Create Upload Source



**User Maintenance** 



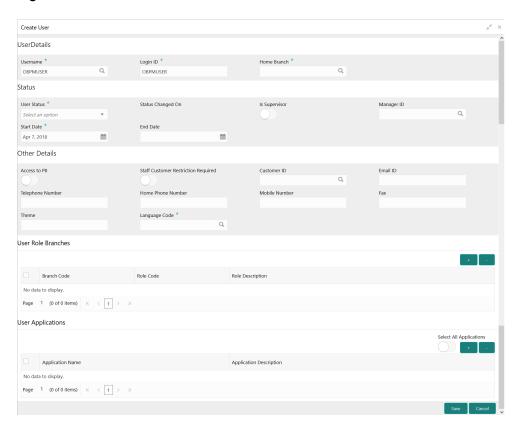
Create a user for Oracle Banking Payments and assign a role for the user to perform journal transactions in Oracle Banking Virtual Account Management. Share the user to Oracle Banking Payments.

Refer to *Oracle Banking Security Management System User Guide* for a detailed explanation.

- On Home screen, click Security Management. Under Security Management, click User.
- 4. Under User, click Create User.

The Create User screen displays.

Figure 1-2 Create User



# 1.2 Maintenance for Oracle Banking Payments

This topic describes the specific maintenance required for Oracle Banking Payments to integrate with Oracle Banking Virtual Account Management.

Specify **User ID** and **Password**, and login to **Oracle Banking Payments** Home screen.

Refer to **Payments Core User Guide** in Oracle Banking Payments for a detailed explanation.

### **External Credit Approval System Maintenance**

Create External Credit Approval System as 'OBVAM' in STDECAMT screen.



On Oracle Banking Payments Home screen, specify STDECAMT, and click Next arrow.
 The External Credit Approval System screen displays.

Figure 1-3 External Credit Approval System



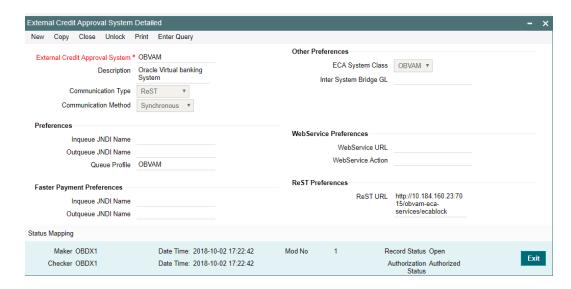
### **External Credit Approval System Detailed Maintenance**

Map the External Credit Approval system as 'OBVAM' in PMDECAMT screen.

On Oracle Banking Payments Home screen, specify PMDECAMT, and click Next arrow.

The External Credit Approval System Detailed screen displays.

Figure 1-4 External Credit Approval System Detailed



Communication Type should be 'ReST' and Communication Method should be 'Synchronous'.

Rest URL should contain the URL of Oracle Banking Virtual Account Management system where the ECA system class is to be maintainted as 'OBVAM'.



Queue Profile should be 'OBVAM' and should be created with details as mentioned in **Queue Connection Profile Maintenance Detailed**.

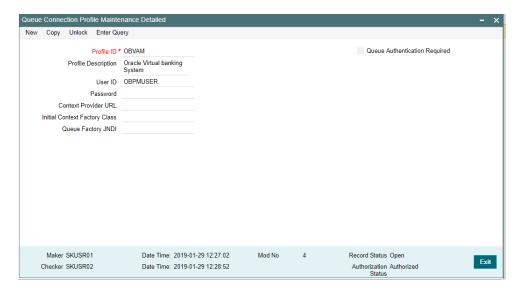
### **Queue Connection Profile Maintenance Detailed**

Create the Queue Profile ID as 'OBVAM' in PMDQPROF screen.

On Oracle Banking Payments Home screen, specify PMDQPROF and click Next arrow.

The Queue Connection Profile Maintenance Detailed screen displays.

Figure 1-5 Queue Connection Profile Maintenance Detailed



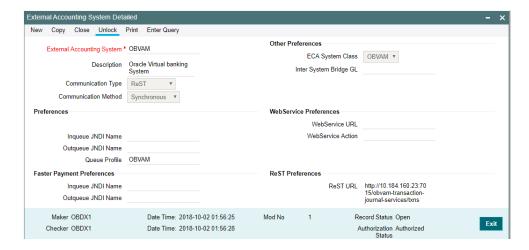
### **External Accounting System Detailed Maintenance**

Create the External Accounting system as 'OBVAM' in PMDACCMT screen.

 On Oracle Banking Payments Home screen, specify PMDACCMT and click Next arrow.

The External Accounting System Detailed screen displays.

Figure 1-6 External Accounting System Detailed





Communication Type should be 'ReST' and Communication Method should be 'Synchronous'.

Rest URL should contain the URL of Oracle Banking Virtual Account Management system where the Accounting will be done.

Queue Profile should be 'OBVAM' and should be created with details as mentioned in **Queue Connection Profile Maintenance Detailed**.

#### **Account Maintenance**

Create the accounts (Normal / Nostro type) in Oracle Banking Virtual Account Management which will be automatically replicated and displayed at STDCRVAM in Common Core.

Creation of accounts, amendments, closure, and re-open status will get auto replicated to Common Core with the latest data.



# Index

| A  | I   |  |
|--|---|--|
| Account Maintenance, 1-5   | Integration Guide, 1-1                                  |  |
| E  | Q   |  |
| External Accounting System Detailed  Maintenance, 1-4  External Condit Approval System Detailed            | Queue Connection Profile Maintenance Detailed, 1-4      |  |
| External Credit Approval System Detailed Maintenance, 1-3 External Credit Approval System Maintenance, 1-2 | U   |  |
|  | Upload Source Maintenance, 1-1<br>User Maintenance, 1-1 |  |

