Oracle® Banking Microservices Architecture Corporate 360 User Guide



Release 14.7.3.0.0 F93735-01 February 2024

ORACLE

Oracle Banking Microservices Architecture Corporate 360 User Guide, Release 14.7.3.0.0

F93735-01

Copyright © 2021, 2024, Oracle and/or its affiliates.

This software and related documentation are provided under a license agreement containing restrictions on use and disclosure and are protected by intellectual property laws. Except as expressly permitted in your license agreement or allowed by law, you may not use, copy, reproduce, translate, broadcast, modify, license, transmit, distribute, exhibit, perform, publish, or display any part, in any form, or by any means. Reverse engineering, disassembly, or decompilation of this software, unless required by law for interoperability, is prohibited.

The information contained herein is subject to change without notice and is not warranted to be error-free. If you find any errors, please report them to us in writing.

If this is software, software documentation, data (as defined in the Federal Acquisition Regulation), or related documentation that is delivered to the U.S. Government or anyone licensing it on behalf of the U.S. Government, then the following notice is applicable:

U.S. GOVERNMENT END USERS: Oracle programs (including any operating system, integrated software, any programs embedded, installed, or activated on delivered hardware, and modifications of such programs) and Oracle computer documentation or other Oracle data delivered to or accessed by U.S. Government end users are "commercial computer software," "commercial computer software documentation," or "limited rights data" pursuant to the applicable Federal Acquisition Regulation and agency-specific supplemental regulations. As such, the use, reproduction, duplication, release, display, disclosure, modification, preparation of derivative works, and/or adaptation of i) Oracle programs (including any operating system, integrated software, any programs embedded, installed, or activated on delivered hardware, and modifications of such programs), ii) Oracle computer documentation and/or iii) other Oracle data, is subject to the rights and limitations specified in the license contained in the applicable contract. The terms governing the U.S. Government's use of Oracle cloud services are defined by the applicable contract for such services. No other rights are granted to the U.S. Government.

This software or hardware is developed for general use in a variety of information management applications. It is not developed or intended for use in any inherently dangerous applications, including applications that may create a risk of personal injury. If you use this software or hardware in dangerous applications, then you shall be responsible to take all appropriate fail-safe, backup, redundancy, and other measures to ensure its safe use. Oracle Corporation and its affiliates disclaim any liability for any damages caused by use of this software or hardware in dangerous applications.

Oracle®, Java, MySQL, and NetSuite are registered trademarks of Oracle and/or its affiliates. Other names may be trademarks of their respective owners.

Intel and Intel Inside are trademarks or registered trademarks of Intel Corporation. All SPARC trademarks are used under license and are trademarks or registered trademarks of SPARC International, Inc. AMD, Epyc, and the AMD logo are trademarks or registered trademarks of Advanced Micro Devices. UNIX is a registered trademark of The Open Group.

This software or hardware and documentation may provide access to or information about content, products, and services from third parties. Oracle Corporation and its affiliates are not responsible for and expressly disclaim all warranties of any kind with respect to third-party content, products, and services unless otherwise set forth in an applicable agreement between you and Oracle. Oracle Corporation and its affiliates will not be responsible for any loss, costs, or damages incurred due to your access to or use of third-party content, products, or services, except as set forth in an applicable agreement between you and Oracle.

For information about Oracle's commitment to accessibility, visit the Oracle Accessibility Program website at http://www.oracle.com/pls/topic/lookup?ctx=acc&id=docacc.

Contents

Overview of Corporate 360	
Get Started	
2.1 Corporate 360 Page	
Customer Demographics	
Portfolio	
Actions	
Sales Opportunities	
Service Requests	
My Diary	
Index	



Preface

This topic contains the following subtopics:

- Purpose
- Audience
- Documentation Accessibility
- Diversity and Inclusion
- Conventions
- Related Resources
- Screenshot Disclaimer
- Basic Actions
- Symbols and Icons

Purpose

This guide provides the detailed information about the Corporate 360 feature.

Audience

This guide is intended for the Relationship Managers (RM) in the corporate division of the bank.

Documentation Accessibility

For information about Oracle's commitment to accessibility, visit the Oracle Accessibility Program website at http://www.oracle.com/pls/topic/lookup? ctx=acc&id=docacc.

Access to Oracle Support

Oracle customers that have purchased support have access to electronic support through My Oracle Support. For information, visit http://www.oracle.com/pls/topic/lookup?ctx=acc&id=info or visit http://www.oracle.com/pls/topic/lookup?ctx=acc&id=trs if you are hearing impaired.

Diversity and Inclusion

Oracle is fully committed to diversity and inclusion. Oracle respects and values having a diverse workforce that increases thought leadership and innovation. As part of our initiative to build a more inclusive culture that positively impacts our employees, customers, and partners, we are working to remove insensitive terms from our products and documentation. We are also mindful of the necessity to maintain compatibility with our customers' existing technologies and the need to ensure continuity of service as Oracle's offerings and industry standards evolve. Because of



these technical constraints, our effort to remove insensitive terms is ongoing and will take time and external cooperation.

Conventions

The following text conventions are used in this document:

Convention	Meaning				
boldface	Boldface type indicates graphical user interface elements associated with an action, or terms defined in text or the glossary.				
italic	Italic type indicates book titles, emphasis, or placeholder variables for you supply particular values.				
monospace	Monospace type indicates commands within a paragraph, URLs, code in examples, text that appears on the screen, or text that you enter.				

Related Resources

For more information, see these Oracle resources:

- Getting Started User Guide
- Corporate Onboarding User Guide

Screenshot Disclaimer

Personal information used in the interface or documents is dummy and does not exist in the real world. It is only for reference purposes.

Basic Actions

Most of the screens contain icons to perform all or a few of the basic actions. The actions which are called here are generic, and it varies based on the usage and the applicability. The table below gives a snapshot of them:

Table Common Icons and its Definitions

Icon	Description
Close	Click Close to exit the screen.

Symbols and Icons

The following are the symbols you are likely to find in this guide:

Table Symbols and Icons

Symbol	Function
×	Close icon



Table	(Cont.)	Symbols and Ico	ns
-------	---------	-----------------	----

Symbol	Function
∠ ⁷	Expand view icon
T	Filter icon
а. 2	Maximize icon
» ²	Minimize icon
đìo	Product 360 View



1 Overview of Corporate 360

This topic describes the overview about the Corporate 360 feature.

Corporate 360 is an essential feature, which is designed to simplify the work of RMs in the bank and save a significant amount of time. The customer-specific information displayed in Corporate 360 enables the RMs to stay up to date about their customers and perform actions that have strict deadlines.

Some of the most required information displayed in Corporate 360 are:

- Customer Demographics of a corporate customer.
- Portfolio across all the products subscribed by the customer
- Actions of pending activities
- Sales Opportunities for automatic debit of loans received by the customer
- Service Requests raised by the customer that are yet to be addressed
- My Diary A to-do list to plan and track the activities for relationship Manager

 Table 1-1
 Customer Demographic Sections

Sections	Description
Demographic Details	This topic provides the basic demographic information about the customer.
Stakeholders	This topic provides the key stakeholders for the business.
Financial Profile	This topic provides the financial details for the business.
Industry wise presence	This topic provides the different industry sectors that the business caters to.
Balance Sheet	This topic provides the balance sheet details for the business.
Country Wise Presence	This topic provides the list of countries where the business is operational.
Subsidiaries	This topic provides a view of the corporate's business hierarchy.
Rating	This topic provides the credit ratings for the corporate provided by rating agencies/internal ratings provided by the bank.



2 Get Started

This topic describes the information about the customer on various tiles/sections of the Corporate 360 page.

Corporate 360 enables the RM to have a consolidated view of all the necessary information about the corporate with an option to drill down into the specific product dashboards for details of the customer's portfolio. The corporate 360 page can be viewed using the *Customer Search* option.

This topic contains the following subtopic:

Corporate 360 Page

This topic provides systematic instructions to view the Corporate 360 page in the application.

2.1 Corporate 360 Page

This topic provides systematic instructions to view the Corporate 360 page in the application.

Log in to the application homepage. For information on how to log in, refer to *Getting Started User Guide*.

Note:

- User should have required access to view a party within a customer access group as relationship. For more details, refer Oracle Banking Party Configuration User Guide.
- User should have required Personal Identifiable Information (PII) access to view individual stakeholders, if PII fields are configured. For more details, refer Oracle Banking Party Configuration User Guide.

To view the customer details:

Note: The fields marked as Required are mandatory.

 On the Homepage, click Party Service. Under Party Service, click View 360. The View 360 screen displays.



Figure 2-1 View 360

View 360			1	m		
Enter PartyID *	Enter CIF *					
		Q				
					View 360	Now Cancel

2. On the **View 360** screen, specify the fields. For more information on fields, refer to the field description table.

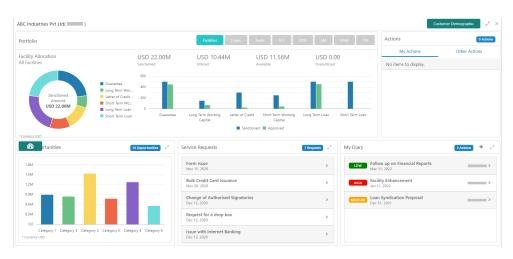
Table 2-1 View 360 - Field Description

Field	Description
Enter Party ID	Specify the party ID of the desired customer.
Enter CIF	Specify the CIF of the desired customer.

3. Click View 360 Now.

The Corporate 360 page displays.

Figure 2-2 Corporate 360





3 Customer Demographics

This topic describes the basic details of the corporate's business.

The **Customer Demographic** information can be seen by clicking on the **Customer Demographic** button available on the top right corner of the Corporate 360 page. The following figure shows the various sections on this page.

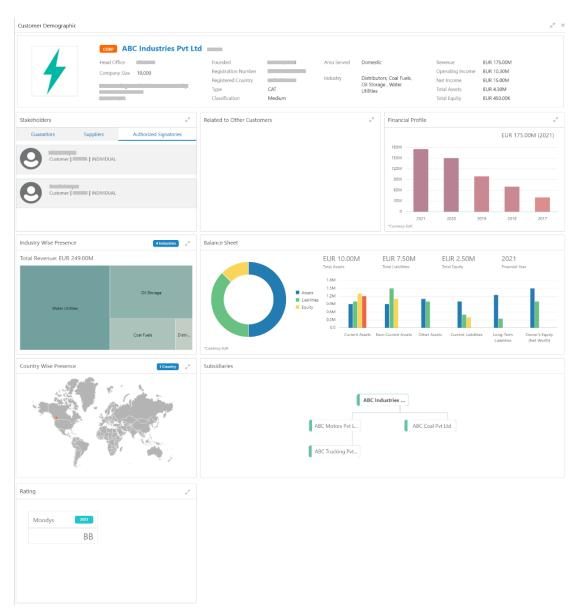


Figure 3-1 Customer Demographic

The following table describes the various sections on the **Customer Demographic** page.



Sections	Description			
Demographic Details	Contains the following basic details of the business: Logo Name Address Contact details Registration details Classification Industry sector Revenue Operating income Assets Equity			
Stakeholders	The key stakeholders for the Business – Shareholders, Customers, Owners, Authorized Signatories, Guarantors, Suppliers, Bankers, Insurers, Buyers, Management Team, Sponsors, Directors, Contractors, Auditors, Debtors, Creditors, Advisor.			
Financial Profile	Financial profile of the customer that includes the balance sheet details, revenue, operating profit, net profit, return on investment, return on equity, return on asset.			
Industry wise presence	Different industry sectors to which the Corporate caters.			
Balance Sheet	Balance sheet details for the Corporate – Asset, Liability, Owner's Equity.			
Country Wise Presence	List of countries where the business is operational.			
Subsidiaries	A view of the corporate's business hierarchy including all the subsidiary companies.			
Rating	Credit rating for the Corporate provided by external rating agencies/internal rating provided by the bank.			

Table 3-1	Customer Demographic Sections
-----------	--------------------------------------

Basic Details

This section contains the following basic details of the corporate:

- Name
- Address
- Contact information
- Industry segment
- Areas served
- Revenue
- Operating income
- Net income



Figure 3-2 Basic Details

	CORP ABC Industries Pvt Ltd						
<u>k</u>	Head Office	Founded		Area Served	Domestic	Revenue	EUR 175.00M
	Company Size 10.000	Registration Number				Operating Income	EUR 10.30M
ABC INDUSTRIES PVT LTD		Registered Country	1	Industry	Distributors, Coal Fuels, Oil Storage , Water	Net Income	EUR 15.00M
noc moost alear there		Туре	CAT		Utilities	Total Assets	EUR 4.30M
		Classification	Medium			Total Equity	EUR 450.00K

Stakeholder Information

This widget contains the details of the key stakeholders for the corporate.

Figure 3-3 Stakeholder

Stakeholde	ers		j7 ⊯
Guarar	ntors	Suppliers	Authorized Signatories
9	Customer	INDIVIDUAL	
9	Customer	INDIVIDUAL	

The following types of stakeholders are displayed in this tile. The user can select the respective tab to view the details.

Tab	Description	
Guarantors	Displays the details of the guarantors for the corporate.	
Suppliers	Displays the details of the suppliers for the corporate.	
Authorized Signatories	Displays the details of the authorized signatories for the corporate.	
Owners	Displays the owner details for the corporate.	
Bankers	Displays the details of the bankers for the corporate.	
Insurers	Displays the details of the insurers for the corporate.	

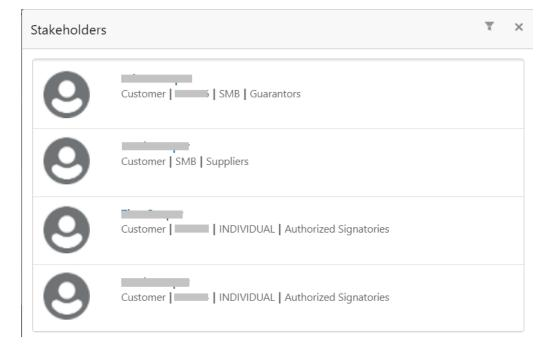


Table 3-2 (Cont.) Stakeholders - Descriptions

Tab	Description	
Buyers	Displays the details of the buyers for the corporate.	
Management Team	Displays the details of the management team for the corporate.	
Sponsors	Displays the details of the sponsors for the corporate.	
Auditors	Displays the details of the auditors for the corporate.	
Debtors	Displays the details of the debtors for the corporate.	
Creditors	Displays the details of the creditors for the corporate.	
Advisors	Displays the details of the advisors for the corporate.	

Click on the individual stakeholders to view the details of the stakeholders in the 360 view.

Figure 3-4 Stakeholder Expanded View



If the stakeholder is a non-customer, the system will launch the **Stakeholder Summary** screen to view non-customer stakeholder details.



Stakeholder Summary				$_{\mu }^{\mu }\rightarrow$
Date of birth	(Gender Marital Status			
General Information			Address and Contact	
ID Type Passport Nationality Resident Status Resident	ID Number Birth Country	Citizenship by Birth Country of Residence	No of addresses Mobile Email	
Related to Other Customers		2 ⁸	KYC	
Guarantors F	ower Of Attorney House	hold		
Customer 5M	16		Status <mark>Non-Compliant</mark> KYC Last Updated Date	

Figure 3-5 Stakeholder Summary

Financial Profile

This widget displays the financial details like Revenue, Operating Income, and Net Income for the corporate.

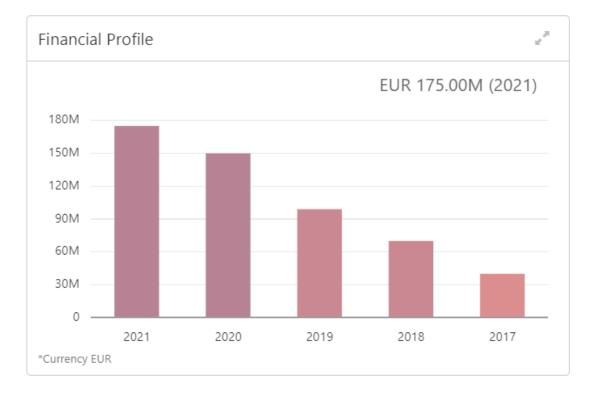


Figure 3-6 Financial Profile



Revenue	Operating Income	Net Income
EUR 175.00M	EUR 10.30M	EUR 15.00M
EUR 150.00M	EUR 87.00M	EUR 107.00M
EUR 99.00M	EUR 7.70M	EUR 92.00M
EUR 70.00M	EUR 20.00M	EUR 99.00M
EUR 40.00M	EUR 25.00M	EUR 76.00M
	EUR 175.00M EUR 150.00M EUR 99.00M EUR 70.00M	EUR 175.00M EUR 10.30M EUR 150.00M EUR 87.00M EUR 99.00M EUR 7.70M EUR 70.00M EUR 20.00M

Figure 3-7 Financial Profile - Expanded View

For more information on the columns in the expanded view, refer to the Column Description table.

 Table 3-3
 Financial Profile - Column Description

Column	Description
Financial Year	Displays the financial year for which the details are displayed.
Revenue	Displays the revenue of the corporate in the financial year.
Operating Income	Displays the operating income of the corporate in the financial year.
Net Income	Displays the net income of the corporate in the financial year.

Industry Wise Presence

This widget displays the different industry sectors to which the corporate caters to.



Figure 3-8 Industry Wise Presence

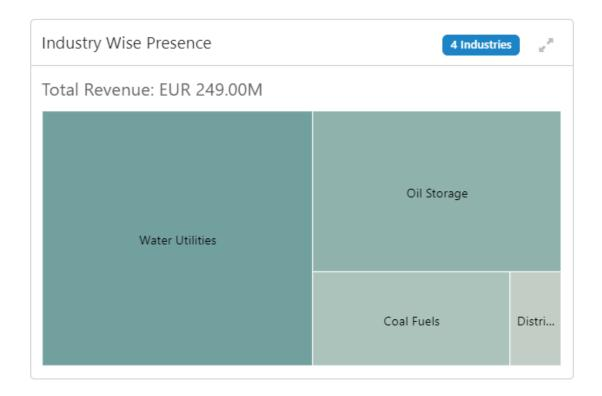


Figure 3-9 Industry Wise Presence - Expanded View

SectorGroupIndustryRevenueOperating ProfitRevenue PeriodinergyEnergyOil, Gas FuelsEUR 35.00MEUR 15.00MQ1 2021inergyEnergyOil, Gas FuelsEUR 30.00MEUR 10.00MQ4 2020	Coal Fuels					
	Sector	Group	Industry	Revenue	Operating Profit	Revenue Period
inergy Energy Oil, Gas Fuels EUR 30.00M EUR 10.00M Q4 2020	nergy	Energy	Oil, Gas Fuels	EUR 35.00M	EUR 15.00M	Q1 2021
	nerav	Energy	Oil, Gas Fuels	EUR 30.00M	EUR 10.00M	Q4 2020
		Lingy				

For more information on the columns in the expanded view, refer to the Column Description table:

 Table 3-4
 Industry Wise Presence - Column Description

Column	Description
Sector	Displays the industry sector in which the corporate is present.



Column	Description
Group	Displays the respective business group.
Industry	Displays the industry for which the details are displayed.
Revenue	Displays the revenue of the corporate in the respective industry.
Operating Profit	Displays the operating profit of the corporate in the respective industry.
Revenue Period	Displays the revenue period for which the revenue and operating profit are displayed.

Table 3-4 (Cont.) Industry Wise Presence - Column Description

Balance Sheet

This widget contains the information about the Corporate's Balance Sheet.





Country Wise Presence

This widget displays the information about the countries where Corporate has offices.





Figure 3-11 Country Wise Presence

Figure 3-12 Country Wise Presence - Expanded View

United States		
Office Name	Address	City Zipcode Contact
AAA Enterprises		
AAA Utility		
AAA Energy		
AAA Coal		
AAA Oil		
AAA Distributor		

For more information on the columns in the expanded view, refer to the Column Description table:

Table 3-5 Country Wise Presence - Column D
--

Column	Description
Office Name	Displays the name of the corporate office.
Address	Displays the address where the corporate office is present.
City	Displays the city where the corporate office is present.



Column	Description
Zip Code	Displays the zip code of the address.
Contact	Displays the contact number of the corporate office.

Table 3-5 (Cont.) Country Wise Presence - Column Description

Subsidiaries

This widget contains the information about the corporate hierarchy and the subsidiary companies.

Figure 3-13 Subsidiaries

Subsidiaries		
	ABC Industries	
	ABC Motors Pvt L	ABC Coal Pvt Ltd
	ABC Trucking Pvt	

Rating

This widget contains the credit rating of the corporate provided by external credit rating agencies or internal ratings provided by the bank.

Figure 3-14 Credit Rating

Rat	ing			2 ⁷⁶
	Moodys	2021	Internal	2021
		BB+		CCC+
	Fitch	2021		
		AAA		



Figure 3-15 Credit Rating - Expanded View

Internal 2021 BB+ ternal 2021 CCC+ tch 2021 AAA	ency Name	Assessment Year	Rating
	odys	2021	BB+
h 2021 AAA	ernal	2021	CCC+
		2021	
		2021	ААА
		2021	AAA
		2021	AAA
		2021	A44
		2021	A44

For more information on the columns in the expanded view, refer to the Column Description table:

 Table 3-6
 Credit Ratings - Column Description

Column	Description
Agency Name	Displays the external agency name which provides the credit rating of the corporate.
Assessment Year	Displays the year of assessment.
Rating	Displays the credit rating of the corporate for the assessment year.

4 Portfolio

This topic describes the information on the product portfolio held by the Corporate with the Bank.

The following figure shows the **Portfolio** section.

Portfolio Loans Trade SCF LM VAM CM Facility Allocation USD 22.00M USD 15.76M USD 0.00 USD 0.00 All Facilities Utilized Overu 6M Guarantee Long Term Working Capital 4M Letter of Credit
 Short Term Working Capital 10unt USE 22.00M 21 Long Term Loan Short Term Loan Short Term W Capital Short Term Loan Guarantee Long Term W Capital Letter of Credit rking Long Term Loar Sanctioned Requested Proposed Approved *6*76

Figure 4-1 Portfolio

The portfolio section contains the following product details:

- Facilities
- Loans
- Trade
- Supply Chain Finance (SCF)
- Liquidity Management (LM)
- Virtual Account Management (VAM)
- Cash Management (CM)

Note:

The widgets corresponding to the products subscribed by the corporate will only be displayed in the portfolio section.

Click on the respective product button on the top left of the portfolio to navigate to the widget corresponding to that product.

Click the *constant the right bottom corner of the portfolio widget to navigate to the selected product 360 view.*

The examples of the product 360 view are shown in the following figures.






Figure 4-2 Facilities

Figure 4-3 Loans

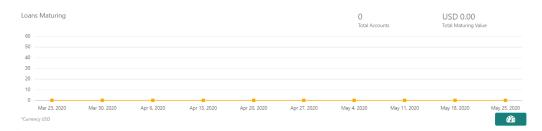


Figure 4-4 Trade

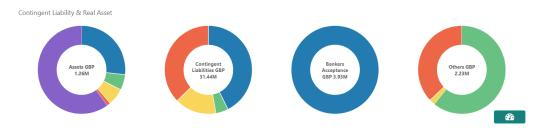


Figure 4-5 Supply Chain Finance (SCF)





Figure 4-6 Liquidity Management

Figure 4-7 Virtual Account Management (VAM)

Accounts & Cash Position

Accounts & Struct	ures	Cash Position by	Currency				3 Currencie
5 Entities	1 Structures	EUR 11 Accounts	0.00 Balance	GBP 21 Accounts	0.00 Balance	USD 4 Accounts	0.00 Balance
36 Virtual Accounts	3 Currencies						

Figure 4-8 Cash Management (CM)

Cash Movement	Inflow	0.00 Total Value	Outflow	0.00 Total Value
	No data to display			
*Currency null	No data to display			æ



5 Actions

This topic describes the information on the pending actions related to the client.

Actions are displayed corresponding to the product selected in **Portfolio** widget. By periodically monitoring this section, the RM can well prioritize their actions to be performed. By periodically monitoring this section, the RM can well prioritize their actions to be performed.

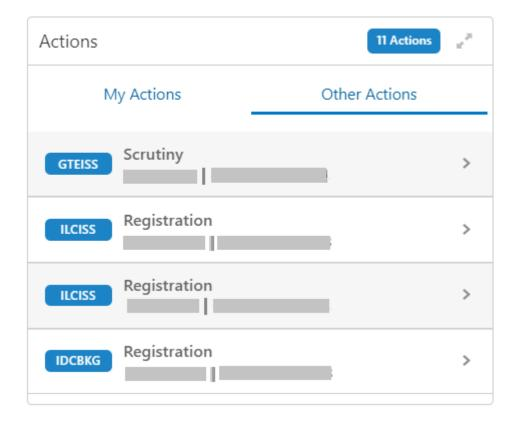


Figure 5-1 Actions

Actions are further grouped as:

Table 5-1 Actions - Tab Description

Tab	Description
My Actions	Displays the pending actions assigned to the logged-in relationship manager.
Other Actions	Displays the pending actions assigned to the users other than the logged-in relationship manager.



Figure 5-2 Actions - Expanded View

My Action	S				
Other Acti	ons				•
Product	Action Name	Date	Severity	Pending with	Description
-	Scrutiny	Nov 5, 2020	М	—	Process Name: Guarantee Issuance Process Ref Number: Application Number: Branch: Amount:
	Registration	Nov 10, 2020	М		Process Name: Import LC Issuance Process Ref Number: Application Number: Branch: Amount:
					Amount: Process Name: Import LC Issuance

In the expanded view, the records can be filtered on the following parameters:

- Severity
- Pending with (the user to whom the actions are assigned)

For more information on the columns in the expanded view, refer to the Column Description table.

Table 5-2 Actions - Column Description

Column	Description
Product	Displays the product in which there are pending actions.
Action Name	Displays the name of the pending action.
Date	Displays the due date for the pending action.
Severity	Displays the severity of the pending action.
Pending with	Displays the user ID with whom the action is pending.
Description	Displays the details of the pending action.



6 Sales Opportunities

This topic describes the information on the sales opportunities (upsell/cross-sell) associated with the corporate customer.

This widget helps the RM to better understand the prospects of new business activities with the customer.

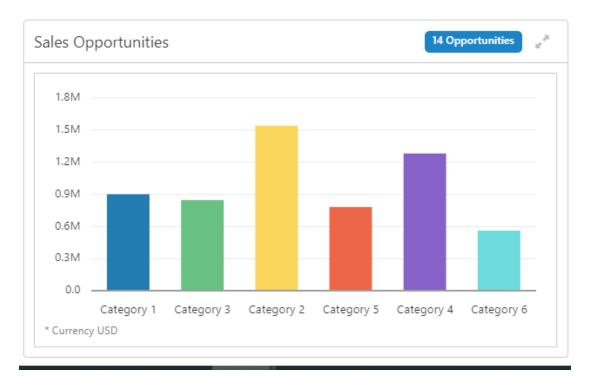


Figure 6-1 Sale Opportunities



Category 1						2 Opportu
pportunity ID	Opportunity	Date Created	Probability	Value	Assigned to	Summary
	Pending Salary Processing	Dec 30, 2020	High		-	
	Lorem ipsum dolor	Nov 23, 2020	High			

Figure 6-2 Sales Opportunities - Expanded View

In the expanded view, the records can be filtered based on the following parameters:

- Product
- Date
- Value
- Probability

For more information on the columns in the expanded view, refer to the Column Description table:

 Table 6-1
 Sales Opportunities - Column Description

Column	Description
Opportunity ID	Displays the ID of the sales opportunity.
Opportunity	Displays the description of the sales opportunity.
Date Created	Displays the date on which the sales opportunity is created.
Profitability	Displays the profitability of the sales opportunity.
Value	Displays the value of the sales opportunity.
Assigned to	Displays the user ID to which the sales opportunity is assigned.
Summary	Displays the summary of the sales opportunity.



7 Service Requests

This topic describes the information on the outstanding service requests raised by the customer.

By periodically monitoring this widget, the Relationship manager can do follow-ups and help address the issues faster.

ervice Requests	7 Requests
Form Issue Nov 15, 2020	>
Bulk Credit Card Issuance Nov 20, 2020	>
Change of Authorised Signatories Dec 12, 2020	>
Request for a drop box Dec 12, 2020	>
Issue with Internet Banking Dec 12, 2020	>

Figure 7-1 Service Request



ervice Requests							Ŧ
Source ID 🔺	Reference No	Severity	Date Created	Assigned to	Status	Date Last Updated	Summary
Form Issue	7	HIGH	Nov 15, 2020		OPEN		
Bulk Credit Card Issuance	6	HIGH	Nov 20, 2020		OPEN		
Change of Authorised Signatories	2	LOW	Dec 12, 2020		OPEN		
	-		D 40.0000	CALIBADIN	00511		

Figure 7-2 Service Request - Expanded View

In the expanded view, the records can be filtered on the following parameters:

- Severity
- Date
- Assigned to
- Status

For more information on the columns in the expanded view, refer to the Column Description table:

Table 7-1 Service Requests - Column Description

Column	Description
Source ID	Displays the source ID of the service request.
Reference No	Displays the reference number of the service request.
Severity	Displays the severity of the service request.
Date Created	Displays the date on which the service request is created.
Assigned to	Displays the user ID to which the service request is assigned.
Status	Displays the status of the service request.
Date Last Updated	Displays the date on which the service request was last updated.
Summary	Displays the summary of the service request.

8 My Diary

This topic describes the information to track the to-do list for a relationship manager.

The relationship managers can add entries or the tasks that they need to perform in near future. The relationship manager can also assign priorities to the tasks, set a due date, and status for the task in this widget.

My Diary		3 Actions +
LOW	Follow up on Financial Reports Mar 31, 2022	>
НІБН	Facility Enhancement Jan 11, 2022	>
MEDIUM	Loan Syndication Proposal Dec 31, 2021	>

Figure 8-1 My Dairy

Figure 8-2 My Diary - Expanded View

ask Subject	 Date Created 	Due Date	Priority	Status	Assigned by	Description	
ollow up on Financial Reports	Nov 11, 2021	Mar 31, 2022	LOW	OPEN			
acility Enhancement	Nov 11, 2021	Jan 11, 2022	HIGH	OPEN			
oan Syndication Proposal	Nov 11, 2021	Dec 31, 2021	MEDIUM	OPEN			



In the expanded view, the records can be filtered on the following parameters:

- Priority
- Due Date
- Status

For more information on the columns in the expanded view, refer to the Column Description table:

Table 8-1 My Diary - Column Description

Column	Description
Task Subject	Displays the subject of the task to be completed.
Date Created	Displays the date on which the task is created.
Due Date	Displays the due date for the task to be completed.
Priority	Displays the priority of the task to be completed.
Status Displays the status of the task to be completed.	
Assigned by	Displays the ID of the user who assigned the task.
Description	Displays the description of the task.



Index

А

Actions, 5-1

С

Corporate 360 Page, 2-1 Customer Demographics, 3-1

Μ

My Diary, <mark>8-1</mark>

0

Overview - Corporate 360, 1-1

Ρ

Portfolio, 4-1

S

Sales Opportunities, 6-1 Service Requests, 7-1

