StorageTek SL4000 Modular Library System SCSI Reference Guide





StorageTek SL4000 Modular Library System SCSI Reference Guide,

E76472-04

Copyright © 2017, 2022, Oracle and/or its affiliates.

This software and related documentation are provided under a license agreement containing restrictions on use and disclosure and are protected by intellectual property laws. Except as expressly permitted in your license agreement or allowed by law, you may not use, copy, reproduce, translate, broadcast, modify, license, transmit, distribute, exhibit, perform, publish, or display any part, in any form, or by any means. Reverse engineering, disassembly, or decompilation of this software, unless required by law for interoperability, is prohibited.

The information contained herein is subject to change without notice and is not warranted to be error-free. If you find any errors, please report them to us in writing.

If this is software or related documentation that is delivered to the U.S. Government or anyone licensing it on behalf of the U.S. Government, then the following notice is applicable:

U.S. GOVERNMENT END USERS: Oracle programs (including any operating system, integrated software, any programs embedded, installed or activated on delivered hardware, and modifications of such programs) and Oracle computer documentation or other Oracle data delivered to or accessed by U.S. Government end users are "commercial computer software" or "commercial computer software documentation" pursuant to the applicable Federal Acquisition Regulation and agency-specific supplemental regulations. As such, the use, reproduction, duplication, release, display, disclosure, modification, preparation of derivative works, and/or adaptation of i) Oracle programs (including any operating system, integrated software, any programs embedded, installed or activated on delivered hardware, and modifications of such programs), ii) Oracle computer documentation and/or iii) other Oracle data, is subject to the rights and limitations specified in the license contained in the applicable contract. The terms governing the U.S. Government's use of Oracle cloud services are defined by the applicable contract for such services. No other rights are granted to the U.S. Government.

This software or hardware is developed for general use in a variety of information management applications. It is not developed or intended for use in any inherently dangerous applications, including applications that may create a risk of personal injury. If you use this software or hardware in dangerous applications, then you shall be responsible to take all appropriate fail-safe, backup, redundancy, and other measures to ensure its safe use. Oracle Corporation and its affiliates disclaim any liability for any damages caused by use of this software or hardware in dangerous applications.

Oracle, Java, and MySQL are registered trademarks of Oracle and/or its affiliates. Other names may be trademarks of their respective owners.

Intel and Intel Inside are trademarks or registered trademarks of Intel Corporation. All SPARC trademarks are used under license and are trademarks or registered trademarks of SPARC International, Inc. AMD, Epyc, and the AMD logo are trademarks or registered trademarks of Advanced Micro Devices. UNIX is a registered trademark of The Open Group.

This software or hardware and documentation may provide access to or information about content, products, and services from third parties. Oracle Corporation and its affiliates are not responsible for and expressly disclaim all warranties of any kind with respect to third-party content, products, and services unless otherwise set forth in an applicable agreement between you and Oracle. Oracle Corporation and its affiliates will not be responsible for any loss, costs, or damages incurred due to your access to or use of third-party content, products, or services, except as set forth in an applicable agreement between you and Oracle.

Contents

| Preface | |
|--|----------|
| Documentation Accessibility | V |
| Related Documentation | V |
| SL4000 FC Implementation | |
| SL4000 SCSI Operation and Configuration | |
| Behavior of Unavailable Fibre Channel Ports | 2-1 |
| Multiple Initiator Support | 2-1 |
| Reservation Handling | 2-2 |
| Compatible Reservation Handling Bit | 2-2 |
| Reserve and Release Management Method Command Restriction | ons 2-2 |
| Persistent Reservation Management Method Command Restrict | ions 2-3 |
| Configuring SCSI Access in a Partitioned Library | 2-4 |
| Command Handling for a SCSI Host without Access to a Partition | n 2-5 |
| Sharing CAPs in a SCSI Partition | 2-5 |
| SCSI Element Addressing | 2-6 |
| Empty Drive Slot Element Addressing | 2-7 |
| Behavior During LTO9 Tape Calibration | 2-7 |
| SL4000 SCSI Commands | |
| Command Descriptor Block (CDB) Structure | 3-1 |
| Control Byte Structure | 3-2 |
| Supported SCSI Command Status Byte Codes | 3-3 |
| Initialize Element Status (07h) | 3-3 |
| Initialize Element Status with Range (37h) | 3-4 |
| Inquiry (12h) | 3-4 |
| Standard Inquiry Data Definition | 3-5 |
| Supported Pages | 3-7 |
| Unit Serial Number Page | 3-8 |



| Device Identification Page | 3-9 |
|--|------|
| Log Sense (4Dh) | 3-11 |
| Supported Pages Page | 3-11 |
| Last n Errors Events Page | 3-12 |
| Mode Select 6-byte (15h) and Mode Select 10-byte (55h) | 3-12 |
| Mode Select Parameter Header | 3-13 |
| Fibre Channel Logical Unit Page | 3-14 |
| Fibre Channel Port Control Page | 3-14 |
| Element Address Assignment Mode Page | 3-15 |
| Mode Sense 6-byte (1Ah) and Mode Sense 10-byte (5Ah) | 3-16 |
| Mode Sense Parameter Header | 3-18 |
| FC Logical Unit Control Page | 3-19 |
| FC Port Control Page | 3-19 |
| Element Address Assignment Page | 3-20 |
| Transport Geometry Mode Page | 3-21 |
| Device Capabilities Page | 3-22 |
| Move Medium (A5h) | 3-23 |
| Persistent Reserve In (5Eh) | 3-24 |
| Read Keys Data | 3-25 |
| Read Reservation Data | 3-25 |
| Reservation Descriptor | 3-26 |
| Report Capabilities Data | 3-26 |
| Persistent Reserve Out (5Fh) | 3-27 |
| Persistent Reserve Out Parameter List | 3-29 |
| Position to Element (2Bh) | 3-31 |
| Prevent/Allow Medium Removal (1Eh) | 3-31 |
| Read Element Status (B8h) | 3-32 |
| Element Status Data Header | 3-34 |
| Element Status Page Header | 3-34 |
| Element Descriptors | 3-35 |
| Release (17h) | 3-42 |
| Report LUNs (A0h) | 3-42 |
| Report LUNs Data | 3-43 |
| Report Target Port Groups (A3h) | 3-44 |
| Report Target Port Group Data | 3-44 |
| Target Port Group Descriptor Data | 3-45 |
| Target Port Descriptor Data | 3-46 |
| Request Sense (03h) | 3-46 |
| Request Sense Data | 3-47 |
| Additional Sense Codes and Qualifiers | 3-48 |
| Not Ready Sense Key (2h) Codes | 3-48 |
| | |



| Medium Error (3h) Codes | 3-50 |
|---------------------------------------|------|
| Hardware Error Sense Key (4h) Codes | 3-50 |
| Illegal Request Sense Key (5h) Codes | 3-51 |
| Unit Attention Sense Key (06h) Codes | 3-51 |
| Aborted Command Sense Key (0Bh) Codes | 3-53 |
| Request Volume Element Address (B5h) | 3-53 |
| Volume Element Address Header | 3-54 |
| Reserve (16h) | 3-55 |
| Send Diagnostic (1Dh) | 3-55 |
| Send Volume Tag (B6h) | 3-56 |
| Send Volume Tag Parameter List | 3-56 |
| Test Unit Ready (00h) | 3-57 |



Preface

This guide contains information about the Small Computer System Interface (SCSI) command set. It is intended for independent software vendors (ISVs), operating system developers, and engineers responsible for implementing the SCSI over a Fibre Channel (FC) physical interface on Oracle's StorageTek SL4000 modular library system.



Refer to the tape drive documentation for information about SCSI commands for a specific tape drive.

Documentation Accessibility

For information about Oracle's commitment to accessibility, visit the Oracle Accessibility Program website at http://www.oracle.com/pls/topic/lookup?ctx=acc&id=docacc.

Access to Oracle Support

Oracle customers that have purchased support have access to electronic support through My Oracle Support. For information, visit http://www.oracle.com/pls/topic/lookup?ctx=acc&id=info Or visit http://www.oracle.com/pls/topic/lookup?ctx=acc&id=trs if you are hearing impaired.

Related Documentation

Go to the Tape Storage section of the Oracle Help Center (https://docs.oracle.com/en/storage/tape-storage/index.html) for SL4000 documentation:

- SL4000 Library Guide
- SL4000 SCSI Reference Guide
- SL4000 SCI Reference Guide
- SL4000 Security Guide
- SL4000 Safety and Compliance Guide
- SL4000 Licensing Information User Guide



1

SL4000 FC Implementation

The FC implementation on the SL4000 conforms to the American National Standards Institute (ANSI) and National Committee for Information Technology Standards (NCITS), formerly X3.

Library Support

- Supports arbitrated loop and direct fabric attach
- FCP (SCSI-3) command set for medium changer devices
- Class 3 level of service
- Private and public loop operations
- Hard-assigned port addresses (AL-PA)
- Basic and extended link services
- Connections to an external hub (or switch)
- Data transfer rates of 100 MB/s
- Standard approved length shortwave fibre optic cables
- Multimode laser operating at 780 nm (shortwave) non-OFC

Hub Support

- Standard approved length fibre optic and copper cables
- Multimode laser operating at 780 nm (shortwave) non-OFC
- Single mode laser operating at 1300 nanometers (longwave)
- Cascading hub attachments
- Gigabit Interface Converter (GBIC) connections in the hub

Switch Support

Attachment to FL Ports

Task Management Support

- BLS ABTS
- Abort Task Set
- Clear Task Set
- LUN Reset
- Target Reset





The library does not support Clear ACA.



SL4000 SCSI Operation and Configuration

- Behavior of Unavailable Fibre Channel Ports
- Multiple Initiator Support
- · Reservation Handling
- Configuring SCSI Access in a Partitioned Library
- Sharing CAPs in a SCSI Partition
- SCSI Element Addressing

Behavior of Unavailable Fibre Channel Ports

The Library Controller FC Port 2 is unavailable and supports a limited set of commands until you activate it with a hardware activation file.

The SL4000 library comes standard with two ports (1 and 2). However, by default only port 1 is active (available). Port 2 is unavailable until you install the redundant control paths (multiport) hardware activation file. See the *SL4000 Library Guide* for more information. The library can receive commands on an unavailable port. However, the library only fully supports the following commands on an unavailable port:

- Inquiry (12h)
- Report LUNs (A0h)
- Report Target Port Groups (A3h)
- Request Sense (03h)

For all other commands, the library:

- · Terminates the command with Check Condition (02h) status
- Sets the sense key to Not Ready (02h), ASC to 04h, and ASCQ to 0ch Not Ready, Logical Unit Not Accessible, Target Port in Unavailable State

Multiple Initiator Support

The library supports multiple initiators.

- The library supports unit reserve, release, and persistent reserve commands. Host software should reserve resources whenever possible.
- The library does not maintain a separate "prevent" or "allow" state for each initiator.
 There is a single state for all initiators. Therefore, if any initiator sends a Prevent Medium Removal command, the library locks the CAPs. If any initiator sends an Allow Media Removal command, the library unlocks the CAPs. For more information, see Prevent/ Allow Medium Removal (1Eh).



Reservation Handling

The library supports two types of reservation management methods: Reserve and Release, and Persistent Reservation.

- Reserve and Release defined by the ANSI SCSI-3 Primary Commands (SPC-2) Standard. See Reserve and Release Management Method Command Restrictions for command reservation restrictions.
- Persistent Reservation defined by the ANSI SCSI-3 Primary Commands (SPC-3) Standard. See Persistent Reservation Management Method Command Restrictions for command reservation restrictions.

Compatible Reservation Handling Bit

A Compatible Reservation Handling (CRH) value of 0 indicates the library processed the reserve or release command as defined in SPC-2.

The library returns 0 for the CRH bit in the Persistent Reserve In (5Eh) Report Capabilities Data page. The library will return a Reservation Conflict (18h) when it receives a reserve or release command from the same initiator that holds the persistent reservation.

Reserve and Release Management Method Command Restrictions

For the reserve and release management method, the library imposes command restrictions when the library is reserved by another initiator.

- Conflict The library terminates the command with a Reservation Conflict (18h) status.
- Allowed The library executes the command normally.

Table 2-1 Reserve and Release Management Method Command Restrictions

| Command | Action when the Library is Reserved by Another Initiator |
|---|--|
| Initialize Element Status (07h) | Conflict |
| Initialize Element Status w/Range (37h) | Conflict |
| Inquiry (12h) | Allowed |
| Log Sense (4Dh) | Allowed |
| Mode Select (15h/55h) | Conflict |
| Mode Sense (1Ah/5Ah) | Conflict |
| Move Medium (A5h) | Conflict |
| Persistent Reserve In (5Eh) | Conflict |
| Persistent Reserve Out (5Fh) | Conflict |
| Position to Element (2Bh) | Conflict |
| Prevent/Allow Media Removal (1Eh) | Prevent = 0, Allowed |
| | Prevent = 1, Conflict |



Table 2-1 (Cont.) Reserve and Release Management Method Command Restrictions

| Command | Action when the Library is Reserved by Another Initiator |
|--------------------------------------|--|
| Read Element Status (B8h) | Conflict |
| Release (17h) | Allowed ¹ |
| Report LUNs (A0h) | Allowed |
| Report Target Port Groups (A3h) | Allowed |
| Request Sense (03h) | Allowed |
| Request Volume Element Address (B5h) | Conflict |
| Reserve (16h) | Conflict |
| Send Diagnostics (1Dh) | Conflict |
| Send Volume Tag (B6h) | Conflict |
| Test Unit Ready (00h) | Conflict |

¹ The reservation is not released.

Persistent Reservation Management Method Command Restrictions

For the persistent reservation management method, the library imposes command restrictions when the library is reserved by another initiator.

- **Conflict** The library terminates the command with a Reservation Conflict (18h) status.
- Allowed The library executes the command normally.

Table 2-2 Persistent Reservation Command Restrictions when the Library is Reserved by Another Initiator

| Command | Non-Registered Initiator ¹ | Registered Initiator: Exclusive Access Reservation ² | Registered Initiator: Exclusive Access Registrant Only ³ |
|---|--|--|--|
| Initialize Element Status (07h) | Conflict | Conflict | Allowed |
| Initialize Element Status w/Range (37h) | Conflict | Conflict | Allowed |
| Inquiry (12h) | Allowed | Allowed | Allowed |
| Log Sense (4Dh) | Allowed | Allowed | Allowed |
| Mode Select (15h/55h) | Conflict | Conflict | Allowed |
| Mode Sense (1Ah/5Ah) | Conflict | Conflict | Allowed |
| Move Medium (A5h) | Conflict | Conflict | Allowed |
| Persistent Reserve In (5Eh) | Allowed | Allowed | Allowed |
| Persistent Reserve Out (5Fh) - SA=Register | Allowed | Allowed | Allowed |
| Persistent Reserve Out (5Fh) - SA=Reserve | Conflict | Conflict | Conflict |



Table 2-2 (Cont.) Persistent Reservation Command Restrictions when the Library is Reserved by Another Initiator

| Command | Non-Registered Initiator ¹ | Registered Initiator: Exclusive Access Reservation ² | Registered Initiator: Exclusive Access Registrant Only ³ |
|--|--|--|--|
| Persistent Reserve Out (5Fh) - SA=Release | Conflict | Allowed ⁴ | Allowed ⁵ |
| Persistent Reserve Out (5Fh) - SA=Clear | Conflict | Allowed | Allowed |
| Persistent Reserve Out (5Fh) - SA=Preempt | Conflict | Allowed | Allowed |
| Persistent Reserve Out (5Fh) - SA=Preempt/Abort | Conflict | Allowed | Allowed |
| Persistent Reserve Out (5Fh) - SA=Register and Ignore | Allowed | Allowed | Allowed |
| Position to Element (2Bh) | Conflict | Conflict | Allowed |
| Prevent/Allow Media Removal (1Eh) Prevent = 0 | Allowed | Allowed | Allowed |
| Prevent/Allow Media Removal (1Eh) Prevent = 1 | Conflict | Conflict | Allowed |
| Read Element Status (B8h) | Conflict | Conflict | Allowed |
| Release (17h) | Conflict | Conflict | Conflict |
| Report LUNs (A0h) | Allowed | Allowed | Allowed |
| Report Target Port Groups (A3h) | Allowed | Allowed | Allowed |
| Request Sense (03h) | Allowed | Allowed | Allowed |
| Request Volume Element Address (B5h) | Conflict | Conflict | Allowed |
| Reserve (16h) | Conflict | Conflict | Conflict |
| Send Diagnostics (1Dh) | Conflict | Conflict | Allowed |
| Send Volume Tag (B6h) | Conflict | Conflict | Allowed |
| Test Unit Ready (00h) | Conflict | Conflict | Allowed |

¹ Action when a non-registered initiator sends a command to a library reserved by another initiator.

Configuring SCSI Access in a Partitioned Library

Configure the Host World Wide Port Name and LUN to provide the host access to a partition.



² Action when a registered initiator sends a command to a library reserved by another initiator that has an Exclusive Access reservation.

³ Action when a registered initiator sends a command to a library reserved by another initiator that has an Exclusive Access Registrant Only reservation.

⁴ The reservation is not released.

⁵ The reservation is not released.

When you first enable partitioning, all resources belong to the DefaultPartition. Any SCSI hosts that had access to the library before you enabled partitioning will automatically have access to the DefaultPartition once partitioning is enabled.

Use the SL4000 GUI to configure partitioning and SCSI host access to each partition. To grant access to a custom partition, you must provide the Host World Wide Port Name and a LUN. All hosts must have a connection to LUN 0. Additional LUN configuration will allow access to more than one partition. For more information, see the *SL4000 Library Guide*.

Example 2-1 SCSI Host Access in a Library with Two Partitions

Partition 1 could have the following host access:

Host 1, LUN 0

Host 2, LUN 0

Host 3, LUN 0

Partition 2 could have the following host access:

Host 2, LUN 1

Host 5, LUN 0

When Host 2 sends a command on LUN 0, the library directs the commands to partition 1. When Host 2 send a command on LUN 1, the library directs the command to partition 2.

Command Handling for a SCSI Host without Access to a Partition

If a SCSI host sends a command to a partition that it does not have access to, the library will respond differently depending on the command sent.

- Inquiry returns Good (00h) with the Inquiry Data Peripheral Qualifer set to 001b instead of 000b.
- Request Sense returns Good (00h) with the sense data set to LUN Access Not Authorized (02h/74h/71h).
- Report LUNs returns Good (00h) and the Report LUNs Data reports LUN 0.
- All other commands return Check Condition (02h) with the sense data set to LUN Access Not Authorized (02h/74h/71h).

For more information on sense data, see Additional Sense Codes and Qualifiers.

Sharing CAPs in a SCSI Partition

A partition must "own" a shared CAP before it can use it. As a best practice, you should avoid assigning a shared CAP pool to a SCSI partition.

In a partitioned library, you can configure CAPs as a shared resource. To use a shared CAP, the partition must "own" the CAP, which reserves exclusive use of the CAP for that partition.

Until the partition owns a CAP, the SCSI interface will report the CAP state as open (even though the CAP may actually be closed). You must use the GUI to reserve ownership of the CAP before entering or ejecting cartridges. Once you complete the CAP operation, you must unassign the CAP to make it available to other partitions (see the *SL4000 Library Guide*).



Command Handling for an Unowned, Shared CAP

The library will process commands that include any unowned CAP elements as if the CAP is open:

- A Move Medium (A5h) command to or from an unowned CAP will return Check Condition (02h) status. The sense data will indicate Not Ready, CAP Open (2h/3Ah/02h).
- A Read Element Status (B8h) command that includes an unowned CAP element will return Good (00h) status. The Import/Export Element descriptor data for the CAP element will return an exception condition indicating the CAP is open (Except = 1, ASC = 3Ah, and ASCQ = 02h).

Locked/Unlocked State for a Shared CAP

You can only open an unlocked CAP. The state of the CAP depends on the "prevent" or "allow" medium removal state. For more information, see Prevent/Allow Medium Removal (1Eh).

Example 2-2 Shared CAP Locked/Unlocked State for a Library with Two Partitions

| CAP Assignment | Partition 1 Prevent/ Allow Removal State | Partition 2 Prevent/ Allow Media Removal State | CAP State |
|-------------------------|---|--|-----------|
| Unassigned | Maintained by the library | Maintained by the library | Locked |
| Assigned to Partition 1 | Partition 1 Allowed Maintained by the library | | Unlocked |
| Assigned to Partition 1 | Prevented | Maintained by the library | Locked |
| Assigned to Partition 2 | Maintained by the library | Allowed | Unlocked |
| Assigned to Partition 2 | Maintained by the library | Prevented | Locked |

SCSI Element Addressing

The SCSI element address depends on the element type.

Each library or partition uses a fixed starting address for each element type. Then, within each element type, the element addresses are sequential. You can use the GUI to view the element ID for a particular cell in the library (see *SL4000 Library Guide*).

| Element Type | Starting SCSI Element Address |
|---|-------------------------------|
| Medium Transport Element (Robot) | 0 |
| Import/Export Elements (CAPs and AEMs) | 10 |
| Data Transfer Elements (Drives and Empty Drive Slots) | 1000 |



| Element Type | Starting SCSI Element Address |
|------------------------------------|-------------------------------|
| Storage Elements (Cartridge Cells) | 2000 |

Empty Drive Slot Element Addressing

Unlike the SL3000, the SL4000 library assigns a SCSI element address to empty drive slots. Therefore, removing or adding a drive tray will not cause the library to renumber the data transfer element addresses.

If you send a Read Element Status (B8h) command for an empty drive slot, the library will return an Element Descriptor with the slot marked as disabled with an exception. The library sets the ASC/ASCQ to 3Bh/1Ah indicating an empty drive slot.

Behavior During LTO9 Tape Calibration

When LTO9 media is first loaded into the LTO9 drive, the drive automatically initiates tape calibration, which includes initialization and characterization of the cartridge. IBM has stated that LTO9 calibration may require 20 minutes to 2 hours to complete.

In order to accommodate host time out constraints during calibration, special processing is added:

- The SCSI interface returns GOOD status to the host as soon as the library determines that the IBM LTO9 drive is calibrating the tape.
 - Normally, when fast mode is disabled, the library waits until the tape drive indicates
 the tape is loaded and the drive is ready to accept SCSI commands on the data path.
 - During calibration, the drive interface returns Not Ready, Becoming Ready to SCSI commands on the data path: Sense Key = 02, ASC = 04h, ASCQ = 01h.
- If the host issues a dismount command while the drive is calibrating, the library returns a Check Condition, Illegal Request, Medium Not Present, Drive Not Unloaded: Sense Key = 05h, ASC = 3Ah, ASCQ = 00h.



SL4000 SCSI Commands

- · Command Descriptor Block (CDB) Structure
- Supported SCSI Command Status Byte Codes
- Initialize Element Status (07h)
- Initialize Element Status with Range (37h)
- Inquiry (12h)
- Log Sense (4Dh)
- Mode Select 6-byte (15h) and Mode Select 10-byte (55h)
- Mode Sense 6-byte (1Ah) and Mode Sense 10-byte (5Ah)
- Move Medium (A5h)
- Persistent Reserve In (5Eh)
- Persistent Reserve Out (5Fh)
- Position to Element (2Bh)
- Prevent/Allow Medium Removal (1Eh)
- Read Element Status (B8h)
- Release (17h)
- Report LUNs (A0h)
- Report Target Port Groups (A3h)
- Request Sense (03h)
- Request Volume Element Address (B5h)
- Reserve (16h)
- Send Diagnostic (1Dh)
- Send Volume Tag (B6h)
- Test Unit Ready (00h)

Command Descriptor Block (CDB) Structure

Each command follows a specified command descriptor block structure.

- The first byte contains the operation code a Group Code that provides eight groups of commands and a Command Code that provides 32 command codes for each group.
- The second byte starts the command parameters.
- The last byte is the control byte (see Control Byte Structure).

For some commands, a list of parameters accompanies the request during data out. For all commands, if there is an invalid parameter in the CDB, then the library terminates the command without altering the medium.

6-Byte Command Structure

| | | Bit | | | | | | | | |
|--------|-----------------------------|--------------|---|---|---|---|---|---|--|--|
| Byte | 7 | 6 | 5 | 4 | 3 | 2 | 1 | 0 | | |
| 0 | Group Code Command Code | | | | | | | | | |
| 1 | Reserved Command Parameters | | | | | | | | | |
| 2 to 4 | Command Parameters | | | | | | | | | |
| 5 | | Control Byte | | | | | | | | |

10-Byte Command Structure

| | Bit | | | | | | | | |
|--------|-----------------------------|---|---|---|---|---|---|---|--|
| Byte | 7 | 6 | 5 | 4 | 3 | 2 | 1 | 0 | |
| 0 | Operation Code | | | | | | | | |
| 1 | Reserved Command Parameters | | | | | | | | |
| 2 to 8 | Command Parameters | | | | | | | | |
| 9 | Control Byte | | | | | | | | |

12-Byte Command Structure

| | | | | | Bit | | | | | | | |
|--------|---|-----------------------------|--|---------|------------|--|--|--|--|--|--|--|
| Byte | 7 | 6 5 4 3 2 1 0 | | | | | | | | | | |
| 0 | | Operation Code | | | | | | | | | | |
| 1 | | Reserved Command Parameters | | | | | | | | | | |
| 2 to 9 | | | | Command | Parameters | | | | | | | |
| 10 | | Reserved | | | | | | | | | | |
| 11 | | | | Contro | ol Byte | | | | | | | |

Control Byte Structure

The control byte is the last byte of every command descriptor block (CDB).

| | | Bit | | | | | | | | | |
|-------------|--------|----------|---|----------|---|----------|----------|----------|--|--|--|
| Byte | 7 | 6 | 5 | 4 | 3 | 2 | 1 | 0 | | | |
| 5, 9, or 11 | Vendor | Specific | | Reserved | | NACA (0) | Flag (0) | Link (0) | | | |

Vendor Specific

Provides information about the device.



NACA (Normal auto contingent allegiance)

Controls the rules for handling an auto contingent condition caused by a command. When NACA is 0, the command will return a check condition if a contingent allegiance condition occurs.

Flag (not supported)

Causes an interrupt in the initiator allowing a device to respond with intermediate status. This bit is should be 0.

Link (not supported)

Allows devices that support command linking to continue the I/O process. This bit should be $\ensuremath{\text{0}}$

Supported SCSI Command Status Byte Codes

The status byte can only be one of several codes.

Good (00h)

Indicates the device successfully completed the command.

Check Condition (02h)

Occurs when an error, unit exception, or abnormal condition generates sense data caused by one of the following conditions:

- Issuing an invalid command or parameter
- Issuing a command to a device that is not ready
- Detecting a hardware error
- Sensing an illegal request

Busy (08h)

Occurs when the target cannot accept a command from an otherwise acceptable initiator. Normally, to recover from a Busy status, the initiator reissues the command.

Reservation Conflict (18h)

Occurs whenever a SCSI initiator attempts to access a logical unit that is reserved by another initiator.

Initialize Element Status (07h)

Initialize Element Status (07h) requests an audit of the library. The library accepts this command for compatibility, but it does not perform any action.

At power-on or after the front door opens/closes, the library performs a full audit and then maintains a cartridge inventory during operation. Use Read Element Status (B8h) to obtain the cartridge inventory.

| | | Bit | | | | | | | | | | |
|--------|---|----------------------|--|-----------|------------|--|--|--|--|--|--|--|
| Byte | 7 | 7 6 5 4 3 2 1 0 | | | | | | | | | | |
| 0 | | Operation Code (07h) | | | | | | | | | | |
| 1 | | Ignored Reserved | | | | | | | | | | |
| 2 to 4 | | | | Res | erved | | | | | | | |
| 5 | | | | Control E | Byte (00h) | | | | | | | |



Initialize Element Status with Range (37h)

Initialize Element Status with Range (37h) requests an audit for a range of cells in the library. The library accepts this command for compatibility, but it does not perform any action.

At power-on or after the front door opens/closes, the library performs a full audit and then maintains a cartridge inventory while operating. Use Read Element Status (B8h) to obtain the cartridge inventory.

| | | | | | Bit | | | | | |
|--------|---|--|----|--------------|--------------|------|--|--|--|--|
| Byte | 7 | 7 6 5 4 3 2 1 0 | | | | | | | | |
| 0 | | Operation Code (37h) | | | | | | | | |
| 1 | | Ignored Reserved Fast (Ignored) Range(Ignored) | | | | | | | | |
| 2 to 3 | | Element Address (Ignored) | | | | | | | | |
| 4 to 5 | | | | Res | erved | | | | | |
| 6 to 7 | | | Nu | ımber of Ele | ments (Ignoi | red) | | | | |
| 8 | | Reserved | | | | | | | | |
| 9 | | | | Control E | Byte (00h) | | | | | |

Inquiry (12h)

Inquiry (12h) requests information about library parameters.



The Inquiry command returns Check Condition (02h) status only when it cannot return the requested data. This command will not clear any pending unit attention conditions.

| | | Bit | | | | | | | | | | |
|--------|---|--|----|--------------|---------------|-----|--|--|--|--|--|--|
| Byte | 7 | 7 6 5 4 3 2 1 0 | | | | | | | | | | |
| 0 | | Operation Code (12h) | | | | | | | | | | |
| 1 | | Ignored Reserved CmdDt (0) EVPD (0 or 1) | | | | | | | | | | |
| 2 | | | Pa | ige Code (00 |)h, 80h, or 8 | 3h) | | | | | | |
| 3 to 4 | | Allocation Length | | | | | | | | | | |
| 5 | | | | Control E | Byte (00h) | | | | | | | |

CmdDt (Command Support Data - not supported)Set this to 0.

EVPD (Enable vital product data)

0 = Requests standard inquiry data



1 = Requests vital support product data

Page Code

If EVPD is 0, set the page code to 00h. If EVPD is 1, set the page code to:

- 00h = Supported vital product page
- 80h = Unit serial number page
- 83h = Device identification page

Allocation Length

The library transfers either the number of bytes specified by the Allocation Length field or all of the available inquiry data, whichever is less. The page lengths are:

- 38h (56d) bytes for standard inquiry data
- 07h (7d) bytes for the supported vital product page
- 10h (16d) bytes or 16h (22d) bytes for the unit serial number page
- 2Ch (44d) bytes for the device identification page

Standard Inquiry Data Definition

| | | | | | Bit | | | | | |
|----------|----------|--|--------|------------|--------------|--------------|------------|-------------|--|--|
| Byte | 7 | 6 | 5 | 4 | 3 | 2 | 1 | 0 | | |
| 0 | Per | ripheral Qual | lifier | | Perip | heral Device | е Туре | | | |
| 1 | RMB (1) | | | | Reserved | | | | | |
| 2 | | | | Versio | n (05h) | | | | | |
| 3 | Rese | Reserved NACA (0) HiSup (1) Response Data Format (2) | | | | | | | | |
| 4 | | Additional Length (33h) | | | | | | | | |
| 5 | SCCS (0) | ACC (0) | TPGS | (01b) | 3PC (0) | Rese | erved | Protect (0) | | |
| 6 | BQue (0) | EncServ (0) | VS (0) | MultiP (1) | MChngr (0) | | Reserved | | | |
| 7 | | Rese | erved | | LINKED (0) | Reserved | CmdQue (0) | SftRe (0) | | |
| 8 to 15 | | Vendor Identification | | | | | | | | |
| 16 to 31 | | Product Identification | | | | | | | | |
| 32 to 55 | | | | Product Re | vision Level | | | | | |

Peripheral Qualifier

000b = The specified peripheral device type is currently connected to this logical unit. 001b = The device server can support the specified peripheral device type on this logical unit. However, the physical device is not currently connected to this logical unit. The library returns this value when either:

- The redundant control paths (multi-port) hardware activation file is not installed, and the Inquiry command is received on a non-activated port.
- Partitioning is enabled, and the host that issued this command does not have access to a partition. For more information, see Configuring SCSI Access in a Partitioned Library.

011b = The command was sent to an unsupported logical unit.



Peripheral Device Type

08h = The library is a medium changer device.

1Fh = The command was sent to an unsupported logical unit.

RMB (Removable Medium)

1 = The medium is removable.

Version

05h = The library complies with SCSI-3.

NACA (Normal Auto Contingent Allegiance - not supported)

0 = The library does not support setting NACA to one in the control byte of a CDB.

HiSup (Hierarchical Addressing Support)

1 = The library uses the hierarchical addressing module to identify logical units.

Response Data Format

2 = The data complies with the SCSI-3 specification.

Additional Length

33h = 51d bytes of remaining Standard Inquiry Data.

SCCS

0 = The library does not contain an embedded storage array controller component.

ACC (Access Control Coordinator)

0 = The library does not contain an ACC that may be addressed through this logical unit.

TPGS (Target Port Group Support)

1 = The library supports implicit asymmetric logical unit access. The library can change target port asymmetric access states without a Set Target Port Groups (which is an unsupported command). The library supports Report Target Port Groups (A3h).

3PC (Third-Party Commands - not supported)

The library returns 0.

Protect (Information Protection - not supported)

The library returns 0.

BQue (Basic Queuing - not supported)

The library returns 0.

VS (Vendor Specific)

0 = There is no vendor specific information with this command.

MultiP

1 = The library has multiple target ports.

MChngr

0 = The library is not embedded in or attached to a medium transport element.

LINKED (Linked commands - not supported)

The library returns 0.

CmdQue (Command Queuing - not supported)

The library returns 0.



SftRe (Soft Reset - not supported)

The library returns 0.

Vendor Identification

Contains the ASCII character sequence "STK" followed by blanks. If the specified logical unit is not supported, this field contains all blanks.

Product Identification

Contains the ASCII character sequence "SL4000" followed by blanks.

Product Revision Level

Contains an ASCII character sequence that represents the product revision level.

Error Conditions

The library returns Check Condition status for the Inquiry command only when a severe error occurs. To recover from a Check Condition status report on the Inquiry command, verify that the Inquiry CDB is correct and then retry the Inquiry command.

Supported Pages

| | | | | | Bit | | | | | |
|------|-----|---|-----|----------------|--------------|------|---|---|--|--|
| Byte | 7 | 6 | 5 | 4 | 3 | 2 | 1 | 0 | | |
| 0 | Per | Peripheral Qualifier Peripheral Device Type | | | | | | | | |
| 1 | | Page Code (00h) | | | | | | | | |
| 2 | | Reserved | | | | | | | | |
| 3 | | | Ad | dditional Pag | e Length (0: | 3h) | | | | |
| 4 | | | | Supported | Pages (00h) | | | | | |
| 5 | | Unit Serial Number Page (80h) | | | | | | | | |
| 6 | | | Dev | vice Identific | ation Page (| 83h) | | | | |

Peripheral Qualifier

000b = The specified peripheral device type is currently connected to this logical unit. 001b = The device server can support the specified peripheral device type on this logical unit. However, the physical device is not currently connected to this logical unit. The library returns this value when either:

- The redundant control paths (multi-port) hardware activation file is not installed, and the Inquiry command is received on a non-activated port.
- Partitioning is enabled, and the host that issued this command does not have access to a partition. For more information, see Configuring SCSI Access in a Partitioned Library.

011b = The command was sent to an unsupported logical unit.

Peripheral Device Type

08h = The library is a medium changer device.

1Fh = The command was sent to an unsupported logical unit.

Page Code

00h = The vital page

Additional Page Length

03h (3d) bytes



Supported pages

00h = The first vital page is page 0 (current page)

80h = Unit Serial Number page

83h = Device Identification Page

Unit Serial Number Page

| | | | | | Bit | | | | | |
|--------|-----|---|--------|-------------|------------|---------|---|---|--|--|
| Byte | 7 | 6 | 5 | 4 | 3 | 2 | 1 | 0 | | |
| 0 | Pei | Peripheral Qualifier Peripheral Device Type | | | | | | | | |
| 1 | | Page Code (80h) | | | | | | | | |
| 2 | | | | Res | erved | | | | | |
| 3 | | | Additi | onal Page L | ength (0Ch | or 12h) | | | | |
| 4 to n | | | | Unit Seria | al Number | | | | | |

Peripheral Qualifier

000b = The specified peripheral device type is currently connected to this logical unit. 001b = The device server can support the specified peripheral device type on this logical unit. However, the physical device is not currently connected to this logical unit. The library returns this value when either:

- The redundant control paths (multi-port) hardware activation file is not installed, and the Inquiry command is received on a non-activated port.
- Partitioning is enabled, and the host that issued this command does not have access to a partition. For more information, see Configuring SCSI Access in a Partitioned Library.

011b = The command was sent to an unsupported logical unit.

Peripheral Device Type

08h = The library is a medium changer device.

1Fh = The command was sent to an unsupported logical unit.

Page Code

80h = The unit serial number page.

Additional Page Length

0Ch = 12 bytes of unit serial number data.

12h = 18 bytes of unit serial number data.

Unit Serial Number

Contains a unique ASCII Serial Number for the library. For example:

- 571XX0000121 = 12 byte unit serial number
- 464970G+1221XX0005 = 18 byte unit serial number

Where XX indicates the library partition identifier. For non-partitioned libraries, XX is 00.



Device Identification Page

| | | | | | Bit | | | | | |
|----------|---------|---|---------|---------------|----------------|--------------|----------|---|--|--|
| Byte | 7 | 6 | 5 | 4 | 3 | 2 | 1 | 0 | | |
| 0 | Per | ripheral Qua | lifier | | Peri | oheral Devic | е Туре | | | |
| 1 | | | | Page Co | ode (83h) | | | | | |
| 2 | | | | Res | erved | | | | | |
| 3 | | | Ad | dditional Pag | ge Length (2 | 8h) | | | | |
| | | Node Name Identifier | | | | | | | | |
| 4 | Prot | ocol Identifie | er (0) | | | Code Set (1 |) | | | |
| 5 | PIV (1) | Reserved | Associa | ation (0) | | Identifier | Type (3) | | | |
| 6 | | Reserved | | | | | | | | |
| 7 | | | | Identifier L | ength (08h) | | | | | |
| 8 to 15 | | | N/ | AA IEEE Re | gisterd Identi | fier | | | | |
| | | | | Port Nam | e Identifier | | | | | |
| 16 | Prot | ocol Identifie | er (0) | | | Code Set (1 |) | | | |
| 17 | PIV (1) | Reserved | Associa | ation (1) | | Identifier | Type (3) | | | |
| 18 | | | | Res | erved | | | | | |
| 19 | | | | Identifier L | ength (08h) | | | | | |
| 20 to 27 | | | N/ | AA IEEE Re | gisterd Identi | fier | | | | |
| | | | Re | lative Targe | t Port Ident | ifier | | | | |
| 28 | | ocol Identifie | · , | | | Code Set (1 | | | | |
| 29 | PIV (1) | Reserved | Associa | ation (1) | | Identifier | Type (4) | | | |
| 30 | | | | | erved | | | | | |
| 31 | | | | | ength (04h) | | | | | |
| 32 to 35 | | | | Relative | Target Port | | | | | |
| | | | | rget Port G | roup Identi | | | | | |
| 36 | | Protocol Identifier (0) Code Set (1) | | | | | | | | |
| 37 | PIV (1) | IV (1) Reserved Association (1) Identifier Type (5) | | | | | | | | |
| 38 | | Reserved | | | | | | | | |
| 39 | | | | | ength (04h) | | | | | |
| 40 to 43 | | | | Target P | ort Group | | | | | |

Peripheral Qualifier

000b = The specified peripheral device type is currently connected to this logical unit. 001b = The device server can support the specified peripheral device type on this logical unit. However, the physical device is not currently connected to this logical unit. The library returns this value when either:

- The redundant control paths (multi-port) hardware activation file is not installed, and the Inquiry command is received on a non-activated port.
- Partitioning is enabled, and the host that issued this command does not have access to a partition. For more information, see Configuring SCSI Access in a Partitioned Library.

011b = The command was sent to an unsupported logical unit.



Peripheral Device Type

08h = The library is a medium changer device.

1Fh = The command was sent to an unsupported logical unit.

Protocol Identifier

0h = FC protocol.

Code Set

1 = Binary values

PIV (Protocol Identifier Valid)

1 = The protocol identifier is valid

Association

0 = The identifier field is associated with the addressed logical unit

1 = The identifier field is associated with the port that received the request

Identifier Type

3 = Contains a 64-bit IEEE formatted address

4 = Contains the Relative Target Port Identifier

5 = Contains the Target Port Group Identifier

Identifier Length

04h = 4-bytes long

08h = 8-bytes long

NAA IEEE Registered Identifier

An 8-byte identifier. The first 4 bits are the Name Address Authority — NAA (5h). The next 24 bits are the Oracle company ID (00 10 4Fh). The remaining bits are the vendor-specific identifier. The NAA IEEE Registered Identifier is unique for each library and Fibre Channel port.

Relative Target Port

01h = Port 1

02h = Port 2

03h = Port 3

04h = Port 4

Target Port Group

01h = Target Port Group 1

02h = Target Port Group 2



Log Sense (4Dh)

Log Sense (4Dh) returns library error logs and statistics.

| | | | | | Bit | | | | | | |
|--------|----|---------------------------------|---|-------------|--------------|---|---|---|--|--|--|
| Byte | 7 | 6 | 5 | 4 | 3 | 2 | 1 | 0 | | | |
| 0 | | | | Operation | Code (4Dh) | | | | | | |
| 1 | | Ignored Reserved PPC (0) SP (0) | | | | | | | | | |
| 2 | PC | PC (0) Page Code | | | | | | | | | |
| 3 to 4 | | | | Res | erved | | | | | | |
| 5 to 6 | | | | Parameter I | Pointer (00h |) | | | | | |
| 7 to 8 | | Allocation Length | | | | | | | | | |
| 9 | | | | Control E | Byte (00h) | | | | | | |

PPC (Parameter Pointer Control - not supported)

Set this to 0.

SP (Save Parameters - not supported)

Set this to 0.

PC (Page Control)

Set this to 0. The library only supports a PC value of 0 (threshold values).

Page Code

00h = List supported pages

07h = List last n error events page

Parameter Pointer

Set this to 0.

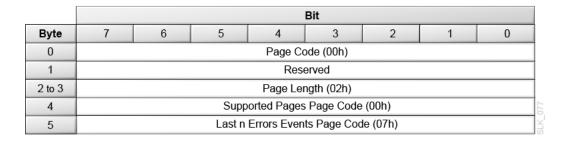
Allocation Length

The library transfers either the number of bytes specified by the Allocation Length field or all of the available log sense data, whichever is less. The page lengths are:

- 06h (6d) bytes for supported pages data
- · 28h (40d) bytes for the last n errors events page

Supported Pages Page

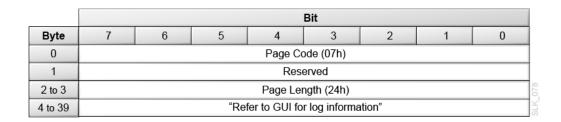
The Supported Pages Page lists all the Log Sense page codes supported by the library.





Last *n* Errors Events Page

The Last *n* Errors Event Page does not return specific error information. Instead, the operator should gather the log/error information from the GUI.



Mode Select 6-byte (15h) and Mode Select 10-byte (55h)

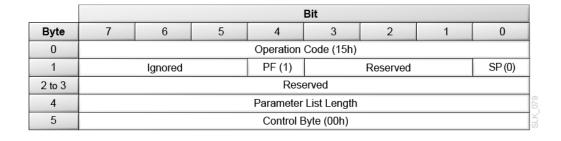
The Mode Select commands specify operating parameters for the library. The library uses the configuration parameters during power-on or after a logical unit reset.

If you set the parameter list length field to 0, then no Mode Select data is required. Otherwise, you must provide the following mode parameter data in a parameter list:

- A 4-byte or 8-byte Mode Select Parameter Header
- An 8-byte Fibre Channel Logical Unit Page
- An 8-byte Fibre Channel Port Control Page
- A 20-byte Element Address Assignment Mode Page

The library accepts the Mode Select command for compatibility, but the library does not support changing Mode parameters. The library returns a check condition if a SCSI host issues a Mode Select command and attempts to change a mode page. When the library receives a Mode Select command, the library validates all parameters. If a value is invalid, the library returns an error.

Mode Select 6-Byte Command





Mode Select 10-byte Command

| | | Bit | | | | | | | | | |
|--------|---|--------------------------------|--|-----------|------------|--|--|--|--|--|--|
| Byte | 7 | 6 5 4 3 2 1 0 | | | | | | | | | |
| 0 | | Operation Code (55h) | | | | | | | | | |
| 1 | | Ignored PF (1) Reserved SP (0) | | | | | | | | | |
| 2 to 6 | | | | Res | erved | | | | | | |
| 7 to 8 | | Parameter List Length | | | | | | | | | |
| 9 | | | | Control E | Byte (00h) | | | | | | |

Command Definitions

PF (Page Format)

Set this to 1 to indicate the page format supports the SCSI-3 specification

SP (not supported)

Set this to 0.

Parameter List Length

00h = Transfers no data. This is not an error.

18h (for 6-byte) or 1Ch (for 10-byte) = Transfers Mode Parameter Header and Element Address Assignment Page

0Ch (for 6-byte) or 10h (for 10-byte) = Transfers the Mode Parameter Header and Fibre Channel Logical Unit Page

0Ch (for 6-byte) or 10h (for 10-byte) = Transfers the Mode Parameter Header and Fibre Channel Port Control Page

Any other value is an error and is not supported.

Mode Select Parameter Header

The header definitions for the library must all be 00h.

Mode Select 6-byte Parameter Header



Mode Select 10-byte Parameter Header





Fibre Channel Logical Unit Page

| | | | | | Bit | | | | | | |
|--------|--------|-------------------------------|--------|---|-----|-------------|---------------|---|--|--|--|
| Byte | 7 | 6 | 5 | 4 | 3 | 2 | 1 | 0 | | | |
| 0 | PS (0) | S (0) SPF (0) Page Code (18h) | | | | | | | | | |
| 1 | | Page Length (06h) | | | | | | | | | |
| 2 | | Re | served | | | Protocol Id | entifier (0h) | | | | |
| 3 | | Reserved EPDC (0) | | | | | | | | | |
| 4 to 7 | | Reserved | | | | | | | | | |

PS (Parameters Savable)

Set this to 0.

SPF (SubPage Format)

Set this to 0 to indicate page_0 format.

Protocol Identifier

0h = FC protocol.

EPDC (Enable Precise Delivery Checking - not supported)

Set this to 0.

Fibre Channel Port Control Page

| | | Bit | | | | | | | | | | | |
|--------|-----------------|-------------------|----------|-----------------|--------------------------|----------|-----------|-----------|--|--|--|--|--|
| Byte | 7 | 6 | 5 | 4 | 3 | 2 | 1 | 0 | | | | | |
| 0 | PS (0) | SPF (0) | | Page Code (19h) | | | | | | | | | |
| 1 | | Page Length (06h) | | | | | | | | | | | |
| 2 | | Res | served | | Protocol Identifier (0h) | | | | | | | | |
| 3 | DTFD (0) | PLPB (0) | DDIS (0) | DLM (0) | RHA (0) | ALWI (0) | DTIPE (0) | DTOLI (0) | | | | | |
| 4 to 5 | | | | Rese | erved | | | | | | | | |
| 6 | Reserved RR_TOV | | | | | | | (100b) | | | | | |
| 7 | | | | RR_TOV V | alues (1Eh) | | | | | | | | |

PS (Parameters Savable)

Set this to 0.

SPF (SubPage Format)

SubPage Format. Set this to 0 to indicate page_0 format.

Protocol Identifier

0h = FC protocol.

DTFD (Disable Target Fabric Discovery)

Set this to 0.



PLPB (Prevent Loop Port Bypass)

Set this to 0.

DDIS (Disable Discovery)

Set this to 0.

DLM (Disable Loop Master)

Set this to 0.

RHA (Require Hard Address)

Set this to 0.

ALWI (Allow Login without Loop Initialization)

Set this to 0.

DTIPE (Disable Target Initiated Port Enable)

Set this to 0.

DTOLI (Disable Target Originated Loop Initialization)

Set this to 0.

RR_TOV Units (Resource Recovery Timeout Units)

Set this to 100b = 10 second units.

RR_TOV Values (Resource Recovery Timeout Value)

Set this to 1Eh = 300 seconds.

Element Address Assignment Mode Page

| | | | | | Bit | | | | | | |
|----------|--------|--|---------|--------------|---------------|--------|---|---|--|--|--|
| Byte | 7 | 6 | 5 | 4 | 3 | 2 | 1 | 0 | | | |
| 0 | PS (0) | PS (0) Reserved Page Code (1Dh) | | | | | | | | | |
| 1 | | Page Length (12h) | | | | | | | | | |
| 2 to 3 | | First Medium Transport Element Address | | | | | | | | | |
| 4 to 5 | | Number of Medium Transport Elements | | | | | | | | | |
| 6 to 7 | | First Storage Element Address | | | | | | | | | |
| 8 to 9 | | | N | umber of Sto | orage Eleme | nts | | | | | |
| 10 to 11 | | | First I | mport/Expo | rt Element A | ddress | | | | | |
| 12 to 13 | | | Num | ber of Impor | t/Export Elei | ments | | | | | |
| 14 to 15 | | First Data Transfer Element Address | | | | | | | | | |
| 16 to 17 | | | Num | ber of Data | Transfer Elei | ments | | | | | |
| 18 to 19 | | | | Res | erved | | | | | | |

PS (Parameters Savable)

Set this to 0.

Page Code

1Dh = Element Address Assignment mode page.

Parameter Length

12h = 18d bytes of parameter data following this byte



First Medium Transport Element Address

0000h = The address of the robot in the library.

Number of Medium Transport Elements

The number of the robots in the library. The number must be the same number returned by Mode Sense.

First Storage Element Address

7D0h (2000d) = The address of the first data cartridge cell in the library or partition.

Number of Storage Elements

The number of data cartridge cells in the library or partition. This number depends on the configuration of the library or partition. The number must be the same number returned by Mode Sense. To obtain this value, use Mode Sense of mode page 1Dh.

First Import/Export Element Address

000Ah (10d) = The address of the first CAP in the library or partition.

Number of Import/Export Elements

The number of CAPs in the library or partition. This number depends on the configuration of the library or partition. The number must be the same number returned by Mode Sense. To obtain this value, use Mode Sense of mode page 1Dh.

First Data Transfer Element Address

3E8h (1000d) = The address of the first drive or empty drive slot in the library or partition.

Number of Data Transfer Elements

The number of drives and empty drive slots in the library. This number depends on the configuration of the library. The number must be the same number returned by Mode Sense. To obtain this value, use Mode Sense of mode page 1Dh.

Mode Sense 6-byte (1Ah) and Mode Sense 10-byte (5Ah)

The Mode Sense commands return information about the library's operating mode parameters. The data can be truncated to the length specified in the allocation length field.

The library returns a Mode Sense Parameter Header followed by one or more of the following mode pages:

- FC Logical Unit Control Page
- FC Port Control Page
- Element Address Assignment Page
- Transport Geometry Mode Page
- Device Capabilities Page



Mode Sense 6-byte Command

| | | | | | Bit | | | | | | | |
|------|---|----------------------|---|-----------|------------|------|---|---|--|--|--|--|
| Byte | 7 | 6 | 5 | 4 | 3 | 2 | 1 | 0 | | | | |
| 0 | | Operation Code (1Ah) | | | | | | | | | | |
| 1 | Ignored Reserved DBD (Ignored) Reserved | | | | | | | | | | | |
| 2 | Page (| Control | | | Page | Code | | | | | | |
| 3 | | | | SubPage | Code (00h) | | | | | | | |
| 4 | | Allocation Length | | | | | | | | | | |
| 5 | | | | Control E | 3yte (00h) | | | | | | | |

Mode Sense 10-byte Command

| | | | | | Bit | | | | | | |
|--------|---|----------------------|---|-----------|------------|---|---|---|--|--|--|
| Byte | 7 | 6 | 5 | 4 | 3 | 2 | 1 | 0 | | | |
| 0 | | Operation Code (5Ah) | | | | | | | | | |
| 1 | Ignored LLBA (0) DBD (Ignored) Reserved | | | | | | | | | | |
| 2 | Page Control Page Code | | | | | | | | | | |
| 3 | | | | SubPage | Code (00h) | | | | | | |
| 4 to 6 | | | | Res | erved | | | | | | |
| 7 to 8 | | Allocation Length | | | | | | | | | |
| 9 | | | | Control E | 3yte (00h) | | | | | | |

Command Definitions

LLBA (10-byte only)

Set this to 0. The library will return 0 for LONGBLA in the parameter data.

DBD (Disable Block Descriptor)

The library ignores this field.

Page Control

0h (00b) = Current Values. The library returns the requested pages with each supported parameter set to its current value.

1h (01b) = Changeable Parameter Values. The library returns the requested pages indicating which parameters the initiator can change (1 indicates a changeable parameters and 0 indicates an unchangeable parameter).



The library does not support any changeable mode values.

2h (10b) = Default Values. The library returns the requested pages with each supported parameter set to its default. The default values are the same as the current values.



3h (11b) = Saved Values. The library does not support any savable pages. If you request Saved Values, the library returns a check condition.

Page Code

18h = Fibre Channel Logical Unit page

19h = Fibre Channel Port Control page

1Dh = Element Address Assignment page

1Eh = Transport Geometry page

1Fh = Device Capabilities page

3Fh = All pages (in the above order)

SubPage Code (not supported)

Set this to 0.

Allocation Length

The length of the parameter list returned by the library. The maximum length for Mode Sense 6-byte is 40h (64d) bytes. The maximum length for Mode Sense 10-byte is 44h (68d) bytes.

The library transfers the number of bytes specified by the Allocation Length or the available Mode Sense data, whichever is less. The length varies based on the Page Code selected:

- 4 bytes (for Mode Sense 6-byte) or 8 bytes (for Mode Sense 10-byte) for the parameter list header which is always present.
- 8 additional bytes for the Fibre Channel Logical Unit Control page
- 8 additional bytes for the Fibre Channel Port Control page
- 20 additional bytes for the Element Address Assignment page
- 4 additional bytes for the Transport Geometry page
- 20 additional bytes for the Device Capabilities page

Mode Sense Parameter Header

Mode Sense 6-byte Parameter Header

| | | Bit | | | | | | | | | | |
|--------|---|------------------|----|--------------|--------------|-----|--|--|--|--|--|--|
| Byte | 7 | 7 6 5 4 3 2 1 0 | | | | | | | | | | |
| 0 | | Mode Data Length | | | | | | | | | | |
| 1 to 2 | | | | Res | erved | | | | | | | |
| 3 | | | Bl | ock Descript | or Length (0 | 0h) | | | | | | |

Mode Sense 10-byte Parameter Header

| | | Bit | | | | | | | | | | |
|--------|---|------------------|----|--------------|--------------|-----|--|--|--|--|--|--|
| Byte | 7 | 7 6 5 4 3 2 1 0 | | | | | | | | | | |
| 0 to 1 | | Mode Data Length | | | | | | | | | | |
| 2 to 5 | | Reserved | | | | | | | | | | |
| 6 to 7 | | | Bl | ock Descript | or Length (0 | 0h) | | | | | | |



Mode Data Length

The bytes of parameter information available regardless of the allocation length. This value excludes the Mode Data Length byte, but includes three additional bytes (for Mode Sense 6-byte) or six additional bytes (for Mode Sense 10-byte) and the length of any mode pages that follow.

Block Descriptor Length (not supported)

The library returns 0.

FC Logical Unit Control Page

| | | Bit | | | | | | | | | | | |
|--------|-------------------|-------------------|--------|-----------------|-------|--------------|---------------|---|--|--|--|--|--|
| Byte | 7 | 6 | 5 | 4 | 3 | 2 | 1 | 0 | | | | | |
| 0 | PS (0) | SPF (0) | | Page Code (18h) | | | | | | | | | |
| 1 | Page Length (06h) | | | | | | | | | | | | |
| 2 | | Res | served | | | Protocol Ide | entifier (0h) | | | | | | |
| 3 | | Reserved EPDC (0) | | | | | | | | | | | |
| 4 to 7 | | | | Res | erved | | | | | | | | |

PS (Parameters Saveable)

The library returns 0.

SPF (SubPage Format)

The library returns 0 to indicate page 0 format.

Protocol Identifier

0h = FC protocol.

EPDC (Enable Precise Delivery Checking)

The library returns 0.

FC Port Control Page

| | | Bit | | | | | | | | | | |
|--------|------------------------------|----------|----------|-----------------|--------------------------|----------|-----------|-----------|--|--|--|--|
| Byte | 7 | 6 | 5 | 4 | 3 | 2 | 1 | 0 | | | | |
| 0 | PS (0) | Reserved | | Page Code (19h) | | | | | | | | |
| 1 | Page Length (06h) | | | | | | | | | | | |
| 2 | | Res | served | | Protocol Identifier (0h) | | | | | | | |
| 3 | DTFD | PLPB (0) | DDIS (0) | DLM (0) | RHA (0) | ALWI (0) | DTIPE (0) | DTOLI (0) | | | | |
| 4 to 5 | | | | Rese | erved | | | | | | | |
| 6 | Reserved RR_TOV Units (100b) | | | | | | (100b) | | | | | |
| 7 | | | | RR_TOV V | alues (1Eh) | | | | | | | |

PS (Parameters Savable)

The library returns 0.



Protocol Identifier

0h = FC protocol.

DTFD (Disable Target Fabric Discovery)

0 = Public Loop supported

1 = Private Loop only supported

PLPB (Prevent Loop Port Bypass)

The library returns 0.

DDIS (Disable Discovery)

The library returns 0.

DLM (Disable Loop Master)

The library returns 0.

RHA (Require Hard Address)

The library returns 0.

ALWI (Allow Login without Loop Initialization)

The library returns 0.

DTIPE (Disable Target Initiated Port Enable)

The library returns 0.

DTOLI (Disable Target Originated Loop Initialization)

The library returns 0.

RR_TOV Units (Resource Recovery Timeout Units)

The library always returns 100b = 10 second units.

RR_TOV Values (Resource Recovery Timeout Value)

The library always returns 1Eh = 300 seconds.

Element Address Assignment Page

| | | | | | Bit | | | | | | |
|----------|--------|--|---------|--------------|--------------|--------|---|---|--|--|--|
| Byte | 7 | 6 | 5 | 4 | 3 | 2 | 1 | 0 | | | |
| 0 | PS (0) | PS (0) Reserved Page Code (1Dh) | | | | | | | | | |
| 1 | | Page Length (12h) | | | | | | | | | |
| 2 to 3 | | First Medium Transport Element Address | | | | | | | | | |
| 4 to 5 | | Number of Medium Transport Elements | | | | | | | | | |
| 6 to 7 | | First Storage Element Address | | | | | | | | | |
| 8 to 9 | | | N | umber of Sto | rage Eleme | nts | | | | | |
| 10 to 11 | | | First I | mport/Expo | t Element A | ddress | | | | | |
| 12 to 13 | | | Num | ber of Impor | t/Export Ele | ments | | | | | |
| 14 to 15 | | | First I | Data Transfe | r Element A | ddress | | | | | |
| 16 to 17 | | Number of Data Transfer Elements | | | | | | | | | |
| 18 to 19 | | | | Res | erved | | | | | | |

PS (Parameters Savable)

The library returns 0.



Page Code

1Dh = The Element Address Assignment mode page.

Parameter Length

12h = 18d bytes of parameter data following this byte

First Medium Transport Element Address

00h = The address of the robot in the library.

Number of Medium Transport Elements

The number of the robots in the library.

First Storage Element Address

7D0h (2000d) = The address of the first data cartridge cell in the library or partition.

Number of Storage Elements

The number of data cartridge cells in the library or partition.

First Import/Export Element Address

000Ah (10d) = The address of the first CAP in the library or partition.

Number of Import/Export Elements

The number of CAPs in the library or partition.

First Data Transfer Element Address

3E8h (1000d) = The address of the first drive or empty drive slot in the library or partition.

Number of Data Transfer Elements

The number of drives and empty drive slots in the library.

Transport Geometry Mode Page

| | | Bit | | | | | | | | | | | |
|------|--------|---------------------|-----------------|---------------|--------------|---------------|---|--|--|--|--|--|--|
| Byte | 7 | 6 | 5 | 5 4 3 2 1 0 | | | | | | | | | |
| 0 | PS (0) | Reserved | Page Code (1Eh) | | | | | | | | | | |
| 1 | | Page Length (02h) | | | | | | | | | | | |
| 2 | | Reserved Rotate (0) | | | | | | | | | | | |
| 3 | | | Member Nu | ımber in Traı | nsport Eleme | ent Set (00h) |) | | | | | | |

PS (Parameters Savable)

The library returns 0.

Page Code

1Eh = the Transport Geometry mode page.

Page Length

The number of additional types of transport geometry descriptor data to follow the header. Each descriptor has two bytes of information.

02h = The library has one transport mechanism.

Rotate

0 = The library does not use multiple-sided media.



Member Number in Transport Element Set

Identifies the transport element in the system. 00h = The library has one transport element.

Device Capabilities Page

- DT Data Transfer Element (drive)
- I/E Import/Export Element (CAP cells)
- ST Storage Element (cartridge storage cell)
- MT Medium transport (robot hand)

| | | | | | Bit | | | |
|----------|--------|----------|-------|----------|---------------|----------------|---------------|---------------|
| Byte | 7 | 6 | 5 | 4 | 3 | 2 | 1 | 0 |
| 0 | PS (0) | Reserved | | Page Co | ode (1Fh) | | | |
| 1 | | | | Page Ler | ngth (12h) | | | |
| 2 | | Rese | erved | | StorDT (1) | Storl/E (1) | StorST (1) | StorMT (0) |
| 3 | | | | Res | erved | | | |
| 4 | | Rese | erved | | MT > DT (0) | MT > I/E (0) | MT > ST (0) | MT > MT (0) |
| 5 | | Reserved | | | | ST > I/E (1) | ST > ST (1) | ST > MT (0) |
| 6 | | Rese | rved | | I/E > DT (1) | I/E > I/E (1) | I/E > ST (1) | I/E > MT (0) |
| 7 | | Rese | erved | | DT > DT (1) | DT > I/E (1) | DT > ST (1) | DT > MT (0) |
| 8 to 11 | | | | Res | erved | | | |
| 12 | | Rese | erved | | MT <> DT (0) | MT <> I/E (0) | MT <> ST (0) | MT <> MT (0) |
| 13 | | Rese | erved | | ST <> DT (0) | ST <> I/E (0) | ST <> ST (0) | ST <> MT (0) |
| 14 | | Rese | rved | | I/E <> DT (0) | I/E <> I/E (0) | I/E <> ST (0) | I/E <> MT (0) |
| 15 | | Rese | erved | | DT <> DT (0) | DT< > I/E (0) | DT <> ST (0) | DT <> MT (0) |
| 16 to 19 | | | | Res | erved | | | |

PS (Parameters Savable)

The library returns 0.

Page Code

1Fh = The Device Capabilities mode page.

Page Length

12h = 18 bytes of device capabilities data to follow.

StorDT

1 = A tape drive can function as element storage.

StorI/E

1 = A CAP cell can function as element storage.

StorST

1 = A cartridge cell can function as element storage.

StorMT

0 = The robot hand cannot function as element storage. You cannot use the robot as the source or destination of a move.



MT > DT, MT > I/E, MT > ST, MT > MT, ST > MT, I/E > MT, DT > MT

0 = The robot hand (MT) cannot be the source or destination of a move.

ST > DT, ST > I/E, ST > ST, I/E > DT, I/E > I/E, I/E > ST, DT > DT, DT > I/E, DT > ST

1 = Tape drives (DT), CAP cells (I/E), and cartridge cells (ST) are valid sources or destinations for a move.

All <> Parameters

0 = The library does not support the exchange medium command.

Move Medium (A5h)

Move Medium (A5h) moves a cartridge tape from one element location to another.

The Device Capabilities Page of the Mode Sense command provides a matrix with the valid source and destination element combinations for Move Medium.

The Fast Load option on the library controls the completion of the Move command when the destination element is a tape drive.

- Fast Load disabled: The library performs the move motion and waits until the tape drive load operation completes before returning status for the Move command. If the load fails, the library attempts to move the tape back to the source and then returns Check Condition (02h) status.
- Fast Load enabled: The library performs the move motion, issues a load to the drive, and then returns GOOD status to the host. If the load fails, the host application must return the tape to the source.

Note:

If you issue a Move command from a CAP cell that contains an upside down cartridge, the library will return a check condition and set the sense data to Illegal Request (05h), ASC to 3Bh, and ASCQ to 18h.

| | Operation Code (A5h) I Ignored Reserved Transport Element Address | | | | | | | | | | |
|--------|---|---------------------------|---|---------------|--------------|------------|---|---|--|--|--|
| Byte | 7 | 6 | 5 | 4 | 3 | 2 | 1 | 0 | | | |
| 0 | | | | Operation | Code (A5h) | | | | | | |
| 1 | | Ignored | | | | Reserved | | | | | |
| 2 to 3 | | Transport Element Address | | | | | | | | | |
| 4 to 5 | | | | Source Eler | nent Address | s | | | | | |
| 6 to 7 | | | D | estination El | ement Addre | ess | | | | | |
| 8 to 9 | | | | Res | erved | | | | | | |
| 10 | | Reserved Invert (0) | | | | | | | | | |
| 11 | Move (| Option | | | Control | Byte (00h) | | | | | |

Transport Element Address

00h = The default robot hand. All other values will be ignored.



Source Element Address

The element address for the cartridge, which can be a storage cell, a CAP slot, or a tape drive.

Destination Element Address

The element address for the cartridge move, which can be a storage cell, a CAP cell, or a tape drive.

Invert (not supported)

Set this to 0.

Move Option

00b = The library performs a normal move operation

01b = Not supported

10b = The library performs a mount operation with write protection enabled. This is only valid if the destination is a drive. If the drive does not support this feature or fails to acknowledge the write-protected mount option, the mount fails and the library returns the Hardware Error sense key (04) with an ASC of 40 and an ASCQ of 02 (Drive Error).

11b = The drive performs a rewind, unload, and then move operation. This option is valid only when the source element address is a drive.



Caution:

The 11b option might interfere with operations on the drive data path.

Persistent Reserve In (5Eh)

Persistent Reserve In (5Eh) returns information about active registrations or an active reservation. You can use Persistent Reserve In to help resolve contention among multiple initiators and multiple-port targets within the system.

| | | | | | Bit | | | | | | | |
|--------|---|------------------------|--|-----------|------------|--|--|--|--|--|--|--|
| Byte | 7 | 7 6 5 4 3 2 1 0 | | | | | | | | | | |
| 0 | | Operation Code (5Eh) | | | | | | | | | | |
| 1 | | Ignored Service Action | | | | | | | | | | |
| 2 to 6 | | | | Res | erved | | | | | | | |
| 7 to 8 | | | | Allocatio | n Length | | | | | | | |
| 9 | | | | Control E | Byte (00h) | | | | | | | |

Service Action

00h = Returns Read Keys Data

01h = Returns Read Reservation Data

02h = Returns Report Capabilities Data

03h through 1Fh are reserved.

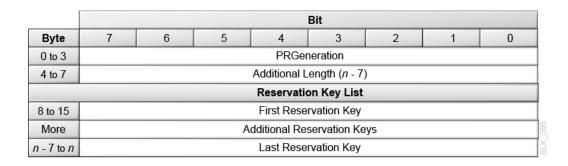


Allocation Length

Indicates the space reserved for the returned parameter list. If the length is not sufficient to contain the entire parameter list, the parameter list will be incomplete. However, a partial list is not an error

Read Keys Data

The Read Keys Data is a list of all the currently registered reservation keys.



PR Generation

A 32-bit counter that increments each time a Persistent Reserve Out command requests a Register, a Register and Ignore, a Clear, a Preempt, or a Preempt and Abort operation. The counter allows the application client to determine if another application client has changed the configuration.

A Power-On-Reset sets the counter to zero.

Additional Length

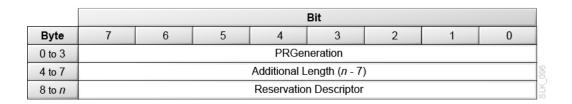
The number of bytes in the reservation key list.

Reservation Key List

Contains the eight-byte reservation keys registered with the library through a Persistent Reserve Out command.

Read Reservation Data

The Read Reservation Data is a description of all currently registered reservation keys.



PR Generation

A 32-bit counter that increments each time a Persistent Reserve Out command requests a Register, a Register and Ignore, a Clear, a Preempt, or a Preempt and Abort operation. The counter allows the application client to determine if another application client has changed the configuration.



A Power-On-Reset sets the counter to zero.

Additional Length

The number of bytes in the reservation descriptor list.

0 = No reservation held

16 = Active reservation data

Reservation Descriptor

Each persistent reservation for a logical unit has one reservation descriptor that has the format shown below.

| | | | | | Bit | | | | | | | | |
|----------|---|-----------------|-----|------|-------|----|----|---|--|--|--|--|--|
| Byte | 7 | 6 | 5 | 4 | 3 | 2 | 1 | 0 | | | | | |
| 0 to 7 | | Reservation Key | | | | | | | | | | | |
| 8 to 11 | | Obsolete | | | | | | | | | | | |
| 12 | | | | Rese | erved | | | | | | | | |
| 13 | | Sc | ope | | | Ту | ре | | | | | | |
| 14 to 15 | | | | Obs | olete | | | | | | | | |

Reservation Key

The reservation key for the descriptor data that follows.

Scope

Indicates whether a persistent reservation applies to an entire logical unit or to an element. The only valid value is 0h.

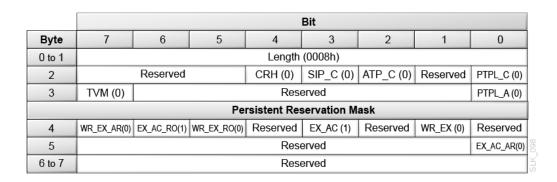
Oh = The persistent reservation applies to the logical unit

Type

3h = Exclusive access. The initiator holding the persistent reservation has exclusive access. Some commands (such as Move Medium) are only allowed for the persistent reservation holder.

6h = Exclusive Access, Registrants Only. Any currently registered initiator has exclusive access. Some commands (such as Move Medium) are only allowed for registered I_T nexuses.

Report Capabilities Data





Length

The length in bytes of the parameter data.

CRH (Compatibility Reservation Handling)

0 = The library processes the Reserve and Release commands as defined in SPC-2.

SIP_C (Specify Initiator Ports Capable)

0 = The library does not support the SPEC_I_PT bit in the Persistent Reserve Out (5Fh) command parameter data.

ATP C (All Target Ports Capable)

0 = The library does not support the ALL_TG_PT bit in the Persistent Reserve Out (5Fh) command parameter data.

PTPL_C (Persist Through Power Loss Capable)

0 = The library does not support the persist through power loss capability for persistent reservations and the APTPL bit in the Persistent Reserve Out (5Fh) command parameter data.

TMV (Type Mask Valid)

0 = Ignore the persistent reservation type mask.

1 = The persistent reservation type mask field contains a bit map indicating which persistent reservation types the library supports.

PTPL_A (Persist Through Power Loss Activated)

0 = The library does not support the Persist Through Power Loss Activated bit.

WR_EX_AR (Write Exclusive-All Registrants)

0 = The library does not support the Write Exclusive-All Registrants persistent reservation type.

EX AC RO (Exclusive Access Registrants Only)

1 = The library supports this persistent reservation type.

WR EX RO (Write Exclusive Registrants Only)

0 = The library does not support the Write Exclusive-Registrants Only persistent reservation type.

EX AC (Exclusive Access)

1 = The library supports this persistent reservation type.

WR EX (Write Exclusive)

0 = The library does not support the Write Exclusive persistent reservation type.

EX AC AR (Exclusive Access All Registrants)

0 = The library does not support the Exclusive Access-All Registrants persistent reservation type.

Persistent Reserve Out (5Fh)

Persistent Reserve Out (5Fh) uses service actions to create, manage, or remove a persistent reservation.

The application client provides a registered reservation key that identifies the initiator. An application client may use the Persistent Reserve In (5Eh) command to obtain the reservation key for the initiator holding a persistent reservation. The client may use the Persistent Reserve Out command to preempt that persistent reservation.





For more information on command processing when the library has a persistent reservation, see Reservation Handling.

| | | | | | Bit | | | | | | | |
|--------|---|------------------------|-----|-----------|-------------|----|----|---|--|--|--|--|
| Byte | 7 | 6 | 5 | 4 | 3 | 2 | 1 | 0 | | | | |
| 0 | | Operation Code (5Fh) | | | | | | | | | | |
| 1 | | Ignored Service Action | | | | | | | | | | |
| 2 | | Sc | оре | | | Ту | ре | | | | | |
| 3 to 4 | | | | Res | erved | | | | | | | |
| 5 to 8 | | | | Parameter | List Length | | | | | | | |
| 9 | | | | Control E | 3yte (00h) | | | | | | | |

Service Action

00h = Register — registers or unregisters a reservation key.

01h = Reserve — creates a persistent reservation of the scope and type specified in Byte 2.

02h = Release — removes an active persistent reservation, if the initiator holds the persistent reservation.

03h = Clear — clears all persistent reservations for all initiators and reset all reservation keys to 0.

04h = Preempt — removes all reservations and registrations for the initiators associated with the service action reservation key in the parameter list.

05h = Preempt and Abort. Perform a Preempt action and terminate all commands by initiators associated with the cleared service action reservation key. This also clears any CAP locks and contingent allegiance in effect for these initiators.

06h = Register and Ignore Existing Key. Registers or unregisters a reservation key with the library.

Scope

Indicates whether a persistent reservation applies to an entire logical unit or to an element

Oh = The persistent reservation applies to the logical unit (library or partition). This is the only valid value.

Type

3h = Exclusive access. The initiator holding the persistent reservation has exclusive access. Some commands (such as Move Medium) are only allowed for the persistent reservation holder.

6h = Exclusive Access, Registrants Only. Any currently registered initiator has exclusive access. Some commands (such as Move Medium) are only allowed for registered initiators.

Parameter List Length

Always 18h (24d) bytes. The parameter data for the Persistent Reserve Out command includes all fields, even when a field is not required for the specified service action.



Persistent Reserve Out Parameter List

| | | | | | Bit | | | | | | | |
|----------|---|--------------------------------|-------|---------|---------------|----------------|--------------|-----------|--|--|--|--|
| Byte | 7 | 6 | 5 | 4 | 3 | 2 | 1 | 0 | | | | |
| 0 to 7 | | | | Reserva | ation Key | | | | | | | |
| 8 to 15 | | Service Action Reservation Key | | | | | | | | | | |
| 16 to 19 | | | | Obs | olete | | | | | | | |
| 20 | | Rese | erved | | SPEC_I_PT (0) | ALL_TGT_PT (0) | Reserved (0) | APTPL (0) | | | | |
| 21 | | Reserved | | | | | | | | | | |
| 22 to 23 | | Obsolete | | | | | | | | | | |

Reservation Key

An 8-byte value that identifies the initiator.

Service Action Reservation Key

If the service action is *Register* or *Register* and *Ignore Existing Key*, this field must contain the new reservation key.

If the service action is *Preempt* or *Preempt* and *Abort*, this field must contain the reservation key of the persistent reservation or registration being preempted.

SPEC_I_PT (Specify Initiator Ports - not supported)

Set this to 0.

ALL_TG_PT (All Target Ports - not supported)

Set this to 0.

APTPL (Activate Persist Through Power Loss - not supported)

Set this to 0.

Table 3-1 Persistent Reserve Out Service Actions and Parameters

| Persistent Reserve Action | Service Action | Scope | Туре | Reservati on Key | Service Action (SA) Res. Key | SPEC_I_P T, ALL_TG_ PT, and APTPL | Unit Attention Notes |
|--|-------------------|---------|---------|---------------------|---------------------------------------|---|----------------------------|
| Register a Key | 0 | Ignored | Ignored | 0 | SA Key | 0 | N/A |
| Register a New Key | 0 | Ignored | Ignored | Key | SA Key | 0 | N/A |
| Unregister a Key | 0 | Ignored | Ignored | Key | 0 | 0 | See 1. |
| Reserve: Exclusive Access | 1 | 0 | 3 | Key | Ignored | Ignored | N/A |
| Reserve: Exclusive Access Registrants Only | 1 | 0 | 6 | Key | Ignored | Ignored | N/A |
| Release: Exclusive Access Reservation | 2 | 0 | 3 | Key | Ignored | Ignored | N/A |
| Release: Exclusive Access Registrants Only Reservation | 2 | 0 | 6 | Key | Ignored | Ignored | See 2. |



| Table 3-1 | (Cont.) |) Persistent | Reserve | Out Service | Actions and | l Parameters |
|-----------|---------|--------------|---------|--------------------|-------------|--------------|
|-----------|---------|--------------|---------|--------------------|-------------|--------------|

| Persistent Reserve Action | Service Action | Scope | Туре | Reservati on Key | Service Action (SA) Res. Key | SPEC_I_P T, ALL_TG_ PT, and APTPL | Unit Attention Notes |
|--|-------------------|---------|------------|---------------------|---------------------------------------|---|----------------------------|
| Clear: Reservation and All Host Keys | 3 | Ignored | Ignored | Key | Ignored | Ignored | See 3. |
| Preempt: No Active Reservation | 4 | Ignored | 0, 3, or 6 | Key | SA Key | Ignored | See 4. |
| Preempt: Active Reservation | 4 | Ignored | 3 or 6 | Key | SA Key | Ignored | See 5. |
| Preempt and Abort: No Active Reservation | 5 | Ignored | 0, 3, or 6 | Key | SA Key | Ignored | See 4. |
| Preempt and Abort: Active Reservation | 5 | Ignored | 3 or 6 | Key | SA Key | Ignored | See 5. |
| Register and Ignore Existing Key | 6 | Ignored | Ignored | Ignored | SA Key | Ignored | N/A |
| Unregister and Ignore Existing Key | 6 | Ignored | Ignored | Ignored | 0 | 0 | See 1. |

Unit Attention Notes

- If the initiator unregistering the reservation key also holds a persistent reservation, then the library releases the reservation and removes the registration key. If the initiator had an Exclusive Access Registrants Only reservation, the library sends a Reservations Released Unit Attention (06h/2Ah/04h) to all other registered initiators.
- When an initiator releases an Exclusive Access Registrants Only reservation, the library sends a Reservations Released Unit Attention (06h/2Ah/04h) to all other registered initiators.
- 3. When an initiator requests a Clear service action, the library clears the persistent reservation (if present) and unregisters all initiators. The library sends a Reservations Preempted Unit Attention (06h/2Ah/03h) to the other registered initiators.



You should only clear reservations for error recovery.

- 4. When an initiator requests a Preempt or Preempt and Abort service action and there is no active persistent reservation, the library unregisters all reservation keys matching the service action key. The library sends Registrations Preempted Unit Attention (06h/2Ah/05h) to the affected initiators.
- 5. When an initiator requests a Preempt or Preempt and Abort service action and there is an active persistent reservation matching the service action key, the library:



- Modifies the persistent reservation with the requesting initiator's reservation key and type. If the preempting initiator modified the persistent reservation type, the library sends a Reservations Released Unit Attention (06/2Ah/04h) all other initiators that still have a persistent registration.
- Unregisters all other initiators with a reservation key matching the service action key and sends a Registrations Preempted Unit Attention (06h/2Ah/03h) to the affected initiators.

Position to Element (2Bh)

Position to Element (2Bh) moves the robot to the destination element.



The Position to Element command (2Bh) is supported only for compatibility with existing applications. The library accepts this command for compatibility, but does not perform any action.

| | | | | | Bit | | | | | | | |
|--------|---|---------------------------|---|---------------|-------------|-----|---|---|--|--|--|--|
| Byte | 7 | 6 | 5 | 4 | 3 | 2 | 1 | 0 | | | | |
| 0 | | | | Operation | Code (2Bh) | | | | | | | |
| 1 | | Ignored Reserved | | | | | | | | | | |
| 2 to 3 | | Transport Element Address | | | | | | | | | | |
| 4 to 5 | | | D | estination El | ement Addre | ess | | | | | | |
| 6 to 7 | | | | Res | erved | | | | | | | |
| 8 | | Reserved Invert (0) | | | | | | | | | | |
| 9 | | | | Control E | syte (00h) | | | | | | | |

Transport Element Address

0000h = The element address of the robot.

Destination Element Address

The element address of the storage cell, CAP cell, or drive. The robot positions the hand at this location.

Invert (not supported)

Set this to 0.

Prevent/Allow Medium Removal (1Eh)

Prevent/Allow Medium Removal (1Eh) locks or unlocks the CAPs.

The library does not maintain a separate "prevent" or "allow" state for each initiator. There is a single state for all initiators. Therefore, if any initiator sends a Prevent Medium Removal command, the library locks the CAPs. If any initiator sends an Allow Media Removal command, the library unlocks the CAPs.



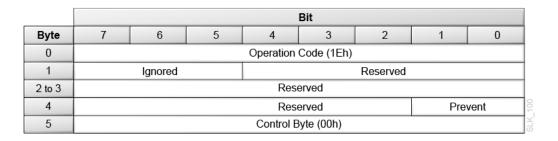
Note:

You can also lock or unlock the CAPs from the GUI.

Additionally, the library unlocks the CAPs:

- During a library power-on or reset
- After a LUN reset or a target reset
- After a Persistent Reservation Preempt & Abort command

If a partition has no CAPs, the Prevent/Allow Media command has no effect and returns Good (00h) status. In a partitioned library with a shared CAPs, the library maintains the Prevent/Allow state until the partition owns the CAPs (see Example 2-2).



Prevent

0 = Allow — The library unlocks the CAPs. You can open the CAP using the operator panel.



When Prevent = 0, the library disregards device reservations and executes the command. For more information, see Reservation Handling.

1 = Prevent — The library locks the CAPs.

Read Element Status (B8h)

Read Element Status (B8h) returns the status of elements in the library or partition.

The library returns an eight-byte Element Status Data Header, followed by an element page (or four element pages if you set the type code to All Element Types). Each element page consists of an eight-byte Element Status Page Header, followed by the element type descriptor. Supported element type descriptors include:

- Medium Transport Element Descriptor
- Storage Element Descriptor
- Import/Export Element Descriptor



- Data Transfer Element Descriptor (DvcID = 0)
- Data Transfer Element Descriptor (DvcID = 1)

Read Element Status Command

| | | | | | Bit | | | | | | |
|--------|---|--------------------------|-------|-----------|------------|-----------|-----------|-------|--|--|--|
| Byte | 7 | 6 | 5 | 4 | 3 | 2 | 1 | 0 | | | |
| 0 | | | | Operation | Code (B8h) | | | | | | |
| 1 | | Ignored | | VolTag | | Element 7 | Type Code | | | | |
| 2 to 3 | | Starting Element Address | | | | | | | | | |
| 4 to 5 | | | | Number o | f Elements | | | | | | |
| 6 | | | Reser | ved | | | CurData | DvcID | | | |
| 7 to 9 | | | | Allocatio | n Length | | | | | | |
| 10 | | | | Rese | erved | | | | | | |
| 11 | | | | Control E | syte (00h) | | | | | | |

VolTag

0 = The library does not report Volume Tag information

1 = The library reports Volume Tag information

Element Type Code

0h = All Element Types

1h = Medium Transport Element (robot hand)

2h = Storage Element (cartridge cells)

3h = Import/Export Element (CAP cells)

4h = Data Transfer Element (drives or empty drive slots)

Starting Element Address

Specifies the minimum element address. The library reports elements with an element address greater than or equal to the Starting Element Address.

Number of Elements

The maximum number of element descriptors to transfer. This is not an element address range.

CurData

The library ignores the CurData bit and will use the robots to obtain information if needed.

0 = The library can use the robots to gather data

1 = The library will not perform mechanical operations to obtain the data

DvcID

0 = The library will not return device identification information

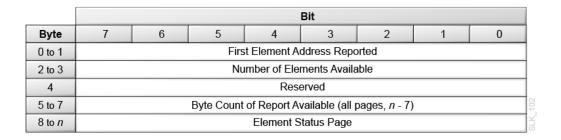
1 = The library returns device identification information for data transfer elements.

Allocation Length

The length in bytes of the space allocated by the initiator for the transfer of element descriptors. Only complete element descriptors are transferred. Data can be truncated based on the length specified in the allocation field.



Element Status Data Header



First Element Address Reported

The lowest element address found for the specified Element Type Code that is greater than or equal to the Starting Element Address.

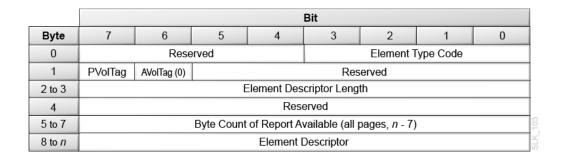
Number of Elements Available

The number of elements found for the specified Element Type Code that are greater than or equal to the Starting Element Address. This number is always less than or equal the Number of Elements specified in the CBD.

Byte Count of Report Available

The number of bytes of element status data available. This count does not include the Element Status Data header bytes. The count is not adjusted to match the allocation length you specified in the Read Element Status command.

Element Status Page Header



Element Type Code

1h = Medium Transport Element (robot hand)

2h = Storage Element (cartridge cells)

3h = Import/Export Element (CAP cells)

4h = Data Transfer Element (drives or empty drive slots)

PVolTag

0 = The library omits Primary Volume Tag information from the element descriptors.

1 = The library includes Primary Volume Tag information in the element descriptors.



AVolTag

0 = The library does not support Alternative Volume Tags.

Element Descriptor Length

The total number of bytes contained in a single element descriptor.

Byte Count of Descriptor Data Available

The number of bytes of element descriptor data available. This count does not include the Element Status Page header bytes. The count is not adjusted to match the allocation length you specified in the Read Element Status command.

Element Descriptors

Medium Transport Element Descriptor Storage Element Descriptor Import/Export Element Descriptor Data Transfer Element Descriptor (DvcID = 0) Data Transfer Element Descriptor (DvcID = 1)

Element Descriptors

Medium Transport Element Descriptor

| Ву | /te | | | | | Bit | | | | | |
|-----------|-----------|--------|---------------------------------|-------------|-------------|----------------|-----------------|-------------|------|--|--|
| PVolTag=0 | PVolTag=1 | 7 | 6 | 5 | 4 | 3 | 2 | 1 | 0 | | |
| 0 to 1 | 0 to 1 | | | | Elemen | t Address | | | | | |
| 2 | 2 | | | Reserved | | | Except | Reserved | Full | | |
| 3 | 3 | | | | Res | erved | | | | | |
| 4 | 4 | | Additional Sense Code | | | | | | | | |
| 5 | 5 | | Additional Sense Code Qualifier | | | | | | | | |
| 6 to 8 | 6 to 8 | | | | Rese | erved | | | | | |
| 9 | 9 | SValid | Invert (0) | Rese | erved | ED | | Medium Type | : | | |
| 10 to 11 | 10 to 11 | | | Sou | rce Storage | Element Add | iress | | | | |
| | 12 to 47 | | F | rimary Volu | me Tag Info | rmation (omitt | ed if PVolTag = | 0) | | | |
| 12 | 48 | | Rese | rved | | | Code | Set (0) | | | |
| 13 | 49 | | Rese | rved | | | Identifie | Type (0) | | | |
| 14 | 50 | | | | Rese | erved | | | | | |
| 15 | 51 | | | | Identifier | Length (0) | | | | | |
| 16 | 52 | | Media Domain | | | | | | | | |
| 17 | 53 | | | | Media | а Туре | | | | | |
| 18 to 19 | 54 to 55 | | | | Rese | erved | | | | | |



Storage Element Descriptor

| В | yte | | | Bit | | | | | | | |
|-----------|-----------|--------------|-----------------------|-------------|---------------|----------------|-----------------|-------------|------|--|--|
| PVolTag=0 | PVolTag=1 | 7 | 6 | 5 | 4 | 3 | 2 | 1 | 0 | | |
| 0 to 1 | 0 to 1 | | | | Elemen | t Address | | | | | |
| 2 | 2 | | Rese | erved | | Access (1) | Except | Reserved | Full | | |
| 3 | 3 | | | | Res | erved | | | | | |
| 4 | 4 | | | | Additional | Sense Code | | | | | |
| 5 | 5 | | | Ad | ditional Sens | se Code Qua | lifier | | | | |
| 6 to 8 | 6 to 8 | | | | Rese | erved | | | | | |
| 9 | 9 | SValid | Invert (0) | Res | erved | ED | | Medium Type | 9 | | |
| 10 to 11 | 10 to 11 | | | Sou | rce Storage | Element Add | Iress | | | | |
| | 12 to 47 | | F | rimary Volu | me Tag Info | rmation (omitt | ed if PVolTag = | 0) | | | |
| 12 | 48 | | Rese | erved | | | Code | Set (0) | | | |
| 13 | 49 | | Rese | erved | | | Identifie | Type (0) | | | |
| 14 | 50 | | | | Rese | erved | | | | | |
| 15 | 51 | | Identifier Length (0) | | | | | | | | |
| 16 | 52 | Media Domain | | | | | | | | | |
| 17 | 53 | Media Type | | | | | | | | | |
| 18 to 19 | 54 to 55 | | | | Rese | erved | | | | | |

Import/Export Element Descriptor

| Ву | Byte Bit | | | | | | | | | |
|-----------|-----------|--------|-----------------------|-------------|---------------|---------------|-------------------|-------------|------|--|
| PVolTag=0 | PVolTag=1 | 7 | 6 | 5 | 4 | 3 2 1 0 | | | | |
| 0 to 1 | 0 to 1 | | | | Element | Address | | | | |
| 2 | 2 | OIR | CMC (0) | InEnab (1) | ExEnab(1) | Access | Except | ImpExp | Full | |
| 3 | 3 | | | | Rese | erved | | | | |
| 4 | 4 | | | | Additional S | Sense Code | | | | |
| 5 | 5 | | | Ado | litional Sens | e Code Qua | lifier | | | |
| 6 to 8 | 6 to 8 | | | | Rese | rved | | | | |
| 9 | 9 | SValid | Invert (0) | Rese | erved | ED | | Medium Type | ; | |
| 10 to 11 | 10 to 11 | | | Sour | ce Storage E | Element Add | Iress | | | |
| | 12 to 47 | | F | rimary Volu | me Tag Infor | mation (omitt | ed if PVolTag = 0 | 0) | | |
| 12 | 48 | | Rese | erved | | | Code | Set (0) | | |
| 13 | 49 | | Rese | erved | | | Identifier | Type (0) | | |
| 14 | 50 | | | | Rese | rved | | | | |
| 15 | 51 | | Identifier Length (0) | | | | | | | |
| 16 | 52 | | Media Domain | | | | | | | |
| 17 | 53 | | Media Type | | | | | | | |
| 18 to 19 | 54 to 55 | | | | Rese | rved | | | | |



Data Transfer Element Descriptor (DvcID = 0)

| Byte Bit | | | | | | | | | | |
|-----------|-----------|-----------------|------------------|-------------|---------------|----------------|-----------------|-------------|------|--|
| PVolTag=0 | PVolTag=1 | 7 6 5 4 3 2 1 0 | | | | | | | | |
| 0 to 1 | 0 to 1 | | | | Element | t Address | | | | |
| 2 | 2 | | Rese | erved | | Access | Except | Reserved | Full | |
| 3 | 3 | | | | Res | erved | | | | |
| 4 | 4 | | | | Additional | Sense Code | | | | |
| 5 | 5 | | | Add | litional Sens | se Code Qua | lifier | | | |
| 6 to 8 | 6 to 8 | | | | Rese | erved | | | | |
| 9 | 9 | SValid | Invert (0) | Rese | erved | ED | | Medium Type | | |
| 10 to 11 | 10 to 11 | | | Soul | ce Storage | Element Add | Iress | | | |
| | 12 to 47 | | F | rimary Volu | me Tag Info | rmation (omitt | ed if PVolTag = | D) | | |
| 12 | 48 | | Rese | erved | | | Code | Set (0) | | |
| 13 | 49 | | Rese | erved | | | Identifier | Type (0) | | |
| 14 | 50 | | | | Rese | erved | | | | |
| 15 | 51 | | | | Identifier | Length (0) | | | | |
| 16 | 52 | | | | Media | Domain | | | | |
| 17 | 53 | | Media Type | | | | | | | |
| 18 | 54 | | Transport Domain | | | | | | | |
| 19 | 55 | | | | Transpo | ort Type | | | | |
| 20 to 51 | 56 to 87 | | | | Transport Se | erial Numbei | - | | | |

Data Transfer Element Descriptor (DvcID = 1)

| Ву | /te | | | | | Bit | | | | | |
|--------------|--------------|--------|--------------------------------------|-------------|---------------|----------------|-------------------|------------|---|--|--|
| PVolTag=0 | PVolTag=1 | 7 | 6 | 5 | 4 | 3 | 2 | 1 | 0 | | |
| 0 to 1 | 0 to 1 | | Element Address | | | | | | | | |
| 2 | 2 | | Reserved Access Except Reserved Full | | | | | | | | |
| 3 | 3 | | | | Res | erved | | | | | |
| 4 | 4 | | | | Additional | Sense Code | | | | | |
| 5 | 5 | | | Add | ditional Sens | e Code Qua | lifier | | | | |
| 6 to 8 | 6 to 8 | | | | Rese | erved | | | | | |
| 9 | 9 | SValid | Invert (0) | Rese | erved | ED | | Medium Typ | е | | |
| 10 to 11 | 10 to 11 | | | Sou | rce Storage | Element Add | Iress | | | | |
| | 12 to 47 | | F | rimary Volu | me Tag Info | rmation (omitt | ed if PVolTag = 0 | 0) | | | |
| 12 | 48 | | Rese | erved | | | Code | Set (2) | | | |
| 13 | 49 | | Rese | erved | | | Identifier | Type (0) | | | |
| 14 | 50 | | | | Rese | erved | | | | | |
| 15 | 51 | | | | Identifier | Length (n) | | | | | |
| 16 to 16+n-1 | 52 to 52+n-1 | | | Identif | ier (Drive AS | CII Serial N | ımber) | | | | |
| 32 - n bytes | 32 - n bytes | | | | Identif | ier Pad | | | | | |
| 48 | 84 | | | | Media | Domain | | | | | |
| 49 | 85 | | Media Type | | | | | | | | |
| 50 | 86 | | Transport Domain | | | | | | | | |
| 51 | 87 | | | | Transp | ort Type | | | | | |



Element Descriptor Definitions

Element Address

The address of the element (robot hand, cartridge cell, CAP cell, drive, or empty drive slot).

OIR

0 = No operator intervention required to make the CAP accessible

1 = Operator intervention required to make the CAP accessible

CMC

0 = The import/export element is a CAP. The cartridge will not leave the library when prevented by the Prevent/Allow Medium Removal (1Eh) command.

InEnab

1 = The CAP supports importing cartridges.

ExEnab

1 = The CAP supports exporting cartridges.

Access

0 = The robot cannot access the element. For Import/Export elements, this can occur when the CAP is open or a CAP magazine was removed. For Data transfer elements, this can occur when a cartridge is loaded in a drive.

1 = The robot can access the element

Except

0 = The element is in a normal state

1 = The element is in an abnormal state. The Additional Sense Code (ASC) and the Additional Sense Code Qualifier (ASCQ) fields contain information regarding the abnormal state. Other fields in the descriptor might be invalid and should be ignored.

ImpExp

0 = The robot placed the cartridge in the CAP for an export operation.

1 = An operator placed the cartridge in the CAP for an import operation.

Full

0 = The element does not contain a cartridge

1 = The element contains a cartridge

ASC (Additional Sense Code)

This field is valid only if the Except bit is set. In the case of an exception, it contains an ASC as defined for Request Sense data.

ASCQ (Additional Sense Code Qualifier)

This field is valid only if the Except bit is set. In the case of an exception, it contains an ASCQ as defined for Request Sense data.

| Condition | ASC Value | ASCQ Value |
|---------------------------------------|-----------|------------|
| CAP Open | 3Ah | 02h |
| Empty Drive Slot (no drive installed) | 3Bh | 1Ah |
| Drive Hardware Error | 40h | 02h |



SValid

0 = The Source Element Address and Invert fields are not valid.

1 = The Source Element Address and Invertifields are valid.

Invert (not supported)

0 = The library does not support multi-sided media.

ED

0 =The element is enabled.

1 = The element is disabled (for example an open CAP, a drive hardware error, or empty drive slot).

Medium Type

The type of medium currently present in the element as determined by the medium changer.

Oh = Unspecified - the medium changer cannot determine the medium type.

1h = Data Medium

2h = Cleaning Medium

Source Storage Element Address

This field is valid only if the SValid field is 1. This field provides the address of the last storage element this cartridge occupied. The element address value may or may not be the same as this element.

Primary Volume Tag Information

When PVolTag is 1, the library returns volume tag information. When PVolTag is 0, the library omits volume tag information.

The Primary Volume Tag field contains the null-terminated ASCII barcode label on the tape cartridge. If the label on the cartridge tape is not readable or if the element is empty, the Primary Volume Tag field is filled with 36 bytes of zeros. The "Volume Label Format" controls the presentation of the volser in the Primary Volume Tag field. The library supports the following settings:

- Full Label
- No Type Checking
- Prepend Last Two Characters
- Trim Last Character
- Trim Last Two Characters
- Trim First Two Characters
- Trim First Character

For more information, see the *SL4000 Library Guide*.

Code Set

Oh = Reserved (not supported) for the Medium Transport Element, Storage Element, Import/ Export Element, or Data Transfer Element (DvcID = 0) descriptors.

2h = The identifier contains ASCII graphic codes (code values 20h through 7Eh) for Data Transfer Element (DvcID = 1) descriptor.

Identifier Type

The format and assignment authority for the identifier.

0h = The library returns vendor specific data.



Identifier Length

The combined length of the Identifier and the Identifier Pad.

00h = The library returns 0 bytes of identifier data in the descriptors for Medium Transport Elements, Storage Elements, Import/Export Elements, or Data Transfer Elements (DvcID = 0).

20h = The library returns 32 bytes of identifier data for the Data Transfer Element (DvcID = 1).

Identifier (for Data Transfer Element DvcID = 1 Only)

The ASCII Serial Number for the tape drive associated with this data transfer element.

Identifier Pad (for Data Transfer Element DvcID = 1 Only)

Contains ASCII blanks. The number of blanks depends on the length of the Identifier field. The combined length of the Identifier field and the Identifier Pad is 32 bytes.

Media Domain

43h ('C') = The element contains a cleaning cartridge.

4Ch ('L') = The element contains an LTO cartridge.

54h ('T') = The element contains a T10000 cartridge.

FFh = The media domain cannot be determined or the element is empty.

Media Type

FFh = The media type cannot be determined or the element is empty. If the Media Domain is 43h (C):

- C = The element contains a T10000 Version 2 cleaning cartridge
- L = The element contains a T10000 Universal cleaning cartridge.
- T = The element contains a T10000 Version 1 cleaning cartridge.
- U = The element contains a Universal LTO cleaning cartridge.

If the Media Domain is 4Ch (L):

- 3 = The element contains a 400 GB Generation 3 LTO cartridge.
- 4 = The element contains an 800 GB Generation 4 LTO cartridge.
- 5 = The element contains a 1.5 TB Generation 5 LTO cartridge.
- 6 = The element contains a 2.5 TB Generation 6 LTO cartridge.
- 7 = The element contains a 6 TB Generation 7 LTO cartridge.
- 8 = The element contains a 12 TB Generation 8 LTO cartridge.
- 9 = The element contains an 18 TB Generation 9 LTO cartridge.
- R = The element contains a 9 TB Generation LTO 7 cartridge with an M8 label.
 The cartridge is only compatible with an IBM LTO-8 tape drive. The SCSI interface returns LR for the domain and type rather than the M8 physically on the label.
- T = The element contains a 400 GB Generation 3 LTO WORM cartridge.
- U = The element contains an 800 GB Generation 4 LTO WORM cartridge.
- V = The element contains a 1.5 TB Generation 5 LTO WORM cartridge.
- W = The element contains a 2.5 TB Generation 6 LTO WORM cartridge.
- X = The element contains a 6 TB Generation 7 LTO WORM cartridge.



- Y = The element contains a 12 TB Generation 8 LTO WORM cartridge.
- Z = The element contains an 18 TB Generation 9 LTO WORM cartridge.

If the Media Domain is 54h (T):

- 1 = The element contains a T10000 Version 1 cartridge.
- 2 = The element contains a T10000 Version 2 cartridge.
- S = The element contains a T10000 Version 1 Sport cartridge.
- T = The element contains a T10000 Version 2 Sport cartridge.

Transport Domain

4Ch (L) = The drive supports LTO cartridges.

54h (T) = The drive supports T10000 cartridges.

FFh = The element domain cannot be determined.

Transport Type

FFh = The type cannot be determined. If the Transport Domain is 4Ch (L):

- 3Bh = HP Generation 5 LTO drive
- 3Ch = IBM Generation 5 LTO drive
- 3Dh = HP Generation 6 LTO drive.
- 3Eh = IBM Generation 6 LTO drive.
- 2Dh = IBM Generation 7 LTO drive.
- 2Eh = IBM Generation 8 LTO drive.
- 46h = IBM Generation 9 LTO drive.

If the Transport Domain is 54h (T):

- 0Dh = StorageTek T10000A drive.
- 0Eh = StorageTek T10000A drive in 3590 emulation mode.
- 18h = StorageTek T10000A Encrypting drive.
- 19h = StorageTek T10000A Encrypting drive in 3590 emulation mode.
- 1Ah = StorageTek T10000B drive.
- 1Bh = StorageTek T10000B drive in 3590 emulation mode.
- 1Ch = StorageTek T10000B Encrypting drive.
- 1Dh = StorageTek T10000B Encrypting drive in 3590 emulation mode.
- 22h = StorageTek T10000C drive.
- 23h = StorageTek T10000C drive in 3590 emulation mode.
- 24h = StorageTek T10000C Encrypting drive.
- 25h = StorageTek T10000C Encrypting drive in 3590 emulation mode.
- 26h = StorageTek T10000D drive.
- 27h = StorageTek T10000D drive in 3590 emulation mode.
- 28h = StorageTek T10000D Encrypting drive.



- 29h = StorageTek T10000D Encrypting drive in 3590 emulation mode.
- 2Ah = StorageTek T10000D Fibre Channel over Ethernet.
- 2Bh = StorageTek T10000D Fibre Channel over Ethernet Encrypting drive.

Transport Serial Number

The 32-byte ASCII serial number for the drive.

For drives with a serial number less than 32 bytes, the library left-justifies the value by returning ASCII blanks for the unused less-significant bytes. If the serial number is not available from a drive that should support an ASCII serial number, the library returns all ASCII blanks.

Release (17h)

Release (17h) releases a unit reservation of the library.

Only the initiator that made the reservation can release the reservation. If another initiator attempts to release a unit reservation, the library returns Good (00h) status, but does not release the reservation. If the library has no active reservations, requesting a release does not cause an error.

| | | Bit | | | | | | | | |
|--------|---|-----------------------|---|-----------|------------|---|---|---|--|--|
| Byte | 7 | 6 | 5 | 4 | 3 | 2 | 1 | 0 | | |
| 0 | | | | Operation | Code (17h) | | | | | |
| 1 | | Ignored Obsolete (0h) | | | | | | | | |
| 2 | | | | Obsole | te (00h) | | | | | |
| 3 to 4 | | Reserved | | | | | | | | |
| 5 | | Control Byte (00h) | | | | | | | | |

Report LUNs (A0h)

Report LUNS (A0h) returns the known LUNs to which the initiator can send commands.

| | | Bit | | | | | | | | |
|--------|----------|---------------|---|-----------|------------|----------|---|---|--|--|
| Byte | 7 | 6 | 5 | 4 | 3 | 2 | 1 | 0 | | |
| 0 | | | | Operation | Code (A0h) | | | | | |
| 1 | | Ignored | | | | Reserved | | | | |
| 2 | | Select Report | | | | | | | | |
| 3 to 5 | | | | Res | erved | | | | | |
| 6 to 9 | | | | Allocatio | n Length | | | | | |
| 10 | Reserved | | | | | | | | | |
| 11 | | | | Control E | Byte (00h) | | | | | |

Select Report

00h = The library returns LUN addresses limited to the LUN addressing method, peripheral device addressing method, and the flat space addressing method.



02h = The library returns all LUNs accessible to the initiator.

Allocation Length

The number of bytes allocated for data to be returned from the Report LUNs command. The Allocation must be at least 16 bytes. If it is less, the library returns a check condition with the sense key set to "illegal request" and the additional sense data set to "invalid field" in the command descriptor block (CDB).

Report LUNs Data

| | | Bit | | | | | | | | |
|-------------------------|------------|--------------------------------|-----|--------------|------------|--------|---|---|--|--|
| Byte | 7 | 6 | 5 | 4 | 3 | 2 | 1 | 0 | | |
| 0 to 3 | | | | LUN Lis | st Length | | | | | |
| 4 to 7 | | | | Res | erved | | | | | |
| | | | | LUN De | scriptor | | | | | |
| 8 | Address Me | ethod (00b) | | | Bus II | D (0h) | | | | |
| 9 | | | | Single Level | LUN Addres | SS | | | | |
| 10 to 11 | | | Sec | ond Level Ll | JN Address | (00h) | | | | |
| 12 to 13 | | Third Level LUN Address (00h) | | | | | | | | |
| 14 to 15 | | Fourth Level LUN Address (00h) | | | | | | | | |
| <i>n</i> -7 to <i>n</i> | | Last LUN Descriptor | | | | | | | | |

LUN List Length

The library returns the length in bytes of the LUN list available for transfer. It is equal to 8 times the number of available logical units for the initiator.

For example: If the allocation length is 16 bytes and 2 logical units are available, this command will return the 8-byte header and 1 logical unit descriptor; however, the LUN list length will still be 16 because 16 bytes were available if the allocation length was sufficient.

Address Method

00b = The library is using single level LUN addressing

Bus ID

Oh = There is a logical unit at the current level

Single Level LUN Address

The value of the LUN.

Second, Third, and Fourth Level LUN Address

00h = The library only uses single level addressing.



Report Target Port Groups (A3h)

Report Target Port Groups (A3h) returns the Target Port Group data for all ports.

| | | Bit | | | | | | | | | |
|--------|------------------------------|-----------------|--|-----------|------------|--|--|--|--|--|--|
| Byte | 7 | 7 6 5 4 3 2 1 0 | | | | | | | | | |
| 0 | | | | Operation | Code (A3h) | | | | | | |
| 1 | Ignored Service Action (0Ah) | | | | | | | | | | |
| 2 to 5 | | | | Res | erved | | | | | | |
| 6 to 9 | | | | Allocatio | n Length | | | | | | |
| 10 | Reserved | | | | | | | | | | |
| 11 | | | | Control E | lyte (00h) | | | | | | |

Service Action

0Ah

Allocation Length

The length of the parameter list the library returns. The library transfers either the number of bytes specified by the Allocation Length field or all of the available Report Target Port Group data, whichever is less.

The minimum allocation length required to return all data depends on the number of FC ports and the redundant control paths activation file.

If the library has the redundant control paths (multi-port) activation file:

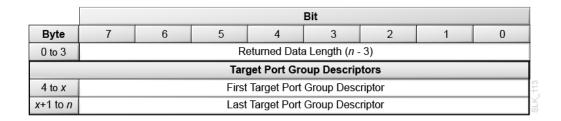
- 14h (20d) = The library has two active FC ports (1 and 2).
- 1Ch (28d) = The library has four active FC ports (1, 2, 3 and 4).

If the library does not have the redundant control paths (multi-port) activation file:

- 1Ch (28d) = The library has one active FC ports (1) and one unavailable port (2).
- 24h (36d) = The library has two active FC ports (1 and 3) and two unavailable ports (2 and 4).

For more information on port activation, see Behavior of Unavailable Fibre Channel Ports.

Report Target Port Group Data





Returned Data Length

The number of bytes of Report Target Port Group data available. The length depends on the number of ports in the library and the redundant control paths (multi-port) activation file.

Target Port Group Descriptor Data

| | | | | | Bit | | | | |
|-------------------------|-----------|------------------------------|----------|--------------|--------------|--------------|--------------|------------|--|
| Byte | 7 | 7 6 5 4 3 2 1 0 | | | | | | | |
| 0 | PREF | | Reserved | | / | Asymmetric A | Access State | Э | |
| 1 | T_Sup (0) | | Reserved | | U_Sup (1) | S_Sup (0) | AN_Sup (0) | AO_Sup (1) | |
| 2 to 3 | | | | Target P | ort Group | | | | |
| 4 | | | | Res | erved | | | | |
| 5 | | | | Status C | ode (02h) | | | | |
| 6 | | | | Res | erved | | | | |
| 7 | | | | Target Port | Group Coun | t | | | |
| | | Target Port Descriptors | | | | | | | |
| 8 to 11 | | First Target Port Descriptor | | | | | | | |
| <i>n</i> -3 to <i>n</i> | | | L | ast Target F | ort Descript | or | | | |

PREF

0 = The target port group is not a preferred target port

1 = The target port group is a preferred target port. All ports in the Active/Optimized group are preferred.

Asymmetric Access State

0h = Active/Optimized — the ports in the group are fully operational.

3h = Unavailable — The library does not have the redundant control paths (multi-port) activation file installed.

T Sup

0 = The library does not support the transitioning asymmetric access state.

U_Sup

1 = The library supports the unavailable asymmetric access state.

S Sur

0 = The library does not support the standby asymmetric access state.

AN Sup

0 = The library does not support the active/non-optimized asymmetric access state.

AO_Sup

1 = The library supports the active/optimized asymmetric access state.

Target Port Group

01h = Target Port Group 1

02h = Target Port Group 2

Status Code

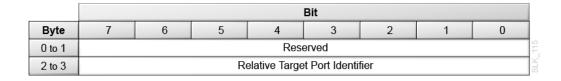
2 = The target port group asymmetric access state is altered by implicit asymmetrical logical unit access behavior.



Target Port Group Count

The number of target ports that are in the target port group and the number of target port descriptors in the target port group descriptor. This can range from 1 to 4.

Target Port Descriptor Data



Relative Target Port Identifier

The port number. This can range from 1 to 4.

Request Sense (03h)

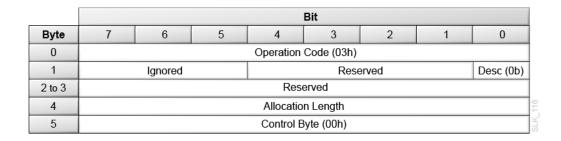
Request Sense (03h) returns sense data. The library generates sense data if the previous command terminated with Check Condition (02h) status. Multiple errors might occur during the processing of a single SCSI command. The sense key reflects the first error that occurred.

If you issue a Request Sense command to an unsupported LUN, the library does not return a check condition. Instead, the library returns sense data with Sense Key set to Illegal Request (05h), ASC set to LUN Not supported (25h), and ASCQ set to 00h.

If the library is partitioned and you issue a Request Sense command from an initiator that has not been configured with access, the library does not return a check condition. Instead, the library returns sense data for LUN Access not Authorized with the Sense Key set to Not Ready (02h), ASC set to 74h and ASCQ set to 71h.

If no sense data is available, the library returns sense data with the Sense Key set to No Sense (0h), ASC set to Not Additional Sense information (00h), and the ASCQ set to 00h.

The library returns Check Condition (02h) status for a Request Sense command only to report errors specific to the command itself — for example, if the library detects a nonzero reserved bit in the CDB. If the library returns a Check Condition (02h) status for a Request Sense command, the sense data might be invalid.





Desc

0 = The library will return fixed format sense data.

Allocation Length

The number of bytes allocated for returned sense data. The library provides a maximum of 14h (20d) bytes of sense data.

Request Sense Data

| | | Bit | | | | | | | | |
|----------|-----------|--|-------|---------------|---------------|---------|-------|---|--|--|
| Byte | 7 | 6 | 5 | 4 | 3 | 2 | 1 | 0 | | |
| 0 | Valid (0) | | | Error Co | ode (70h) | | | | | |
| 1 | | | | Segment N | umber (00h) | | | | | |
| 2 | | Rese | erved | | | Sense | e Key | | | |
| 3 to 6 | | | | Informa | tion (00h) | | | | | |
| 7 | | | Ad | ditional Sen | se Length (0 | Ch) | | | | |
| 8 to 11 | | | Comn | nand Specifi | c Information | n (00h) | | | | |
| 12 | | | | Additional | Sense Code | | | | | |
| 13 | | | Add | ditional Sens | se Code Qua | lifier | | | | |
| 14 | | | Field | Replaceabl | e Unit Code | (00h) | | | | |
| 15 | SKSV | SKSV C/D Reserved (0) BPV (0) Bit Pointer (000b) | | | | | | | | |
| 16 to 17 | | Field Pointer | | | | | | | | |
| 18 to 19 | | | | Rese | erved | | | | | |

Valid

0 = The library does not return data in the Information field.

Error Code

70h = The library returns only current errors.

Segment Number

00h = The library does not support segment numbers.

Sense Kev

Describes the error, along with ASC and ASCQ. See Additional Sense Codes and Qualifiers.

0h = No Sense, indicating a successful command.

2h = Not Ready

3h = Medium Error

4h = Hardware Error

5h = Illegal Request

6h = Unit Attention

Bh = Aborted Command

Information

00h = The library does not support this field.

Additional Sense Length

0Ch = Indicates there are 12d bytes of additional sense bytes to follow. This value is not truncated to reflect the actual transfer length.



Command Specific Information

00h = The library does not support this field.

Additional Sense Code (ASC)

Describes the error. See Additional Sense Codes and Qualifiers.

Additional Sense Code Qualifier (ASCQ)

Describes the error. See Additional Sense Codes and Qualifiers.

Field Replaceable Unit Code

00h = The library does not support this field.

SKSV (Sense Key Specific Valid)

1 = The C/D and field pointer are valid

0 = Ignore the C/D and field pointer

C/D (Command/Data)

0 = The check condition status resulted from illegal parameter in the parameter list.

1 = The check condition status resulted from illegal parameter in the CDB.

BPV (Bit Pointer Valid)

0 = The library does not support this field.

Bit Pointer

Oh = The library does not support this field.

Field Pointer

The number of the byte where the error occurred. When a multiple-byte field is in error, the Field Pointer contains the value of the most significant byte of the field, which is lowest byte number. Byte numbers start at 00.

Additional Sense Codes and Qualifiers

- Not Ready Sense Key (2h) Codes
- Medium Error (3h) Codes
- Hardware Error Sense Key (4h) Codes
- Illegal Request Sense Key (5h) Codes
- Unit Attention Sense Key (06h) Codes
- Aborted Command Sense Key (0Bh) Codes

Not Ready Sense Key (2h) Codes

The library generates a Not Ready error code if you send a command when the library is in a not ready state.

| Description | Sense Key | ASC | ASCQ |
|---|-----------|-----|------|
| Not Ready, Cause Not Reportable | 2h | 04h | 00h |
| Not Ready, In Process of Becoming Ready | 2h | 04h | 01h |
| Not Ready, Manual Intervention Required | 2h | 04h | 03h |



| Description | Sense Key | ASC | ASCQ |
|--|-----------|-----|------|
| Not Ready, Logical Unit Not Accessible, Target Port In Unavailable State | 2h | 04h | 0Ch |
| Not Ready, Maintenance Mode | 2h | 04h | 81h |
| Not Ready, Cleaning Cartridge Installed | 2h | 30h | 03h |
| Not Ready, Cartridge Access Port Open | 2h | 3Ah | 02h |
| Not Ready, Insufficient Resources | 2h | 55h | 03h |
| Not Ready, LUN Access Not Authorized | 2h | 74h | 71h |

Not Ready, Cause Not Reportable

The library detected a not ready state after execution of the command was started.

Not Ready, In Process of Becoming Ready

The library is initializing and performing an audit. Initialization occurs at:

- Power-on
- After the door opens and closes
- When requested from the operator panel or GUI
- As part of a recovery during certain failures

Not Ready, Manual Intervention Required

The library is in an inoperable state. The operator should check the user interface to determine what action is required.

Not Ready, Logical Unit Not Accessible, Target Port in Unavailable State

The FC port is in an unavailable access state and has not been enabled with a hardware activation file. The port only supports a limited set of commands. See Behavior of Unavailable Fibre Channel Ports.

Not Ready, Maintenance Mode

The library was placed in maintenance mode from the operator panel or user interface.

Not Ready, Cleaning Cartridge Installed

The library is performing an Auto Clean function on the tape drive requested.

Not Ready, Cartridge Access Port Open

The library detected that the CAP is open and a SCSI command was issued to access the CAP.

Not Ready, Insufficient Resources

The library was not able to complete the command. The host should reissue the command.

Not Ready, LUN Access Not Authorized

The library has the partitioning activation file installed, and the host that issued the command does not have access to a partition. For more information, see Configuring SCSI Access in a Partitioned Library.



Medium Error (3h) Codes

The library generates a Medium Error when a SCSI move command terminates with a non-recovered error condition, which may have been caused by a flaw in the medium or an error in the recorded data.

| Description | Sense Key | ASC | ASCQ |
|--|-----------|-----|------|
| Medium Error, Cleaning Cartridge Expired | 3h | 30h | 13h |

Medium Error, Cleaning Cartridge Expired

The source cartridge for a SCSI move to a drive is an expired cleaning cartridge.

Hardware Error Sense Key (4h) Codes

The library generates a Hardware Error if it detects a hardware or firmware error during command execution.

| Description | Sense Key | ASC | ASCQ |
|--|-----------|-----|------|
| Hardware Error, General | 4h | 40h | 01h |
| Hardware Error, Tape Drive | 4h | 40h | 02h |
| Hardware Error, Cartridge Access Port | 4h | 40h | 03h |
| Hardware Error, Embedded Software | 4h | 44h | 00h |
| Hardware Error, Media Load/Eject Failed | 4h | 53h | 00h |

Hardware Error, General

The library detected an internal electronics error during a command. This includes the electronics, vision system, and robotics of the library.

Hardware Error, Tape Drive

An operation to the drive failed. The problem could be the tape drive or the interface between the library and tape drive.

Hardware Error, CAP

The CAP failed.

Hardware Error, Embedded Software

The embedded software that controls the SCSI interface detected an unexpected condition. This error is used for arbitrary limitations of the embedded software.

Hardware Error, Media Load/Eject Failed

A cartridge mount or dismount failed to complete.



Illegal Request Sense Key (5h) Codes

Any illegal parameters in the CDB or parameter list for a particular command generates an Illegal Request sense key.

In some cases, additional information is available in Byte 15 of the sense data, which includes the sense-key-specific-value (SKSV) and command/data (C/D) fields. This information indicates the byte in the command descriptor block or the parameter list that is in error. If available, the SKSV bit in the sense data is set to 1.

| Description | Sense Key | ASC | ASCQ | sksv |
|--|-----------|-----|------|------|
| Parameter Length Error | 5h | 1Ah | 00h | Yes |
| Invalid Command | 5h | 20h | 00h | Yes |
| Invalid Element | 5h | 21h | 01h | No |
| Invalid Field in CDB | 5h | 24h | 00h | Yes |
| Logical Unit Not Supported | 5h | 25h | 00h | No |
| Invalid Field in Parameters | 5h | 26h | 00h | Yes |
| Invalid Release of Persistent Reservation | 5h | 26h | 04h | No |
| Incompatible Medium | 5h | 30h | 00h | No |
| Saving Parameters Not Supported | 5h | 39h | 00h | Yes |
| Medium Not Present, Drive Not Unloaded | 5h | 3Ah | 00h | No |
| Destination Element Full | 5h | 3Bh | 0Dh | No |
| Source Element Empty | 5h | 3Bh | 0Eh | No |
| Magazine Removed | 5h | 3Bh | 12h | No |
| Empty Tape Drive Slot | 5h | 3Bh | 1Ah | No |
| Upside-down Cartridge Move from CAP Not Allowed | 5h | 3Bh | 18h | No |

Unit Attention Sense Key (06h) Codes

The library generates a Unit Attention sense key for all initiators if the library needs to inform the host of an asynchronous event.

| Description | Sense Key | ASC | ASCQ |
|-------------------------------|-----------|-----|------|
| Not Ready-to-Ready Transition | 06h | 28h | 00h |
| CAP Element Accessed | 06h | 28h | 01h |
| Power On Occurred | 06h | 29h | 01h |
| LUN Reset | 06h | 29h | 03h |
| Target Reset | 06h | 29h | 03h |
| Mode Parameters Changed | 06h | 2Ah | 01h |
| Reservations Preempted | 06h | 2Ah | 03h |
| Reservations Released | 06h | 2Ah | 04h |



| Description | Sense Key | ASC | ASCQ |
|---------------------------------------|-----------|-----|------|
| Registrations Preempted | 06h | 2Ah | 05h |
| Asymmetric Access State Changed | 06h | 2Ah | 06h |
| Commands Cleared by Another Initiator | 06h | 2Fh | 00h |
| Data Transfer Device Removed | 06h | 3Bh | 1Ah |
| Data Transfer Device Inserted | 06h | 3Bh | 1Bh |
| LUNs Data Has Changed | 06h | 3Fh | 0Eh |

Not Ready to Ready Transition

The library transitioned to a Ready state from a Not Ready state. The library sends this unit attention to all initiators.

CAP Element Accessed

The operator opened and closed the CAP. The library sends this unit attention to all initiators. You can issue a Read Element Status command to obtain an updated inventory (see Read Element Status (B8h)).

Power On

Occurs after the library powers-on, after an IPL (initial program load) from the operator panel, or after a reset over the interface. The library sends this unit attention to all initiators.

LUN Reset

The library is clear of all I/O processes following the LUN reset. The library sends this unit attention to all initiators.

Target Reset

The library is clear of all I/O processes following the Target reset. The library sends this unit attention to all initiators.

Mode Parameters Changed

The operator added or removed elements from a partition. Send a Read Element Status (B8h) command to obtain an updated inventory. Send a Mode Sense command with Element Address page code to request the current count of each element type.

Persistent Reservations/Registrations Preempted or Released

A different initiator issued a Persistent Reservation Out command that cleared the registration for this initiator or cleared a reservation that affects this initiator.

Asymmetric Access State Changed

The redundant control paths (multi-port) hardware activation files was added or removed from the library. This unit attention alerts the host that the Report Target Ports Group Data has changed.

Commands Cleared by Another Initiator

A different initiator sent a Clear Task Set Task Management function, which cleared all commands for this initiator.

Data Transfer Device Removed

The operator physically removed a drive. If partitioned, the library only sends this unit attention to hosts associated with the affected partition.



Data Transfer Device Inserted

The operator physically inserted a drive. If partitioned, the library only sends this unit attention to the hosts associated with the affected partition.

LUNs Data Has Changed

The LUN configuration for the initiator has changed. The library sends this unit attention when the operator adds or removes a LUN connection from a partition for the initiator.

Aborted Command Sense Key (0Bh) Codes

The library generates an Aborted Command error code when a SCSI command is aborted.

| Description | Sense Key | ASC | ASCQ |
|------------------------------|-----------|-----|------|
| Mechanical Positioning Error | 0Bh | 15h | 01h |
| Initiator Detected Error | 0Bh | 48h | 00h |
| Command Phase Error | 0Bh | 4Ah | 00h |
| Data Phase Error | 0Bh | 4Bh | 00h |
| Command Overlap | 0Bh | 4Eh | 00h |

Request Volume Element Address (B5h)

Request Volume Element Address (B5h) returns the results of a previous Send Volume Tag command.

The returned data consists of an eight-byte Volume Element Address Header, followed by to four element pages (one page per element type). Each element page consists of an eight-byte Element Status Page Header, followed by the element type descriptor. Supported element type descriptors include:

- Medium Transport Element Descriptor
- Storage Element Descriptor
- Import/Export Element Descriptor
- Data Transfer Element Descriptor (DvcID = 0)
- Data Transfer Element Descriptor (DvcID = 1)

| | | Bit | | | | | | | | | | | |
|--------|---|----------------------|--|---------------|-------------|------|-------|--|--|--|--|--|--|
| Byte | 7 | 7 6 5 4 3 2 1 0 | | | | | | | | | | | |
| 0 | | Operation Code (B5h) | | | | | | | | | | | |
| 1 | | Ignored | | VolTag | | Rese | erved | | | | | | |
| 2 to 3 | | | | Starting Eler | nent Addres | s | | | | | | | |
| 4 to 5 | | | | Number o | f Elements | | | | | | | | |
| 6 | | | | Rese | erved | | | | | | | | |
| 7 to 9 | | | | Allocatio | n Length | | | | | | | | |
| 10 | | Reserved | | | | | | | | | | | |
| 11 | | | | Contro | ol Byte | | | | | | | | |



VolTag

0 = The library will not report Volume Tag information in the Element Descriptor data.

1 = The library will report Volume Tag information in the Element Descriptor data.

Starting Element Address

Specifies the minimum element address. The library reports elements with an element address greater than or equal to the Starting Element Address.

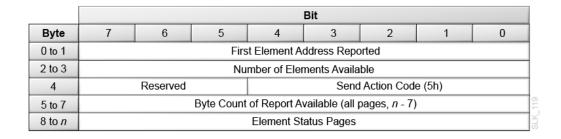
Number of Elements

The maximum number of element descriptors to transfer. This is not an element address range.

Allocation Length

The length in bytes of the space allocated by the initiator for the transfer of element descriptors. Only complete element descriptors are transferred. Data can be truncated based on the length specified in the allocation field.

Volume Element Address Header



First Element Address Reported

The lowest element address found for the specified Element Type Code that is greater than or equal to the Starting Element Address.

Number of Elements Available

The number of elements found for the specified Element Type Codes that is greater than or equal to the Starting Element Address. This number is always less than or equal the Number of Elements.

Send Action Code

5h = The action code from the previous Send Volume Tag command.

Byte Count of Report Available

The number of bytes of element status data available. This count does not include the Element Status Data header bytes. The count is not adjusted to match the allocation length you specified in the Read Element Status command.

Element Status Pages

These pages are in the same format as the Read Element Status (B8h) command pages. See Element Status Page Header and Element Descriptors.



Reserve (16h)

Reserve (16h) allows the initiator to reserve the entire library or partition.



For more information on command processing when the library has a Unit Reservation, see Reservation Handling.

| | | Bit | | | | | | | | | | | |
|--------|---|-----------------|--|-----------|------------|--------------|----|--|--|--|--|--|--|
| Byte | 7 | 7 6 5 4 3 2 1 0 | | | | | | | | | | | |
| 0 | | | | Operation | Code (16h) | | | | | | | | |
| 1 | | Ignored | | | F | Reserved (0h | n) | | | | | | |
| 2 to 4 | | Reserved (00h) | | | | | | | | | | | |
| 5 | | | | Control E | Byte (00h) | | | | | | | | |

Send Diagnostic (1Dh)

Send Diagnostic (1Dh) requests a self-diagnostic test. The library accepts this command for compatibility, but performs no action.

| | Bit | | | | | | | | | | | | |
|--------|-----|---|---|-----------|------------|---|---|---|--|--|--|--|--|
| Byte | 7 | 6 | 5 | 4 | 3 | 2 | 1 | 0 | | | | | |
| 0 | | Operation Code (1Dh) | | | | | | | | | | | |
| 1 | | Ignored PF (1) Reserved SelfTest (1) DevOfI (0) UnitOfI (| | | | | | | | | | | |
| 2 | | | | Res | erved | | | | | | | | |
| 3 to 4 | | Parameter List Length | | | | | | | | | | | |
| 5 | | | | Control E | 3yte (00h) | | | | | | | | |

PF

1 = Page format specified by SCSI-3.

SelfTest

1 = The library will run the default self test.

DevOfl (not supported)

Set this to 0.

UnitOfl (not supported)

Set this to 0.

Parameter List Length

0h = For the default self test.

8h = For extended diagnostics (not supported).



Send Volume Tag (B6h)

Send Volume Tag (B6h) requests a VOLSER label template. The library uses the template to search for cartridges.

You can send a subsequent Request Volume Element Address (B5h) command to transfer the results of this search.

| | | Bit | | | | | | | | | | | |
|--------|---|-----------------|--|---------------|-------------|------------|-----------|--|--|--|--|--|--|
| Byte | 7 | 7 6 5 4 3 2 1 0 | | | | | | | | | | | |
| 0 | | | | Operation | Code (B6h) | | | | | | | | |
| 1 | | Ignored | | Reserved | | Element | Type Code | | | | | | |
| 2 to 3 | | | | Starting Eler | nent Addres | s | | | | | | | |
| 4 | | | | Rese | erved | | | | | | | | |
| 5 | | Reserved | | | Send | Action Cod | e (5h) | | | | | | |
| 6 to 7 | | | | Rese | erved | | | | | | | | |
| 8 to 9 | | | | Parameter | List Length | | | | | | | | |
| 10 | | Reserved | | | | | | | | | | | |
| 11 | | | | Control E | Byte (00h) | | | | | | | | |

Element Type Code

0h = All Element Types

1h = Medium Transport Element (robot hand)

2h = Storage Element (cartridge cells)

3h = Import/Export Element (CAP cells)

4h = Data Transfer Element (drive)

Starting Element Address

Specifies the minimum element address. The library reports elements with an element address greater than or equal to the Starting Element Address.

Send Action Code

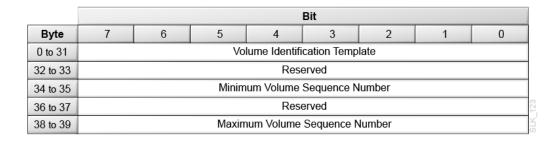
5h = The library supports the translate and search primary volume tag function.

Parameter List Length

00h = No data. The library does not consider this an error.

28h = A volume identification template

Send Volume Tag Parameter List





Volume Identification Template

This ASCII field specifies a volume identification search template. The first 00 hexadecimal terminates the volume identification search template. The remaining characters are set to 0. Allowed characters are A through Z, digits 0 through 9, and special characters that include the dollar sign (\$), the pound character (#), and the ASCII space character. The wild-card characters "*" and "?" (2Ah and 3Fh) also may be used.

Minimum Volume Sequence Number (not supported) Ignore this field.

Maximum Volume Sequence Number (not supported) Ignore this field.

Test Unit Ready (00h)

Test Unit Ready (00h) allows the initiator to determine if the library is powered on and ready to accept additional commands. This is not a request for a library self-test.

The Test Unit Ready command returns a Good (00h) status if the library is ready to accept additional commands or returns a Check Condition (02h) if the library is not ready or if there are pending Unit Attentions.

| | Bit | | | | | | | | | | | |
|--------|-----|----------------------|---|---|---|----------|---|---|--|--|--|--|
| Byte | 7 | 6 | 5 | 4 | 3 | 2 | 1 | 0 | | | | |
| 0 | | Operation Code (00h) | | | | | | | | | | |
| 1 | | Ignored | | | | Reserved | | | | | | |
| 2 to 4 | | Reserved | | | | | | | | | | |
| 5 | | Control Byte (00h) | | | | | | | | | | |

